Application of SAN DIEGO GAS & ELECTRIC	)	
COMPANY for authority to update its gas and electric	)	A-10-12-005
revenue requirement and base rates	)	
effective January 1, 2012 (U 902-M)	)	
Application of SOUTHERN CALIFORNIA GAS	)	
COMPANY for authority to update its gas revenue	)	A-10-12-006
requirement and base rates	)	
effective January 1, 2012 (U 904-G)	)	

Exhibit No.: (SCG-23-WP-R)

# REVISED WORKPAPERS TO PREPARED DIRECT TESTIMONY OF CHERYL A. SHEPHERD ON BEHALF OF SOUTHERN CALIFORNIA GAS COMPANY

# BEFORE THE PUBLIC UTILITIES COMMISSION OF THE STATE OF CALIFORNIA

JULY 2011



# 2012 General Rate Case - REVISED INDEX OF WORKPAPERS

# Exhibit SCG-23-WP-R - EXTERNAL AFFAIRS & LEGAL

DOCUMENT	PAGE
Overall Summary For Exhibit No. SCG-23-WP-R	1
Summary of Non-Shared Services Workpapers	2
Category: A. External Affairs	3
2GE001.000 - COMMUNICATIONS (MEDAI/EMPLOYEE)	4
Category: B. Legal	11
2GE004.000 - LEGAL	12
Summary of Shared Services Workpapers	18
Category: A. External Affairs	19
2200-2339.000 - COMMUNITY RELATIONS - LA	20
2200-2340.000 - CORPORATE EVENTS	55
Category: B. Legal	64
2200-2334.000 - LEGAL	65
Category: C. Billed-in from SDG&E	75
2200-8928.000 - BILLED-IN COST CENTER FOR LEGAL & EXTERNAL AFFAIRS	76
Appendix A: List of Non-Shared Cost Centers	84

# Overall Summary For Exhibit No. SCG-23-WP-R

# Area: EXTERNAL AFFAIRS & LEGAL

Witness: Shepherd, Cheryl A

	In 2009 \$ (000)					
	Adjusted-Recorded	ed Adjusted-Forecast				
Description	2009	2010	2011	2012		
Non-Shared Services	188	984	1,371	1,371		
Shared Services	0	3,480	4,896	5,411		
Total	188	4,464	6,267	6,782		

Area: EXTERNAL AFFAIRS & LEGAL Witness: Shepherd, Cheryl A

## Summary of Non-Shared Services Workpapers:

	ln 2009 \$ (000)						
	Adjusted- Recorded	Adj	Adjusted-Forecast				
Description	2009	2010	2011	2012			
A. External Affairs	188	465	703	703			
B. Legal	0	519	668	668			
Total	188	984	1,371	1,371			

Area:	EXTERNAL AFFAIRS & LEGAL
Witness:	Shepherd, Cheryl A
Category:	A. External Affairs
Workpaper:	2GE001.000

## Summary for Category: A. External Affairs

	ln 2009\$ (000)						
	Adjusted-Recorded	Adjusted-Forecast					
	2009	2010 2011 2012					
Labor	125	319	473	473			
Non-Labor	63	146	230	230			
NSE	0	0	0	0			
Total	188	465	703	703			
FTE	1.0	3.1	5.0	5.0			

## Workpapers belonging to this Category:

2GE001.000 Communicatio	ns (Medai/Employee)
-------------------------	---------------------

Labor	125	319	473	473
Non-Labor	63	146	230	230
NSE	0	0	0	0
Total	188	465	703	703
FTE	1.0	3.1	5.0	5.0

Beginning of Workpaper 2GE001.000 - Communications (Medai/Employee)

Area:	EXTERNAL AFFAIRS & LEGAL
Witness:	Shepherd, Cheryl A
Category:	A. External Affairs
Category-Sub	1. Communications (Media/Employee)
Workpaper:	2GE001.000 - Communications (Medai/Employee)

#### Activity Description:

Media and Employee Communications is responsible for all news media and employee communications on gas and electric outages and restoration times, safety, natural disaster response, fire preparedness, utility infrastructure projects, current energy market conditions, energy efficiency, winter and summer preparedness, customer assistance programs and employee communications. Media and Employee Communications provides proactive communications to audiences in preparation for changes in bills, weather impacts, new customer service channels and programs, and other appropriate topics. Further, media and employee communications has specific requirements with respect to load curtailments plans, local or regional disasters and other major incidents where public information is essential.

## Forecast Methodology:

#### Labor - Zero-Based

These costs are associated with functions/activities transferred from Corporate Center to the utilities.

#### Non-Labor - Zero-Based

These costs are associated with functions/activities transferred from Corporate Center to the utilities.

#### NSE - Zero-Based

Non standard escalation is not applicable to this work group.

#### Summary of Results:

				In 200	9\$ (000)			
		Adjus	ted-Record	ed		Adjı	usted-Fore	cast
Years	2005	2006	2007	2008	2009	2010	2011	2012
Labor	0	0	0	108	125	319	473	473
Non-Labor	0	0	0	9	63	146	230	230
NSE	0	0	0	0	0	0	0	0
Total	0	0	0	117	188	465	703	703
FTE	0.0	0.0	0.0	1.1	1.0	3.1	5.0	5.0

Area:	EXTERNAL AFFAIRS & LEGAL
Witness:	Shepherd, Cheryl A
Category:	A. External Affairs
Category-Sub:	1. Communications (Media/Employee)
Workpaper:	2GE001.000 - Communications (Medai/Employee)

## Forecast Summary:

In 2009 \$(000)										
t Method	Base Forecast			Foreca	Forecast Adjustments			Adjusted-Forecast		
	<u>2010</u>	<u>2011</u>	<u>2012</u>	<u>2010</u>	<u>2011</u>	<u>2012</u>	<u>2010</u>	<u>2011</u>	<u>2012</u>	
Zero-Based	0	0	0	319	473	473	319	473	473	
Zero-Based	0	0	0	146	230	230	146	230	230	
Zero-Based	0	0	0	0	0	0	0	0	0	
	0	0	0	465	703	703	465	703	703	
Zero-Based	0.0	0.0	0.0	3.1	5.0	5.0	3.1	5.0	5.0	
	Zero-Based Zero-Based Zero-Based	Zero-Based 0 Zero-Based 0 Zero-Based 0 Zero-Based 0 0	Zero-Based         2010         2011           Zero-Based         0         0           Zero-Based         0         0           Zero-Based         0         0           Zero-Based         0         0	2010         2011         2012           Zero-Based         0         0         0           Zero-Based         0         0         0           Zero-Based         0         0         0           Zero-Based         0         0         0           Zero-Based         0         0         0	Method         Base Forecast         Foreca           2010         2011         2012         2010           Zero-Based         0         0         0         319           Zero-Based         0         0         0         146           Zero-Based         0         0         0         465	Image: Method         Base Forecast         Forecast Adjustr           2010         2011         2012         2010         2011           Zero-Based         0         0         0         319         473           Zero-Based         0         0         0         146         230           Zero-Based         0         0         0         465         703	Method         Base Forecast         Forecast Adjustments           Zero-Based         0         2011         2012         2010         2011         2012           Zero-Based         0         0         0         319         473         473           Zero-Based         0         0         0         146         230         230           Zero-Based         0         0         0         0         0         0           Zero-Based         0         0         0         703         703	Image: Method         Base Forecast         Forecast Adjustments         Adjust           Zero-Based         0         2011         2012         2010         2011         2012         2010           Zero-Based         0         0         0         319         473         473         319           Zero-Based         0         0         0         146         230         230         146           Zero-Based         0         0         0         0         0         0         0           Zero-Based         0         0         0         465         703         703         465	Image: Method         Base Forecast         Forecast Adjustments         Adjusted-Forecast           2010         2011         2012         2010         2011         2012         2010         2011         2012         2010         2011         2012         2010         2011         2012         2010         2011         2012         2010         2011         2011         2012         2010         2011         2013         2013         211         2010         2011         2013         2013         2014         2013         2013         2014         2013         2013         2014         2013         2013         2014         2013         2014         2013         2014         2015         2014         2015         2014         2015         2014         2015         2014         2015         2014         2015         2015         2014         2015	

## Forecast Adjustment Details:

Year/Expl.	<u>Labor</u>	<u>NLbr</u>	<u>NSE</u>	<u>Total</u>	<u>FTE</u>	Adj_Type
2010	319	0	0	319	0.0	1-Sided Adj

Of this amount, \$200K is associated with functions/activities transferred from Corporate Center to the utilities (2010 reflects 9 months of data. 2011 and 2012 reflect 12 months of data), the remaing \$119K is the cost of a management position that will oversee the Communications (Media & Employee) function that transferred from Corporate Center to SCG.

2010	0	146	0	146	0.0	1-Sided Adj
------	---	-----	---	-----	-----	-------------

Of this amount, \$69K is associated with functions/activities transferred from Corporate Center to the utilities (2010 reflects 9 months of data, 2011 and 2012 reflect 12 months of data), the remaining \$77K of non-labor costs is associated with the management position that will oversee the Communications (Media & Employee) function.

2010	0	0	0	0	3.1 1-Sided Ad	j
------	---	---	---	---	----------------	---

FTE(s) associated with functions/activities transferred from Corporate Center to the utilities (2010 reflects 9 months of data, 2011 and 2012 reflect 12 months of data), in addition to a management position that will oversee the Communications (Media & Employee) function that transferred from Corporate Center to SCG.

2010 Total	319	146	0	465	3.1
2011	388	0	0	388	0.0 1-Sided Adj

Of this amount, \$263K is associated with functions/activities transferred from Corporate Center to the utilities, the remaing \$125K is the cost of a management position that will oversee the Communications (Media & Employee) function that transferred from Corporate Center to SCG.

Area: Witness: Category Category Workpap	/: /-Sub:	EXTERNAL AF Shepherd, Che A. External Affa 1. Communica 2GE001.000 - 0	ryl A airs tions (Medi	a/Employee)	/Employee)		
<u>Ye</u>	ear/Expl.	<u>Labor</u>	<u>NLbr</u>	<u>NSE</u>	<u>Total</u>	<u>FTE</u> A	<u>di Type</u>
20	011	0	180	0	180	0.0	1-Sided Adj
	Center to th	unt, \$103K is ass e utilities, the rer nt position that w	naining \$77	'K of non-lab	or costs is ass	ociated wit	th the
2	011	0	0	0	0	4.0	1-Sided Adj
	Center to th	unt, 3 FTE(s) are e utilities, in addi tions (Media & E	tion to a ma	anagement p	osition (1 FTE	) that will c	oversee the
2	011	85	0	0	85	0.0	1-Sided Adj
	•	E to address the on through this c	• •			creasing c	ustomer demand
2	011	0	0	0	0	1.0	1-Sided Adj
		E to address the on through this c				creasing c	ustomer demand
2	011	0	50	0	50	0.0	1-Sided Adj
	Incremental of new med	non-labor assoc ia.	aited with t	he new positi	on. that will m	anage the	rapid expansion
20	011 Total	473	230	0	703	5.0	
2	012	388	0	0	388	0.0	1-Sided Adj
	Center to th	unt, \$263K is ass e utilities, the rer Communication CG.	naing \$125	K is the cost	of a managen	nent positic	on that will
2	012	0	180	0	180	0.0	1-Sided Adj
	Center to th	unt, \$103K is ass e utilities, the rer nt position that w	naining \$77	K of non-lab	or costs is ass	ociated wit	th the
20	012	0	0	0	0	4.0	1-Sided Adj

Area: Witness: Category: Category-Sub Workpaper:	Shephe A. Exter D: 1. Com	EXTERNAL AFFAIRS & LEGAL Shepherd, Cheryl A A. External Affairs 1. Communications (Media/Employee) 2GE001.000 - Communications (Medai/Employee)							
Year/E	xpl. Labo	<u>n NLbr</u>	<u>NSE</u>	<u>Total</u>	<u>FTE</u>	<u>Adj Type</u>			
Ce Co	this amount, 3 FT enter to the utilities ommunications (Me CG.	in addition to a	managemei	nt position (1 F	TE) that wil	I oversee the			
2012	8	5 0	0	85	0.0	0 1-Sided Adj			
	lding 1 FTE to add information throug				d increasing	customer demand			
2012		0 0	0	0	1.0	0 1-Sided Adj			
	Adding 1 FTE to address the rapid expansion of new media and increasing customer demand for information through this communications channel.								
2012		0 50	0	50	0.0	0 1-Sided Adj			
	Incremental non-labor assocaited with the new position. that will manage the rapid expansion of new media.								
2012	Fotal 47	<sup>'3</sup> 230	0	703	5.	0			

Area:	EXTERNAL AFFAIRS & LEGAL
Witness:	Shepherd, Cheryl A
Category:	A. External Affairs
Category-Sub:	1. Communications (Media/Employee)
Workpaper:	2GE001.000 - Communications (Medai/Employee)

## Determination of Adjusted-Recorded:

	2005 (\$000)	2006 (\$000)	2007 (\$000)	2008 (\$000)	2009 (\$000)
Recorded (Nominal \$)*					
Labor	0	0	0	89	106
Non-Labor	0	0	0	9	63
NSE	0	0	0	0	0
Total	0	0	0	97	169
FTE	0.0	0.0	0.0	0.9	0.8
Adjustments (Nominal \$) **					
Labor	0	0	0	0	0
Non-Labor	0	0	0	0	0
NSE	0	0	0	0	0
Total	0	0	0	0	0
FTE	0.0	0.0	0.0	0.0	0.0
Recorded-Adjusted (Nominal S	\$)				
Labor	0	0	0	89	106
Non-Labor	0	0	0	9	63
NSE	0	0	0	0	0
Total	0	0	0	97	169
FTE	0.0	0.0	0.0	0.9	0.8
Vacation & Sick (Nominal \$)					
Labor	0	0	0	17	19
Non-Labor	0	0	0	0	0
NSE	0	0	0	0	0
Total	0	0	0	17	19
FTE	0.0	0.0	0.0	0.2	0.2
Escalation to 2009\$					
Labor	0	0	0	3	0
Non-Labor	0	0	0	0	0
NSE	0	0	0	0	0
Total	0	0	0	3	0
FTE	0.0	0.0	0.0	0.0	0.0
Recorded-Adjusted (Constant	2009\$)				
Labor	0	0	0	108	125
Non-Labor	0	0	0	9	63
NSE	0	0	0	0	0
Total	0	0	0	117	188
FTE	0.0	0.0	0.0	1.1	1.0

\* After company-wide exclusions of Non-GRC costs

\*\* Refer to "Detail of Adjustments to Recorded" page for line item adjustments

Area:	EXTERNAL AFFAIRS & LEGAL
Witness:	Shepherd, Cheryl A
Category:	A. External Affairs
Category-Sub:	1. Communications (Media/Employee)
Workpaper:	2GE001.000 - Communications (Medai/Employee)

## Summary of Adjustments to Recorded:

In Nominal \$ (000)								
Year	2005	2006	2007	2008	2009			
Labor	0	0	0	0	0			
Non-Labor	0	0	0	0	0			
NSE	0	0	0	0	0			
Total	0	0	0	0	0			
FTE	0.0	0.0	0.0	0.0	0.0			

## Detail of Adjustments to Recorded:

<u>Year/Expl.</u>	<u>Labor</u>	<u>NLbr</u>	<u>NSE</u>	<u>FTE</u>	<u>Adj Type</u>	From CCtr	RefID
2005 Total	0	0	0	0.0			
2006 Total	0	0	0	0.0			
2007 Total	0	0	0	0.0			
2008 Total	0	0	0	0.0			
2009 Total	0	0	0	0.0			

Area:EXTERNAL AFFAIRS & LEGALWitness:Shepherd, Cheryl ACategory:B. LegalWorkpaper:2GE004.000

## Summary for Category: B. Legal

	In 2009\$ (000)							
	Adjusted-Recorded		Adjusted-Forecast					
	2009	2010	2011	2012				
Labor	0	317	418	418				
Non-Labor	0	202	250	250				
NSE	0	0	0	0				
Total	0	519	668	668				
FTE	0.0	1.6	2.0	2.0				

# Workpapers belonging to this Category: 2GE004.000 LEGAL

GE004.000 LEGAL				
Labor	0	317	418	418
Non-Labor	0	202	250	250
NSE	0	0	0	0
Total	0	519	668	668
FTE	0.0	1.6	2.0	2.0

Beginning of Workpaper 2GE004.000 - LEGAL

Area:	EXTERNAL AFFAIRS & LEGAL
Witness:	Shepherd, Cheryl A
Category:	B. Legal
Category-Sub	1. General Counsel
Workpaper:	2GE004.000 - LEGAL

#### Activity Description:

The Law Department provides legal services to SCG through three primary resources: (1) in-house attorneys and staff, (2) outside counsel, and (3) attorneys that reside at the Corporate Center. The Law Department is headed by a General Counsel charged with representing the legal interests of SCG as a separate entity. The General Counsel is supported by two Assistant General Counsels and one Managing Attorney, who oversee the regulatory, litigation, and commercial/environmental practice areas.

#### Forecast Methodology:

#### Labor - Zero-Based

These costs are associated with functions/activities transferred from Corporate Center to the utilities.

#### Non-Labor - Zero-Based

These costs are associated with functions/activities transferred from Corporate Center to the utilities.

### NSE - Zero-Based

Non standard escalation is not applicable to this work group.

#### Summary of Results:

	In 2009\$ (000)									
		Adjusted-Forecast								
Years	2005	2006	2007	2008	2009	2010	2011	2012		
Labor	0	0	0	0	0	317	418	418		
Non-Labor	0	0	0	0	0	202	250	250		
NSE	0	0	0	0	0	0	0	0		
Total	0	0	0	0	0	519	668	668		
FTE	0.0	0.0	0.0	0.0	0.0	1.6	2.0	2.0		

Area:	EXTERNAL AFFAIRS & LEGAL
Witness:	Shepherd, Cheryl A
Category:	B. Legal
Category-Sub:	1. General Counsel
Workpaper:	2GE004.000 - LEGAL

## Forecast Summary:

utilities.

		i			In 2009 \$			r		
Forecas	st Method	Base Forecast			Forecast Adjustments			Adjusted-Forecast		
		<u>2010</u>	<u>2011</u>	<u>2012</u>	<u>2010</u>	<u>2011</u>	<u>2012</u>	<u>2010</u>	<u>2011</u>	<u>2012</u>
_abor	Zero-Based	0	0	0	317	418	418	317	418	418
Non-Labor	Zero-Based	0	0	0	202	250	250	202	250	250
NSE	Zero-Based	0	0	0	0	0	0	0	0	(
Fotal		0	0	0	519	668	668	519	668	668
TE	Zero-Based	0.0	0.0	0.0	1.6	2.0	2.0	1.6	2.0	2.0
orecast Adju	ustment Details:									
<u>Year/Ex</u>	<u>(pl. Labor</u>	<u> </u>	<u>Lbr</u>	<u>NSE</u>	<u>Total</u>	<u>FTE</u>	<u>Adj_Ty</u>	pe		
2010	317	,	0	0	317	0.0	1-Sided	l Adj		
2010 The	0 ese are costs assoc		02	0	202	0.0	1-Sided	-		
utili	ities. **2010 reflect	s 9 months	of data, 2	011 and 2	012 reflect 1	2 months o	of data**.			
utili 2010 FTE		s 9 months ) n functions/a	of data, 2 0 activities tr	011 and 2 0 ransferred	012 reflect 1 0 from Corpor	2 months o 1.6 rate Center	of data**. 1-Sided	l Adj		
utili 2010 FTE	ities. **2010 reflect C E(s) associated with 010 reflects 9 mont	s 9 months ) n functions/a hs of data, 2	of data, 2 0 activities tr	011 and 2 0 ransferred	012 reflect 1 0 from Corpor	2 months o 1.6 rate Center	of data**. 1-Sided	l Adj		
utili 2010 FTE **20 <b>2010 T</b> 2011	ities. **2010 reflect C E(s) associated with 010 reflects 9 mont <b>otal 317</b> C	s 9 months ) n functions/a hs of data, 2 7 2	of data, 2 0 activities tr 2011 and 2 02 0	011 and 2 0 ransferred 2012 refle <b>0</b> 0	012 reflect 1 0 from Corpor oct 12 months 519 0	2 months of 1.6 rate Center of data**. <b>1.6</b> 2.0	of data**. 1-Sided to the uti 1-Sided	l Adj lities. I Adj		
utili 2010 FTE **20 <b>2010 T</b> 2011	ities. **2010 reflect C E(s) associated with 010 reflects 9 mont otal 317	s 9 months ) n functions/a hs of data, 2 7 2	of data, 2 0 activities tr 2011 and 2 02 0	011 and 2 0 ransferred 2012 refle <b>0</b> 0	012 reflect 1 0 from Corpor oct 12 months 519 0	2 months of 1.6 rate Center of data**. <b>1.6</b> 2.0	of data**. 1-Sided to the uti 1-Sided	l Adj lities. I Adj		
utili 2010 FTE **20 <b>2010 T</b> 2011	ities. **2010 reflect C E(s) associated with 010 reflects 9 mont <b>otal 317</b> C	s 9 months ) h functions/a hs of data, 2 2 ) h functions/a	of data, 2 0 activities tr 2011 and 2 02 0	011 and 2 0 ransferred 2012 refle <b>0</b> 0	012 reflect 1 0 from Corpor oct 12 months 519 0	2 months of 1.6 rate Center of data**. <b>1.6</b> 2.0	of data**. 1-Sided to the uti 1-Sided	l Adj lities. l Adj lities.		
utili 2010 FTF **24 <b>2010 T</b> 2011 FTF 2011 The	ities. **2010 reflect C E(s) associated with 010 reflects 9 mont <b>otal 317</b> C E(s) associated with	s 9 months n functions/a hs of data, 2 <b>2</b> n functions/a	of data, 2 0 activities tr 2011 and 2 0 0 activities tr 0	011 and 2 0 ransferred 2012 refle 0 0 ransferred 0	012 reflect 1 0 from Corpor oct 12 months <b>519</b> 0 from Corpor 418	2 months of 1.6 rate Center of data**. <b>1.6</b> 2.0 rate Center 0.0	of data**. 1-Sided to the uti 1-Sided to the uti 1-Sided	I Adj lities. I Adj lities. I Adj		

 ess:	EXTERNAL AI Shepherd, Chu B. Legal 1. General Co 2GE004.000 -	eryl A unsel	EGAL			
Year/Expl.	Labor	<u>NLbr</u>	NSE	<u>Total</u>	<u>FTE</u> <u>A</u>	dj Type
2011	0	50	0	50	0.0	1-Sided Adj
These are utilities.	costs associated	with function	ns/activities	transferred fro	m Corporat	e Center to the
2011 Total	418	250	0	668	2.0	
2012 FTE(s) ass	0 sociated with func	0 ctions/activiti	0 es transferre	0 ed from Corpor	2.0 ate Center	1-Sided Adj to the utilities.
2012	0	200	0	200	0.0	1-Sided Adj
These are utilities.	costs associated	with function	ns/activities	transferred fro	m Corporat	e Center to the
2012	418	0	0	418	0.0	1-Sided Adj
These are utilities.	costs associated	with function	ns/activities	transferred fro	m Corporat	e Center to the
2012	0	50	0	50	0.0	1-Sided Adj
These are utilities.	costs associated	with function	ns/activities	transferred fro	m Corporat	e Center to the
2012 Total	418	250	0	668	2.0	

Area:	EXTERNAL AFFAIRS & LEGAL
Witness:	Shepherd, Cheryl A
Category:	B. Legal
Category-Sub:	1. General Counsel
Workpaper:	2GE004.000 - LEGAL

#### Determination of Adjusted-Recorded:

etermination of Aujusteu-Re	2005 (\$000)	2006 (\$000)	2007 (\$000)	2008 (\$000)	2009 (\$000)
Recorded (Nominal \$)*					
Labor	0	0	0	0	0
Non-Labor	0	0	0	0	0
NSE	0	0	0	0	0
Total	0	0	0	0	0
FTE	0.0	0.0	0.0	0.0	0.0
Adjustments (Nominal \$) **					
Labor	0	0	0	0	0
Non-Labor	0	0	0	0	0
NSE	0	0	0	0	0
Total	0	0	0	0	0
FTE	0.0	0.0	0.0	0.0	0.0
Recorded-Adjusted (Nomina	al \$)				
Labor	0	0	0	0	0
Non-Labor	0	0	0	0	0
NSE	0	0	0	0	0
Total	0	0	0	0	0
FTE	0.0	0.0	0.0	0.0	0.0
Vacation & Sick (Nominal \$)					
Labor	0	0	0	0	0
Non-Labor	0	0	0	0	0
NSE	0	0	0	0	0
Total	0	0	0	0	0
FTE	0.0	0.0	0.0	0.0	0.0
Escalation to 2009\$					
Labor	0	0	0	0	0
Non-Labor	0	0	0	0	0
NSE	0	0	0	0	0
Total	0	0	0	0	0
FTE	0.0	0.0	0.0	0.0	0.0
Recorded-Adjusted (Constant	nt 2009\$)				
Labor	0	0	0	0	0
Non-Labor	0	0	0	0	0
NSE	0	0	0	0	0
Total	0	0	0	0	0
FTE	0.0	0.0	0.0	0.0	0.0

\* After company-wide exclusions of Non-GRC costs

\*\* Refer to "Detail of Adjustments to Recorded" page for line item adjustments

Area:	EXTERNAL AFFAIRS & LEGAL
Witness:	Shepherd, Cheryl A
Category:	B. Legal
Category-Sub:	1. General Counsel
Workpaper:	2GE004.000 - LEGAL

## Summary of Adjustments to Recorded:

In Nominal \$ (000)								
Year	2005	2006	2007	2008	2009			
Labor	0	0	0	0	0			
Non-Labor	0	0	0	0	0			
NSE	0	0	0	0	0			
Total	0	0	0	0	0			
FTE	0.0	0.0	0.0	0.0	0.0			

## Detail of Adjustments to Recorded:

<u>Year/Expl.</u>	<u>Labor</u>	<u>NLbr</u>	<u>NSE</u>	<u>FTE</u>	<u>Adj Type</u>	From CCtr	<u>RefID</u>
2005 Total	0	0	0	0.0			
2006 Total	0	0	0	0.0			
2007 Total	0	0	0	0.0			
2008 Total	0	0	0	0.0			
2009 Total	0	0	0	0.0			

Area: EXTERNAL AFFAIRS & LEGAL Witness: Shepherd, Cheryl A

## Summary of Shared Services Workpapers:

	In 2009 \$ (000) "Book Expense"					
	Adjusted- Recorded	Adj				
Description	2009	2010	2011	2012		
A. External Affairs	0	426	550	550		
B. Legal	0	2,601	4,066	4,706		
C. Billed-in from SDG&E	0	453	280	155		
Total	0	3,480	4,896	5,411		

Area:	EXTERNAL AFFAIRS & LEGAL
Witness:	Shepherd, Cheryl A
Category:	A. External Affairs
Cost Center:	VARIOUS

## Summary for Category: A. External Affairs

	In 2009\$ (000) "Book Expense"								
	Adjusted-Recorded Adjusted-Forecast								
	2009	2010	2011	2012					
Labor	0	362	466	466					
Non-Labor	0	64	84	84					
NSE	0	0	0	0					
Total	0	426	550	550					
FTE	0.0	5.3	7.0	7.0					

## Cost Centers belonging to this Category:

2200-2339.000 Communi	ty Relations - LA			
Labor	0	339	445	445
Non-Labor	0	59	79	79
NSE	0	0	0	0
Total	0	398	524	524
FTE	0.0	4.5	6.0	6.0
2200-2340.000 Corporate	Events			
Labor	0	23	21	21
Non-Labor	0	5	5	5
NSE	0	0	0	0
Total	0	28	26	26
FTE	0.0	0.8	1.0	1.0

Beginning of Workpaper 2200-2339.000 - Community Relations - LA

Area:	EXTERNAL AFFAIRS & LEGAL
Witness:	Shepherd, Cheryl A
Category:	A. External Affairs
Category-Sub	1. Community Relations LA
Cost Center:	2200-2339.000 - Community Relations - LA

## Activity Description:

Community Relations is the liaison between the Company and the local communities and is responsible for managing company policies, increase employee engagement and volunteerism in the community, utility charitable contributions, memberships in business and non-profit organizations and support for diverse, low-income and hard to reach communities. The charitable activity requires the coordination, accounting and tracking of all grants in a centralized grant tracking system to ensure compliance with state and federal laws and tax requirements. Community Relations also manages the Community Advisory Council which is made up of a diverse group of community leaders and stakeholders that meet regularly with SDG&E's leadership to provide input and feedback on energy issues in the community.

## Forecast Methodology:

#### Labor - Zero-Based

These costs are associated with functions/activities transferred from Corporate Center to the utilities.

### Non-Labor - Zero-Based

These costs are associated with functions/activities transferred from Corporate Center to the utilities.

#### NSE - Zero-Based

Non standard escalation is not applicable to this cost center.

Area:	EXTERNAL AFFAIRS & LEGAL
Witness:	Shepherd, Cheryl A
Category:	A. External Affairs
Category-Sub	1. Community Relations LA
Cost Center:	2200-2339.000 - Community Relations - LA

## Summary of Results:

				In 200	9\$ (000)				
	Adjusted-Recorded Adjusted-Forecast							cast	
Years	2005	2006	2007	2008	2009	2010	2011	2012	
	Total Incurred (100% Level)								
Labor	0	0	0	0	0	342	450	450	
Non-Labor	0	0	0	0	0	60	80	80	
NSE	0	0	0	0	0	0	0	0	
Total	0	0	0	0	0	402	530	530	
FTE	0.0	0.0	0.0	0.0	0.0	4.5	6.0	6.0	
					ations Out				
Labor	0	0	0	0	0	3	5	5	
Non-Labor	0	0	0	0	0	1	1	1	
NSE	0	0	0	0	0	0	0	0	
Total	0	0	0	0	0	4	6	6	
FTE	0.0	0.0	0.0	0.0	0.0	0.0	0.0	0.0	
					etained				
Labor	0	0	0	0	0	339	445	445	
Non-Labor	0	0	0	0	0	59	79	79	
NSE	0	0	0	0	0	0	0	0	
Total	0	0	0	0	0	398	524	524	
FTE	0.0	0.0	0.0	0.0	0.0	4.5	6.0	6.0	
					ations In				
Labor	0	0	0	0	0	0	0	0	
Non-Labor	0	0	0	0	0	0	0	0	
NSE	0	0	0	0	0	0	0	0	
Total	0	0	0	0	0	0	0	0	
FTE	0.0	0.0	0.0	0.0	0.0	0.0	0.0	0.0	
	-				Expense				
Labor	0	0	0	0	0	339	445	445	
Non-Labor	0	0	0	0	0	59	79	79	
NSE	0	0	0	0	0	0	0	0	
Total	0	0	0	0	0	398	524	524	
FTE	0.0	0.0	0.0	0.0	0.0	4.5	6.0	6.0	

Area: **EXTERNAL AFFAIRS & LEGAL** Witness: Shepherd, Cheryl A Category: A. External Affairs Category-Sub: 1. Community Relations LA Cost Center: 2200-2339.000 - Community Relations - LA

## Calculation of Book Expense:

	2009 Adjusted-Recorded				2010 Adjusted-Forecast					
	Labor	Non-Labor	NSE	Total	FTE	Labor	Non-Labor	NSE	Total	FTE
Directly Retained	0	0	0	0	0.00	0	0	0	0	0.00
Directly Allocated	0	0	0	0	0.00	0	0	0	0	0.00
Subj. To % Alloc.	0	0	0	0	0.00	342	60	0	402	4.50
% Allocation										
Retained	100.00%	100.00%				99.00%	99.00%			
SEU	0.00%	0.00%				0.00%	0.00%			
CORP	0.00%	0.00%				1.00%	1.00%			
Unreg	0.00%	0.00%				0.00%	0.00%			
\$ Allocation										
Retained	0	0	0	0		339	59	0	398	
SEU	0	0	0	0		0	0	0	0	
CORP	0	0	0	0		3	1	0	4	
Unreg	0	0	0	0		0	0	0	0	
Total Incurred	0	0	0	0	0.00	342	60	0	402	4.50
Total Alloc. Out	0	0	0	0		3	1	0	4	
Total Retained	0	0	0	0		339	59	0	398	
Allocations In	0	0	0	0		0	0	0	0	
Book Expense	0	0	0	0		339	59	0	398	

	2011 Adjusted-Forecast					2012 Adjusted-Forecast				
	Labor	Non-Labor	NSE	Total	FTE	Labor	Non-Labor	NSE	Total	FTE
Directly Retained	0	0	0	0	0.00	0	0	0	0	0.00
Directly Allocated	0	0	0	0	0.00	0	0	0	0	0.00
Subj. To % Alloc.	450	80	0	530	6.00	450	80	0	530	6.00
% Allocation										
Retained	99.00%	99.00%				99.00%	99.00%			
SEU	0.00%	0.00%				0.00%	0.00%			
CORP	1.00%	1.00%				1.00%	1.00%			
Unreg	0.00%	0.00%				0.00%	0.00%			
\$ Allocation										
Retained	445	79	0	524		445	79	0	524	
SEU	0	0	0	0		0	0	0	0	
CORP	5	1	0	6		5	1	0	6	
Unreg	0	0	0	0		0	0	0	0	
Total Incurred	450	80	0	530	6.00	450	80	0	530	6.00
Total Alloc. Out	5	1	0	6		5	1	0	6	
Total Retained	445	79	0	524		445	79	0	524	
Allocations In	0	0	0	0		0	0	0	0	
Book Expense	445	79	0	524		445	79	0	524	

Area:EXTERNAL AFFAIRS & LEGALWitness:Shepherd, Cheryl ACategory:A. External AffairsCategory-Sub:1. Community Relations LACost Center:2200-2339.000 - Community Relations - LA

## Cost Center Allocation Percentage Drivers/Methodology:

## **Cost Center Allocation Percentage for 2009**

Not Applicable

## **Cost Center Allocation Percentage for 2010**

Management estimate was provided. As this is a new function at the utilities a study of the specific activities will be completed by the end of Q3 to validate the allocation percentage estimates.

## **Cost Center Allocation Percentage for 2011**

Cost allocations will be re-evaluated and adjusted if needed based on actual services provided.

## **Cost Center Allocation Percentage for 2012**

Cost allocations will be re-evaluated and adjusted if needed based on actual services provided.

Area:	EXTERNAL AFFAIRS & LEGAL
Witness:	Shepherd, Cheryl A
Category:	A. External Affairs
Category-Sub:	1. Community Relations LA
Cost Center:	2200-2339.000 - Community Relations - LA

## Forecast Summary:

	In 2009 \$(000) "Incurred Costs"									
Forecas	t Method	Bas	e Forecas	st	Foreca	ist Adjustn	nents	Adjust	ed-Foreca	st
		<u>2010</u>	<u>2011</u>	<u>2012</u>	<u>2010</u>	<u>2011</u>	<u>2012</u>	<u>2010</u>	<u>2011</u>	<u>2012</u>
Labor	Zero-Based	0	0	0	342	450	450	342	450	450
Non-Labor	Zero-Based	0	0	0	60	80	80	60	80	80
NSE	Zero-Based	0	0	0	0	0	0	0	0	0
Total	-	0	0	0	402	530	530	402	530	530
FTE	Zero-Based	0.0	0.0	0.0	4.5	6.0	6.0	4.5	6.0	6.0
orecast Adju	stment Details:									
Year/Ex	<u>pl. Labor</u>	<u>N</u>	<u>Lbr</u>	NSE	<u>Total</u>	<u>FTE</u>	<u>Adj_Ty</u>	<u>be</u>		
2010	342		0	0	342	0.0	1-Sided	Adj		
	These are costs associated with functions/activities transferred from Corporate Center to the utilities. **2010 reflects 9 months of data, 2011 and 2012 reflect 12 months of data**.									
2010	0	e	60	0	60	0.0	1-Sided	Adj		

These are costs associated with functions/activities transferred from Corporate Center to the utilities. \*\*2010 reflects 9 months of data, 2011 and 2012 reflect 12 months of data\*\*.

2010	0	0	0	0	4.5	1-Sided Adj
------	---	---	---	---	-----	-------------

FTE(s) associated with functions/activities transferred from Corporate Center to the utilities. \*\*2010 reflects 9 months of data, 2011 and 2012 reflect 12 months of data\*\*.

2010 Total	342	60	0	402	4.5		
2011	450	0	0	450	0.0	1-Sided Adj	
These are cos utilities	sts associated	with functions	/activities tra	ansferred from	n Corporat	e Center to the	
2011	0	80	0	80	0.0	1-Sided Adj	
These are cos utilities.	sts associated	with functions	/activities tra	ansferred from	ı Corporat	e Center to the	
2011	0	0	0	0	6.0	1-Sided Adj	

FTE(s) associated with functions/activities transferred from Corporate Center to the utilities.

Area:	EXTERNAL AFFAIRS & LEGAL
Witness:	Shepherd, Cheryl A
Category:	A. External Affairs
Category-Sub:	1. Community Relations LA
Cost Center:	2200-2339.000 - Community Relations - LA

<u>Year/Expl.</u>	<u>Labor</u>	<u>NLbr</u>	<u>NSE</u>	<u>Total</u>	<u>FTE</u> <u>Adj Type</u>				
2011 Total	450	80	0	530	6.0				
2012	450	0	0	450	0.0 1-Sided Adj				
These are outilities.	These are costs associated with functions/activities transferred from Corporate Center to the utilities.								
2012	0	80	0	80	0.0 1-Sided Adj				
hese are co utilities.	hese are costs associated with functions/activities transferred from Corporate Center to the utilities.								
2012	0	0	0	0	6.0 1-Sided Adj				
FTE(s) ass	ociated with func	tions/activitie	s transferre	d from Corpor	ate Center to the utilities.				
2012 Total	450	80	0	530	6.0				

Area:	EXTERNAL AFFAIRS & LEGAL
Witness:	Shepherd, Cheryl A
Category:	A. External Affairs
Category-Sub:	1. Community Relations LA
Cost Center:	2200-2339.000 - Community Relations - LA

## Determination of Adjusted-Recorded (Incurred Costs):

etermination of Adjusted	2005 (\$000)	2006 (\$000)	2007 (\$000)	2008 (\$000)	2009 (\$000)
Recorded (Nominal \$)*					
Labor	0	0	0	0	0
Non-Labor	0	0	0	0	0
NSE	0	0	0	0	0
Total	0	0	0	0	0
FTE	0.0	0.0	0.0	0.0	0.0
Adjustments (Nominal \$)	**				
Labor	0	0	0	0	0
Non-Labor	0	0	0	0	0
NSE	0	0	0	0	0
Total	0	0	0	0	0
FTE	0.0	0.0	0.0	0.0	0.0
Recorded-Adjusted (Nom	inal \$)				
Labor	0	0	0	0	0
Non-Labor	0	0	0	0	0
NSE	0	0	0	0	0
Total	0	0	0	0	0
FTE	0.0	0.0	0.0	0.0	0.0
Vacation & Sick (Nominal	\$)				
Labor	0	0	0	0	0
Non-Labor	0	0	0	0	0
NSE	0	0	0	0	0
Total	0	0	0	0	0
FTE	0.0	0.0	0.0	0.0	0.0
Escalation to 2009\$					
Labor	0	0	0	0	0
Non-Labor	0	0	0	0	0
NSE	0	0	0	0	0
Total	0	0	0	0	0
FTE	0.0	0.0	0.0	0.0	0.0
Recorded-Adjusted (Cons	stant 2009\$)				
Labor	0	0	0	0	0
Non-Labor	0	0	0	0	0
NSE	0	0	0	0	0
Total	0	0	0	0	0
FTE	0.0	0.0	0.0	0.0	0.0

\* After company-wide exclusions of Non-GRC costs

\*\* Refer to "Detail of Adjustments to Recorded" page for line item adjustments

Area:	EXTERNAL AFFAIRS & LEGAL
Witness:	Shepherd, Cheryl A
Category:	A. External Affairs
Category-Sub:	1. Community Relations LA
Cost Center:	2200-2339.000 - Community Relations - LA

## Summary of Adjustments to Recorded:

		;"			
/ear	2005	2006	2007	2008	2009
Labor	0	0	0	0	0
Non-Labor	0	0	0	0	0
NSE	0	0	0	0	0
Total	0	0	0	0	0
FTE	0.0	0.0	0.0	0.0	0.0

## Detail of Adjustments to Recorded:

<u>Year/Expl.</u>	<u>Labor</u>	<u>NLbr</u>	<u>NSE</u>	<u>FTE</u>	<u>Adj Type</u>	From CCtr	RefID
2005 Total	0	0	0	0.0			
2006 Total	0	0	0	0.0			
2007 Total	0	0	0	0.0			
2008 Total	0	0	0	0.0			
2009 Total	0	0	0	0.0			

Supplemental Workpapers for Workpaper 2200-2339.000

## ORGANIZATIONS

- American Indian Chamber LA
- Asian Business Association LA
- Asian Pacific Islander Small Business Program
- Black Business Association (BBA)
- California Black Chamber of Commerce (CBCC)
- California Alliance DVBE
- California Small Business Association
- Chinese American Construction Professionals (CACP)
- Elite SDVOB Network-Los Angeles
- Greater Los Angeles African American Chamber of Commerce (GLAAACC)
- Latin Business Association (LBA)
- Latin Business Chamber of Greater Los Angeles
- Mabuhay Alliance
- National Association of Women Business Owners LA
- National Council of Asian American Business Association (NCAABA)
- National Latina Business Women Association
- National Minority Supplier Development Council (NMSDC)
- National Utility Diversity Council (NUDC)
- Southern California Minority Business Development Council (SCMBDC)
- United States Hispanic Chamber of Commerce
- Women Business Center of California (WBCC)
- Women Business Enterprise Council West (WBEC-West)

## 2009 EVENTS

- California Alliance DVBE California Disabled Veteran Business Enterprises Conference – Keeping the Promise
- American Indian Chamber of Commerce Awards
- American Indian Chamber of Commerce Heritage Lunch
- Asian Business Association LA Awards
- Asian Pacific Islander 10th Annual Small Business Expo
- Black Business Association Annual Awards
- Black Business Contractors Conference
- California Black Chamber of Commerce Annual Conference
- California Hispanic Chamber of Commerce Annual Convention & Business Expo
- California Tri-Caucus Hearing Sacramento
- CDUC Green Energy Summit Long Beach
- Chief Financial Officer/California Public Utilities Commission Outreach Events
- Chinese American Construction Professionals Installation Dinner
- Council for Supplier Diversity Annual Awards Conference
- CPUC En Banc Hearing
- CPUC Equity Finance Symposium Los Angeles

- CPUC Financial Services Symposium Fleet Services (Berkeley)
- CPUC Small Business Expo and American Indian Chamber of Commerce Business Expo – Rancho Mirage
- CPUC Small Business Expo and Black Business Association Utilities
   Procurement Exchange Summit
- CPUC Small Business Expo and Fresno Economics Business Expo Fresno
- CPUC Small Business Expo and US Hispanic Chamber of Commerce Annual Convention and Business Expo - Denver
- CPUC/ATT Small Business Expo and Networking Fair Chico
- CPUC/Joint Utilities California Disabled Veteran Business Enterprises Conference – Las Vegas
- CPUC/Sempra Small Business Expo and Networking Fair San Bernardino
- SEu Diverse Business Enterprises Annual Championing Diversity Awards
   Event
- Elite DVBE Annual Pre-Veterans Day Event
- Elite Disabled Veteran Business Enterprises (DVBE) Conference
- Greater Los Angeles African American Chamber of Commerce (GLAAACC) Annual Awards
- Greenlining Institute 16th Annual Economic Summit
- Latin Business Association Annual Awards
- Mabuhay Alliance Economic Summit
- CPUC "New Connections" Minority Women Awards Barona
- National Association of Regulatory Utility Commissioners (NARUC) Utility Marketplace Access Partnership (UMAP)/ National Utilities Diversity Council (NUDC) Conferences

Members of our team work closely with local DBE organizations to foster good communication and strong relationships. Developing these relationships has resulted in obtaining seats on the boards of many community business organizations, giving SoCalGas invaluable visibility within the DBE community. The DBE team offers presentations on competitive business strategies and innovative ways to market to Fortune 500 companies. We also provide extensive training on the contracting and subcontracting process.

Our ongoing outreach efforts include developing suppliers currently in our database, as well as those in the CPUC Supplier Clearinghouse. We continually encourage them to compete for contracts that supply us with necessary products and services. The DBE team works directly with suppliers to familiarize them with our culture, procurement process, business opportunities, certification procedures and other contract-related activities.

## 9.1.2 WMDVBE ANNUAL RESULTS BY ETHNICITY

Refer to Addendum A

- <u>Home</u> ·
- <u>About</u>
- Connect Info
- <u>Gallery</u>

Nuances of Marketing

Edward Cates - Marketing, Advertising and PR

- Business
- <u>Diversity</u>
- Featured
- <u>Technology</u>
- <u>About</u>
- Uncategorized
- Published Articles

Aug 19

# **Black Economic Council – 2009 Supplier Diversity Conference**



The Black Economic Council -Connecting Businesses with Opportunities

On Thursday, August 27th the <u>Black Economic Council</u> will hold their first annual Supplier Diversity Conference at the Oakland Marriott City Center. The Black Economic Council (BEC) is a community advocacy organization based in Oakland, CA with the purpose of increasing financial literacy and procurement opportunities for Black owned and Minority businesses in corporate and public sector contracts.

Nuance Marketing provides strategic marketing and communications support to the BEC to support their outreach and programming impacting their cause. The conference is connecting the Oakland Minority Business community with some of the largest corporations in the country. Sponsors and corporate participants at the conference include; Wells Fargo, Bank of America, Charles Schwab, AT&T, CalPERS, Public Utilities Commission of California, Sempra Energy, Union Bank of California, FDIC,

SCG/EXTERNAL AFFAIRS & LEGAL/Exh No:SCG-23-WP-R/Witness: C. Shepherd - 2200-2339.000\_Supp1.pdf

Pages 32 of 84 http://www.edwardcates.com/bec-supplier-diversity-conference

#### Southern California Gas Company Black Economic Council - Supplier Diversity Conference | Nuances of Marketing Test Year 2012 GRC - REVISED

Page 2 of 5

Shared Services Workpapers

Chapman College, US Bank, Comerica, Citi, Verizon, Pacific Gas & Electric.

This one day conference combines a morning of panel discussions with some of the nations leading corporations committed to increasing business with diverse suppliers with an afternoon of round table matchmaking for suppliers.

For more information about the conference you can visit the <u>BEC Website</u>. You can also follow The <u>BEC on Twitter at www.twitter.com/The\_BEC</u>.



BEC Supplier Diversity Conference 08-27-09, Oakland, CA

# Share and Enjoy:

Tags: <u>Black Businesses</u>, <u>Black Economic Council</u>, <u>Business</u>, <u>California</u>, <u>Conference</u>, <u>Financial Literacy</u>, <u>Nuance Marketing</u>, <u>Oakland</u>, <u>procurement</u>, <u>supplier diversity</u>

Posted by ecates Business, Diversity Subscribe to RSS feed

# Leave a Reply

Name

Email (will not be published)

Website

Connect with your Facebook Account



You can use these tags: <a href="" title=""> <abbr title=""> <acronym title=""></acronym title=""</acronym title=""></acronym title=""</acronym title=""></acronym title=""</acronym title=""></acronym title=""</acronym title=""></acronym title=""</acronym title=""></acronym title=""></acronym title=""</acronym title=""></acronym title=""</acronym title=""></acronym title=""</acronym title=""></acronym title=""</acronym title=""</acronym title=""></acronym title=""</acronym title=""</acronym title=""></acronym title="

SCG/EXTERNAL AFFAIRS & LEGAL/Exh No:SCG-23-WP-R/Witness: C. Shepherd - 2200-2339.000\_Supp1.pdf

Pages 33 of 84 http://www.edwardcates.com/bec-supplier-diversity-conference

7/26/2010

# Sempra News: The Sempra Energy Utilities to the community: "We CARE California" Test Year 2012 GRC - REVISED

Shared Services Workpapers

			3	laleu Sei	vices vv	urkpape	615
Se	mpra	Vet					Search SempraNet
	<u>Home</u>	<u>News</u> / <u>Events</u>	<u>Community</u>	<u>Org/Dir.</u>	Policies	<u>Forms</u>	HR/My Info Discounts/Ads IT Help
<u> </u>							
							SempraNews
							1
				<u>Print a</u>	article   <u>Se</u>	<u>nd article</u>	<u>a</u>   <u>Save article</u> [to Favorites]   <u>Subscribe</u> ( <u>RSS</u> )
						Re	ad other Sempra News articles
							listen to article (download mp3)
We	dnesday	, April 15, 2009					

# The Sempra Energy utilities to the community: "We CARE California"

Category: Supports our communities, Good customer service

During tough economic times, saving every penny counts. The California Public Utilities Commission (CPUC)--in partnership with Southern California Gas Company (SoCalGas), San Diego Gas & Electric (SDG&E), Southern California Edison (SCE) and Pacific Gas and Electric Company (PG&E)--wants you to know that 'We CARE' and are here to support those in need.

## We CARE resource fairs

"We CARE California is a weeklong series of resource fairs coordinated by all four California investor-owned utilities in partnership with the CPUC," says Hal Snyder, vice president of Customer Solutions for the Sempra Energy utilities. "In these tough economic times, we want to ensure that our customers have easy access to economic assistance."

Each fair will feature utility information about assistance programs, like CARE that provides eligible customers with a 20 percent discount on their utility bill, and Direct Assistance Program (DAP) and Energy



Team who make free energy-efficient improvements on the homes of qualified customers.

"There will also be many community-based organizations at the fair. They will provide attendees with a 'one-stop-shop' for financial resources and aid, community services and more," adds Snyder.

If you or someone you know would like to learn about utility bill discounts, career planning, employment resources, community assistance and other financial counseling, please join us at a "We CARE California" resource fair.

## Getting the word out

The Sempra Energy utilities are coordinating four of the six statewide events. In support of these events, SDG&E and SoCalGas will be running print, radio and

SCG/EXTERNAL AFFAIRS & LEGAL/Exh No:SCG-23-WP-R/Witness: C. Shepherd - 2200-2339.000\_Supp1.pdf

http://home.sempranet.com/sempranews/200904/20090413-seu-wecare-promo.asp

7/26/2010

### Shared Services Workpapers

television advertising in select markets for SoCalGas. Each utility has also produced event flyers and are mailing postcards to select zip codes with high numbers of CARE eligible customers. All advertising will run through the start of "We CARE California Week" on April 20.

You can also help us by telling your family and friends to attend one of the "We CARE California" events:

Kick-Off event (joint utility effort--SoCalGas, PG&E and SCE)

- Monday, April 20, 2 p.m. to 8 p.m.
- Stramler Park, 3805 Chester Ave., Bakersfield

**SDG&E** (in collaboration with the San Diego Urban League Annual Career Fair)

- Thursday, April 23, 10 a.m. to 4 p.m.
- Golden Hall, San Diego Concourse, 202 C. St., San Diego

### SoCalGas and Los Angeles Department of Water and Power (LADWP)

- Friday, April 24, 2 p.m. to 8 p.m.
- All Peoples Christian Center, 822 East 20th St., Los Angeles

**SoCalGas and Imperial Irrigation District** (in collaboration with the 30th Annual Imperial County Children's Fair)

- Saturday, April 25, 10 a.m. to 4 p.m.
- Bucklin Park, 8th & Ross, El Centro

### Learn more

For more information, visit <a href="http://www.socalgas.com/wecare">www.socalgas.com/wecare</a>, <a href="http://www.sdge.com/wecare">www.sdge.com/wecare</a>, or </a>

**Comments** [read comments (0) | submit a comment | comment guidelines]

Sempra News

# CPUC, SoCalGas, LADWP join for 'We CARE' California Resource Fair to help families save money

Media Contact: Raul Gordillo The Gas Company (877) 866-2066 www.socalgas.com

LOS ANGELES, April 24, 2009 – During these tough economic times, saving every penny counts. To help struggling families, the California Public Utilities Commission (CPUC), Southern California Gas Co. (SoCalGas) and Los Angeles Department of Water and Power (LADWP) have teamed up to stage a "We CARE" California Resource Fair in South Los Angeles.

The South Los Angeles We CARE California Resource Fair is one of a series of public events produced throughout the state this week by the CPUC and the investorowned utilities – Pacific Gas & Electric, SoCalGas, San Diego Gas & Electric and Southern California Edison. We CARE California Resource Fairs help raise awareness to consumers on ways they can save money, such as through the California Alternate Rates for Energy (CARE) program, which offers qualifying customers a 20-percent discount on their energy bill.

"For the past four years through the WE Connect Campaign, I have partnered with hundreds of organizations to empower Californians with information they need to get ahead," said Maria Shriver, California's First Lady. "These tough economic times make it more important than ever for families to learn about help that is available to them. I applaud the efforts made through the PUC's We CARE events to connect Californians with information about low cost utility services, low cost health coverage and other existing resources to help them become more financially secure."

"So many people are struggling in this economy and we hope these events will raise their awareness about the programs and services we have available to help them," said Dian M. Grueneich, CPUC Commissioner. "There are many people that may not have previously qualified for our programs, but they do now. They should be encouraged to enroll and get help with their bills."

At the events, consumers can learn about CARE and other assistance programs offered by the utilities, as well as about programs from community-based organizations, telephone and water companies, financial assistance and counseling services, and more.

"SoCalGas is focused on getting help quickly to the newly unemployed who've never been in this kind of financial situation and might never have had to ask for help in paying their bills," said Hal D. Snyder, vice president of customer solutions at SoCalGas. "We want our community to know that we are here to help."

In addition to information booths where consumers can learn about and sign-up for assistance programs, families can enjoy music, food, prizes and fun. Customers should bring their utility bill with them for better assistance. For more information,

SCG/EXTERNAL AFFAIRS & LEGAL/Exh No:SCG-23-WP-R/Witness: C. Shepherd - 2200-2339.000\_Supp1.pdf

Pages 36 of 84

http://public.sempra.com/newsreleases/viewPR.cfm?PR\_ID=2358&Co\_Short\_Nm=SoCal... 7/26/2010

visit The Gas Company's Web site at <u>www.socalgas.com/wecare</u>, or call (800) 427-2200.

Southern California Gas Co. has been delivering clean, safe and reliable natural gas to its customers for more than 140 years. It is the nation's largest natural gas distribution utility, providing safe and reliable energy to 20.5 million consumers through 5.7 million meters in more than 500 communities. The company's service territory encompasses approximately 20,000 square miles in diverse terrain throughout Central and Southern California, from Visalia to the Mexican border. The Gas Company is a regulated subsidiary of Sempra Energy (NYSE: SRE). Sempra Energy, based in San Diego, is a Fortune 500 energy services holding company.

###

Close Window

SCG/EXTERNAL AFFAIRS & LEGAL/Exh No:SCG-23-WP-R/Witness: C. Shepherd - 2200-2339.000\_Supp1.pdf Pages 37 of 84 http://public.sempra.com/newsreleases/viewPR.cfm?PR\_ID=2358&Co\_Short\_Nm=SoCal... 7/26/2010

# The Gas Company launches annual winter campaign to assist low-income families

Media Contact: Raul Gordillo The Gas Company (877) 866-2066 www.socalgas.com

LOS ANGELES, Nov. 20, 2008 – Southern California Gas Co. (The Gas Company) today launched its annual winter assistance campaign, the Gas Assistance Fund, which provides a one-time grant of up to \$100 for low-income families.

The program is funded by customer and employee contributions, as well as The Gas Company's parent company, Sempra Energy.

"The Gas Assistance Fund helps our customers in need with their heating bills during the coldest weather," said Hal D. Snyder, vice president of customer programs for The Gas Company. "But, more importantly, this critical program can help alleviate strain on a family's budget during these tough economic times."

Sempra Energy will match dollar-for-dollar contributions that customers and utility employees donate to the Gas Assistance Fund, up to a total of \$250,000. The assistance funds are made available through participating United Way of Greater Los Angeles agencies.

For nearly three decades, the Gas Assistance Fund has helped thousands of needy Southern California residents pay their winter natural gas bills through the disbursement of more than \$13.8 million. Last winter alone, The Gas Company and Sempra Energy helped more than 5,000 families through individual contributions and company matching funds totaling more than \$490,000.

From Feb. 2009 through April 2009 – or until the funds are depleted – the United Way of Greater Los Angeles, working with approximately 100 community agencies strategically located throughout central and Southern California, will distribute the Gas Assistance Fund contributions to income-qualified customers.

The Gas Company customers may mail their voluntary tax-deductible contributions to: United Way, Gas Assistance Fund, File 56826, Los Angeles, CA 90074-6826, or donate online by logging on to <u>www.unitedwayla.org</u>.

Snyder said customers can expect monthly winter bills to be about the same or slightly lower than last year. However, customers should be aware that unpredictable severe cold weather in the United States can boost demand and utility bills.

Residential customers of The Gas Company can expect the average winter monthly bill for 75 therms of natural gas to be about \$75 to \$85, compared with \$89 last winter. Apartment dwellers will see an average monthly gas bill for 30 therms of natural gas of about \$30 to \$40, compared with \$37 last year, and small businesses that use 300 therms of natural gas per month will see an average monthly gas bill of about \$325 to \$350, compared with \$372 last winter.

SCG/EXTERNAL AFFAIRS & LEGAL/Exh No:SCG-23-WP-R/Witness: C. Shepherd - 2200-2339.000\_Supp1.pdf

Pages 38 of 84 http://public.sempra.com/newsreleases/viewPR.cfm?PR\_ID=2321&Co\_Short\_Nm=SoCal... 7/26/2010

In addition to the Gas Assistance Fund, The Gas Company offers other assistance programs and services that can help customers manage home energy costs during the winter months. More information on these programs is available on The Gas Company's Web site, <u>www.socalgas.com</u>.

Southern California Gas Co. has been delivering clean, safe and reliable natural gas to its customers for more than 140 years. It is the nation's largest natural gas distribution utility, providing safe and reliable energy to 20.3 million consumers through 5.7 million meters in more than 500 communities. The company's service territory encompasses approximately 20,000 square miles in diverse terrain throughout central and Southern California, from Visalia to the Mexican border. The Gas Company is a regulated subsidiary of Sempra Energy (NYSE: SRE). Sempra Energy, based in San Diego, is a Fortune 500 energy services holding company.

###

Close Window



Owning the

About Us My NAWBO-LA Membership Partners Events Advocacy Press Room Legacy

#### Resources

### PEAK LEADERSHIP ACADEMY



- · askNAWBO-LA
- Member Directory: Listing
- Member Directory: Search
- WBO Statistics
- · Resources & Referrals
- Contract Procurement
- · PEAK Leadership Academy
- Scholarship Program
- · Women on Corporate

Boards





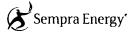
#### AN EXCEPTIONAL EDUCATIONAL OPPORTUNITY FOR PEAK-PERFORMING W ENTREPRENEURS

At NAWBO-LA, we know all about the needs of women business owners. We espec know about the particular challenges that women entrepreneurs face as they strive t their established business to the next level. The PEAK Leadership Academy is an exceptional learning opportunity for peak-performing women business owners that challenges and inspires, all while making the most of their participation through immusable information and invaluable new business relationships.

For more information about this program, contact NAWBO-LA at (213) 622-3200 or <u>PEAK@nawbola.org</u>.

PROGRAM SPONSORS INCLUDE:

cíti bank



For sponsorship opportunities, please call 213.622.3200

Here's what past PEAK Leadership Academy participants have to say:



"I did not expect to learn such bottom-line action steps that raised my consciousness and changed my everyday thinking about business growth and effectiveness. Never before did I realize and employ these components of growth that have

actually changed my approach to work and results. PEAK worked for me, even after owning and growing two companies. No longer is it my energy alone that drives the engine."

- Betsy Berkhemer-Credaire, President, Berkhemer Clayton, Inc.



"NAWBO-LA's PEAK Leadership Academy gave me the opportunity to work on my company from the outside in. The expert guidance of Yvonne Randle and the collective wisdom of a roomful of women business owners who generously shared

SCG/EXTERNAL AFFAIRS & LEGAL/Exh No:SCG-23-WP-R/Witness: C. Shepherd - 2200-2339.000\_Supp1.pdfhttp://www.nawbola.org/resources/PEAK.phpPages 40 of 847/26/2010

### Southern California Gas Company Test Year 2012 GRC - REVISED

# Shared Services Workpapers

the lessons of their hard-won success made the entire experience incredibly worthwhile...and provided me with a blueprint for re-envisioning my business."

- Bonnie Nijst, President/CEO, Zeesman Communications, Inc.



"Every woman business owner should take the PEAK Leadership Academy as her guide of starting or growing a business. The program gave me the opportunity to update my skills and work with colleagues from different industries, sharing our experiences."

- Maria de Lourdes Sobrino, Founder and CEO, Lulu's Dessert® Corporation

#### HOME | PRIVACY POLICY | SITE MAP

900 Wilshire Boulevard | Suite 404 | Los Angeles, CA | 90017 | ph 213.622.3200 | fx 213.622.6659 | info@nawbola.org © 2010 NAWBO-LA All Rights Reserved. Site design by Zeesman Communications, Inc.

### **Emergency Preparedness and Safety Examples**

California State University Northridge Foundation California State University, Northridge Foundation California State University, Northridge Foundation City of Los Angeles	Cal State Northridge Emergency Preparedness & Crime Prevention Expo. Emergency Preparedness & Crime Prevention Expo. Emergency Preparedness & Crime Prevention Exposition. 18th Annual Emergency Preparedness Fair
Corona Fire Safety Foundation	Corona Fire Safety Foundation - Great Taste fundraiser
Flintridge Operating Foundation	Pasadena Emergency Training (PERT) Boot Camp Council member Jackie Robinson's Program Sponsor backpacks
Integrated Rehabilitation Therapies, Inc.	Emergency Supplies Project
La Canada Flintridge Chamber of Commerce	2009 Play It Safe Emergency Expo Booth Sponsor
Murrieta Chamber of Commerce	Tribute to Public Safety Fire & Police and First Responders
The Rotary Club of South Pasadena	Emergency Disaster Preparedness Guide Corporate Sponsor

### **Environmental Examples**

California Climate Action Registry	2009 Annual Conference - Navigating the American Carbon World
California Council for Environmental and Economic Balance	2009 South Coast Air Project Services
California State Forum	Greening of California
CALIFORNIA STATE UNIVERSITY, BAKERSFIELD China-US Energy Efficiency Alliance	23rd Annual Charles W. Kelly Memorial Lecture & Inaugural CSUB Sustainability Summit 2009 Annual Dues
City of Westminster	Green Expo Event
Community Environmental Council	FY 2009-2010 Green Business Program Santa Barbara County, energy effeciency
FAME Renaissance	Residential Recycling Program Sponsorship and Partnership
San Joaquin Valley Clean Energy Organization	'Farming Clean Energy' Conference
South Coast Air Quality Management District	t Controlling Nox at Stationary Sources Conference
University of California, Santa Barbara	C2C Emerging Technologies Conference 2009
USC - College of Letters, Arts and Sciences	Cities and Climate Change Conference

West Coast Section- A&WMA GHG Conference 2009

### Low Income Community Example

Gas Assistance Fund -- United Way of Greater Los Angeles works with about 100 nonprofit, community based organizations to help distribute funds to qualified customers of The Gas Company.

### **Economic Development Examples**

American Indian Chamber of Commerce of Southern California	Native American Heritage Month Luncheon
Asian Business Association - Los Angeles	Corporate Membership Dues
Asian Business Association - Los Angeles	Meet The Buyers & 33rd Annual Awards Banquet
Asian Pacific Islander Small Business Program	10th Annual Small Business Expo
Black Business Association - Los Angeles	2009 Corporate Membership
Black Business Association - Los Angeles	2009 Annual Sponsorship
Black Economic Council	Supplier Diversity Conference
California Black Chamber of Commerce Foundation California Disabled Veterans	14th Annual Ron Brown Business Economic Summit 2009 General Membership
Business Enterprises Alliance California Disabled Veterans Business Enterprises Alliance California Small Business Association	'Keeping The Promise' Luncheon & Veterans Day Annual Breakfast 2009 California Small Business Day
	16th Annual Economic Awards Dinner, GLAAACC Education Funds 10th Annual Scholrship Luncheon
Chamber of Commerce - US Hispanic	30th Annual Convention & Business Expo
Chinese American Construction Professionals Chinese American Construction Professionals	CACP Annual Award & Installation Banquet & October/November Monthly Workshop Sponsor Annual Membership 2009
Latin Business Association - Los Angeles	One Year Corporate Membership
Latin Business Association - Los Angeles	Membership Conference Sponsorship & Gala Sponsorship
Latin Business Chamber Of Greater Los Angeles Foundation	

National Association of Women Business Owners - LA Enterprise Institute	Corporate Membership Renewal
National Association of Women Business Owners - LA Enterprise Institute	PEAK Leadership Academy Level II and Leadership & Legacy Awards Luncheon
National Council Of Asian American Business Associations	2009 NCAABA Supplier Academy
National Council of Minorities in Energy	2009 Membership Dues
National Latina Business Women Association	2009 Corporate Membership
National Latina Business Women Association	4th Annual Latina Conference
National Latins Business Women Assoc Los Angeles Chapter Inc	6th Annual Honoring Latinas in Business Awards
National Minority Supplier Development Council, Inc	Minority Business Leadership Awards Dinner Dance 2009
National Utilities Diversity Council- Sacramento Office	2009 Membership Dues
Regional Black Chamber of Commerce of the San Fernando Valley	5th Annual Community Diversity & Business Development Day Summit
Regional Hispanic Chamber Of Commerce	Conference Sponsorship- Mujures Del 2009 Gala
Sacramento Asian Pacific Chamber	2009 Membership
Southern California Minority Business Development Council	2009 Minority Business Opportunity Day
Southern California Minority Business Development Council	2009 Supplier of the Year Awards Luncheon and 2009 Leadership Awards Dinner

### **Additional Examples**

### Los Angeles WE CARE Event

Community Relations identified All People's Christian Center as the LA location for April 24, 2009 event. More than 400 households and 1000 people attended at this event which featured CARE and other programs available to low income individuals, especially those who have been hit by the economic downturn. WE

CARE was a CPUC program. 39 agencies and vendors attended.

# LA Conservation Corps

Community Relations facilitated contact between Customer Assistance and LACC to discuss adding LACC as a contractor to do outreach and assessment for weatherization-related services.

### SoCalGas Honored By St. Vincent Meals on Wheels

Meals on Wheels honored SoCalGas for its support which has included equipment rebates, volunteerism, and financial support. This is the largest privately funded MOW program in the country, serving over 2500 meals a day to hungry seniors and disabled or seriously ill adults across Los Angeles.

### **CSU Dominguez Hills**

The Gas Company sponsored a luncheon at CSU Dominguez Hills as part of a partnership with the College of Business Administration and Public Policy (CBAPP) to provide junior level scholarships and to actively recruit accountants from this program.

# Salvation Army Volunteer Event

Gas Company employees volunteered with the Salvation Army and Feed the Children to assist with food distribution at an event for 800 families at the Salvation Army's South Los Angeles location.

### Emergency Preparedness & Safety Examples

### **CSUN Emergency Preparedness & Crime Prevention Expo**

On April 28, 2009 members of the CSUN Geology Department faculty, staff, and Geology Club participated in an Emergency Preparedness & Crime Prevention Expo sponsored by the CSUN Police Department and the CERT Council. The CSUN Geology booth was festooned with fault maps, posters showing historic and possible future earthquakes, Drop! Cover! and Hold On! procedure, flyers from the USGS, and an earthquake animated video from the 2008 Great Southern California ShakeOut showing the probable wave propagation of a 7.8 magnitude earthquake starting east of the Salton Sea and following the San Andreas fault northward. However, the item that seemed to garner most of the attention was the shaking, vibrating, and twirling "earthquake in a can".

- most likely demonstration on how to shut off meters in case of an emergency, distributing Home Energy Guide, and energy efficiency info. <u>http://www.csun.edu/geology/emergency%20expo09.htm</u>

### City of LA – 18<sup>th</sup> Annual Emergency Preparedness Fair

This event brings together representatives from city, county, state agencies, community partners and others who play a significant role in helping to provide information on earthquakes, fires, floods, landslides and other emergencies. It informs residents with information on how they can prepare, respond and recover from a disaster or emergency.

- 4 in 1 Emergency Tool Demonstration

- demonstration on how to shut off meters in case of an emergency, distributing Home Energy Guide, and energy efficiency info.

http://www.facebook.com/note.php?note\_id=286590710353

# La Canada Flintridge Chamber of Commerce – 2009 Play it Safe Emergency Expo

The need for quality information and resources to better prepare families, businesses and the community at large will only grow. Disasters usually overwhelm the resources of even the first responders. Every person who is properly prepared will be less likely to be competing with others in line for help when the next disaster occurs. The goal of the Play It Safe Community Emergency Expo is to encourage everyone to prepare, and to learn.

- most likely demonstration on how to shut off meters in case of an emergency, distributing Home Energy Guide, and energy efficiency info.

http://www.vhhospital.org/news/VerdugoVisions\_Summer2008.pdf

### Environmental Examples

### City of Westminster Green Expo event

Customers can talk to businesses in the area that can provide them with resources on how to live greener. Signed up customers for water saving shower heads and faucet adapters. Distribute info on CARE & energy efficiency. http://www.ci.westminster.co.us/files/GreenMatters10.pdf

# San Joaquin Valley Clean Energy Organization – Farming Clean Energy Conference

Opportunities for developing projects and advocating regulatory changes and policies to significantly increase clean energy use in the agriculture sector <u>http://www.sjvpartnership.org/uploaded\_files/WG\_doc/ENERGY\_SJVCEO\_FarmingCleanEnergyConf.pdf</u>

### Community Environmental Council – Green Business Program

Offer info on energy efficient services, programs and rebates to help customers save natural gas

http://www.greenbizsbc.org/resources.html

### Meeting Agenda

### The Gas Company Community Advisory Council

Thursday, February 26, 2009 8:30 a.m. – 11:00 a.m.

The Gas Company Tower 555 West Fifth Street Conf Room 2A (2nd Floor) Los Angeles, 90013 (213) 244-3711

Breakfast (8:00 a.m.)

Welcome/Overview of Agenda Operational Highlights

**Customer Assistance** 

Ethnic Media Strategy

Roundtable

Adjournment

Debbie Reed, President and CEO Mike Niggli, Chief Operating Officer

Michelle Mueller, VP – Customer Operations

Gwen Marelli, Director – Customer Research & Communications

All

# Meeting Agenda

### The Gas Company Community Advisory Council

# Thursday, July 9, 2009 3:00 p.m. – 5:00 p.m.

The Gas Company Tower 555 West Fifth Street Conf Room 2A (2nd Floor) Los Angeles, 90013 (213) 244-3711

Introduction/Overview of Agenda	Debbie Reed, President and CEO
Featured Speaker	Këri Bolding, Senior Communications Advisor, CPUC
The Next Generation of Energy Efficiency in California	Këri Bolding
Q & A	All
Industry Highlights	Debbie Reed
Operations Highlights	Mike Niggli, Chief Operating Officer
Roundtable	All
Adjournment	

### REVISED Meeting Agenda

### The Gas Company Community Advisory Council

Thursday, September 10, 2009 8:30 a.m. – 11:00 a.m.

> The Gas Company Tower 555 West Fifth Street Conf Room 2A (2nd Floor) Los Angeles, 90013 (213) 244-3711

Breakfast (8:00 - 8:30 a.m.)

Welcome/Industry Highlights/Overview of Agenda	Anne Shen Smith, SVP - Customer Services
Corporate Social Responsibility Report	Scott Crider, Director - Issues Mgmt. and Environmental Communications Sempra
Federal Government Relations	Tim Ransdell, Government Affairs Mgr. Sempra
Customer Solutions and Innovations	Hal Snyder, VP of Customer Solutions
Q & A	All
Roundtable	All
Adjournment	

### Meeting Agenda

The Gas Company Community Advisory Council

### Thursday, November 12, 2009 8:30 a.m. – 11:00 a.m.

The Gas Company Tower 555 West Fifth Street Conf Room 2A (2nd Floor) Los Angeles, 90013 (213) 244-3711

Breakfast (8:00 - 8:30 a.m.)

Welcome/Industry Highlights/Overview of Agenda

Update on Customer Assistance

Debbie Reed, President and CEO

Michelle Mueller, Vice President – Customer Operations Hugh Yao, Customer Assistance Manager John Guerra, Sr. Regional Public Affairs Manager

David Berokoff, Manager – Technology

New and Evolving Natural Gas Technologies

Roundtable

Adjournment

All

Development

SCG/EXTERNAL AFFAIRS & LEGAL/Exh No:SCG-23-WP-R/Witness: C. Shepherd - 2200-2339.000\_Supp7.pdf Pages 51 of 84 Test Year 2012 GRC - REVISED Sempraticente Shared Services Workpapers

**Related Events** 

Extravaganza'

Cancer @ CP

Cancer @ HO

Sept. 30: Bob Schlax 'Dunk Tank

Alzheimer's disease prevention

Oct. 13: Lunch-N-Learn: Breast

Oct. 15: Lunch-N-Learn: Breast

Sept. 30: Lunch-N-Learn:

September 24, 2009

#### Challenge Grant Program: Make a difference in other people's lives

At Sempra Energy family of companies we believe that giving back is not only good business; it is the right thing to do. Thanks to Sempra Energy Community Partnership's new Challenge Grant program it is even easier to join Team Sempra to make a bigger impact in peoples' lives and make your donations go even farther.

Join Team Sempra in one or all of the upcoming four events (listed below) along with executive champions Michelle Mueller, Bob Schlax and Mike Niggli.

The Challenge Grant program allows you to double your donation to these four organizations this year. Up to a \$5,000 cumulative total will be matched from employee donations for each event.

As an added bonus, all donors will receive a Team Sempra T-shirt and cap. For more information on these events, click on the links below or visit Community Partnership on SempraNet.

#### American Cancer Society: **Making Strides Against Breast Cancer**

#### When: Sunday, Oct. 18

Where: Balboa Park, Corner of 6th and Laurel Executive Champion: Michelle Mueller, SDG&E vice president of Customer Operations [Details]

#### **Alzheimer's Association: Memory Walk**

#### When: Saturday, Oct. 24

Where: Balboa Park, Corner of Park Blvd. and President's Way Executive Champion: Bob Schlax, SEU vice president, chief financial officer and controller [Details]

#### Susan G. Komen: Race For The Cure

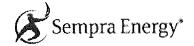
### When: Sunday, Nov. 1

Where: Balboa Park Executive Champion: Michelle Mueller, SDG&E vice president of Customer Operations [Details]

#### American Lung Association: Healthy Air Walk

When: Sunday, Nov. 15 Where: Embarcadero Marine Park South Executive Champion: Mike Niggli, SEU chief operating officer [Details]

Questions? Contact Community Partnerships at (619) 669-4297 or via e-mail at community@sempra.com.



Sent to San Diego-based employees.

We need your help: Please take a few minutes to complete this online survey and let us know SCG/ERATERNALIAFEBARSt&isEGAb/ErachtobCG235/PrpRA/Streess: Coushiepberdill 2200-238980601\_Supp8.pdf even better. Thanks.

November 3, 2009

# Donate to Children's Causes this November and double your impact

This month's Employee Community Programs' initiative, Children's Causes, provides you an opportunity to donate, through the Sempra Employee Giving Network (SEGN), to select non-profit groups that help children and their families.

Starting today, you can donate to one or more of the four pre-selected non-profit groups or their local chapters and the Sempra Energy Foundation will match your pledge dollarfor-dollar. The organizations include: Make-A-Wish Foundation, Big Brothers Big Sisters, The Ronald MacDonald Charities and Shoes That Fit.

Think about it--your gift will be doubled. That can make a big difference for a child! This match will count towards the matching limits for employees under the regular Matching Gifts program.

### **Donate today**

If you're not a member of SEGN yet, it's easy to sign up:

- Visit the <u>SEGN Web site</u> or the <u>Community/Children's Causes</u> site on *SempraNet* from now until November 30.
- Select the group or groups that you would like to support.
- Make a pledge; you can sign up for on-going payroll deductions with as little as \$1 per paycheck or make a one-time donation.

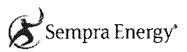
If you're already a member of SEGN, and would like to contribute to this initiative:

- Visit the <u>SEGN Web site</u> or the <u>Community/Children's Causes</u> site on *SempraNet* from now until November 30.
- Choose to add an on-going or one-time pledge or change your pledge to one or more of the four qualifying environmental groups.

Once you sign up and make your pledge, that's it! You don't have to do anything else. The Sempra Energy Foundation will automatically match your pledge for the year.

#### Learn more

To learn more about the Children's Causes initiative, see <u>Sempra News</u> or visit the <u>Community/Children's Causes</u> site on SempraNet.



SempraScene

Sent to U.S.-based employees.

**We need your help**: Please take a few minutes to complete <u>this online survey</u> and let us know what you think about this communications tool: *Sempra Scene*. Your input will help us make it even better. Thanks.



July 21, 2009

Thank you all for your participation in the Employee Community Program campaign's first initiative, *Helping People in Need*. Together, we raised more than \$176,000 and increased participation in the Sempra Employee Giving Network 20%. That's impressive.

Your contributions will be donated to charities and programs whose focus is to provide food, shelter and assistance to California's most disadvantaged residents.

I would also like to remind you that there are two more initiatives this year:

- **Caring for the Environment**: Soon, you will begin to learn more on this initiative, which will focus on supporting groups that promote environmental responsibility in the areas of conservation and habitat preservation.
- **Supporting Children's Causes**: During the holiday season, we will focus on organizations that provide services to children in need.

As a reminder, during these initiatives, the Sempra Energy Foundation will match your contributions dollar-for-dollar to selected organizations (up to certain limits).

Participation in these programs is strictly voluntary.

For more information on these programs, please visit the <u>Employee Community Programs</u> page on *SempraNet*.

Again, thank you.

Sincerely,

Neal Schmale President and Chief Operating Officer Sempra Energy

Beginning of Workpaper 2200-2340.000 - Corporate Events

Area:	EXTERNAL AFFAIRS & LEGAL
Witness:	Shepherd, Cheryl A
Category:	A. External Affairs
Category-Sub	1. Community Relations LA
Cost Center:	2200-2340.000 - Corporate Events

#### **Activity Description:**

A Community Relations Specialist is responsible for community and company events planning, and provides these services to SoCalGas, SDG&E and Sempra Energy.

#### Forecast Methodology:

#### Labor - Zero-Based

These costs are associated with functions/activities transferred from Corporate Center to the utilities.

#### Non-Labor - Zero-Based

These costs are associated with functions/activities transferred from Corporate Center to the utilities.

#### NSE - Zero-Based

Non standared escalation is not applicable to this cost center.

Area:	EXTERNAL AFFAIRS & LEGAL
Witness:	Shepherd, Cheryl A
Category:	A. External Affairs
Category-Sub	1. Community Relations LA
Cost Center:	2200-2340.000 - Corporate Events

### Summary of Results:

				In 200	9\$ (000)					
		Adjus	ted-Record	ed		Adju	sted-Fored	cast		
Years	2005	2006	2007	2008	2009	2010	2011	2012		
				<b>Total Incurr</b>	ed (100% L					
Labor	0	0	0	0	0	65	63	63		
Non-Labor	0	0	0	0	0	13	13	13		
NSE	0	0	0	0	0	0	0	0		
Total	0	0	0	0	0	78	76	76		
FTE	0.0	0.0	0.0	0.0	0.0	0.8	1.0	1.0		
	Allocations Out									
Labor	0	0	0	0	0	42	42	42		
Non-Labor	0	0	0	0	0	8	8	8		
NSE	0	0	0	0	0	0	0	0		
Total	0	0	0	0	0	50	50	50		
FTE	0.0	0.0	0.0	0.0	0.0	0.0	0.0	0.0		
					tained					
Labor	0	0	0	0	0	23	21	21		
Non-Labor	0	0	0	0	0	5	5	5		
NSE	0	0	0	0	0	0	0	0		
Total	0	0	0	0	0	28	26	26		
FTE	0.0	0.0	0.0	0.0	0.0	0.8	1.0	1.0		
					ations In					
Labor	0	0	0	0	0	0	0	0		
Non-Labor	0	0	0	0	0	0	0	0		
NSE	0	0	0	0	0	0	0	0		
Total	0	0	0	0	0	0	0	0		
FTE	0.0	0.0	0.0	0.0	0.0	0.0	0.0	0.0		
	-				Expense					
Labor	0	0	0	0	0	23	21	21		
Non-Labor	0	0	0	0	0	5	5	5		
NSE	0	0	0	0	0	0	0	0		
Total	0	0	0	0	0	28	26	26		
FTE	0.0	0.0	0.0	0.0	0.0	0.8	1.0	1.0		

Area:	EXTERNAL AFFAIRS & LEGAL
Witness:	Shepherd, Cheryl A
Category:	A. External Affairs
Category-Sub:	1. Community Relations LA
Cost Center:	2200-2340.000 - Corporate Events

#### Calculation of Book Expense:

	2009 Adjusted-Recorded				2010 Adjusted-Forecast					
	Labor	Non-Labor	NSE	Total	FTE	Labor	Non-Labor	NSE	Total	FTE
Directly Retained	0	0	0	0	0.00	0	0	0	0	0.00
Directly Allocated	0	0	0	0	0.00	0	0	0	0	0.00
Subj. To % Alloc.	0	0	0	0	0.00	65	13	0	78	0.80
% Allocation										
Retained	100.00%	100.00%				34.00%	34.00%			
SEU	0.00%	0.00%				33.00%	33.00%			
CORP	0.00%	0.00%				33.00%	33.00%			
Unreg	0.00%	0.00%				0.00%	0.00%			
\$ Allocation										
Retained	0	0	0	0		23	5	0	28	
SEU	0	0	0	0		21	4	0	25	
CORP	0	0	0	0		21	4	0	25	
Unreg	0	0	0	0		0	0	0	0	
Total Incurred	0	0	0	0	0.00	65	13	0	78	0.80
Total Alloc. Out	0	0	0	0		42	8	0	50	
Total Retained	0	0	0	0		23	5	0	28	
Allocations In	0	0	0	0		0	0	0	0	
Book Expense	0	0	0	0		23	5	0	28	

		2011 Adjusted-Forecast				2012 Adjusted-Forecast				
	Labor	Non-Labor	NSE	Total	FTE	Labor	Non-Labor	NSE	Total	FTE
Directly Retained	0	0	0	0	0.00	0	0	0	0	0.00
Directly Allocated	0	0	0	0	0.00	0	0	0	0	0.00
Subj. To % Alloc.	63	13	0	76	1.00	63	13	0	76	1.00
% Allocation										
Retained	34.00%	34.00%				34.00%	34.00%			
SEU	33.00%	33.00%				33.00%	33.00%			
CORP	33.00%	33.00%				33.00%	33.00%			
Unreg	0.00%	0.00%				0.00%	0.00%			
\$ Allocation										
Retained	21	5	0	26		21	5	0	26	
SEU	21	4	0	25		21	4	0	25	
CORP	21	4	0	25		21	4	0	25	
Unreg	0	0	0	0		0	0	0	0	
Total Incurred	63	13	0	76	1.00	63	13	0	76	1.00
Total Alloc. Out	42	8	0	50		42	8	0	50	
Total Retained	21	5	0	26		21	5	0	26	
Allocations In	0	0	0	0		0	0	0	0	
Book Expense	21	5	0	26		21	5	0	26	

SCG/EXTERNAL AFFAIRS & LEGAL/Exh No:SCG-23-WP-R/Witness: C. Shepherd Pages 58 of 84

Area:	EXTERNAL AFFAIRS & LEGAL
Witness:	Shepherd, Cheryl A
Category:	A. External Affairs
Category-Sub:	1. Community Relations LA
Cost Center:	2200-2340.000 - Corporate Events

#### Cost Center Allocation Percentage Drivers/Methodology:

#### **Cost Center Allocation Percentage for 2009**

Not Applicable

#### **Cost Center Allocation Percentage for 2010**

Management estimate was provided. As this is a new function at the utilities a study of the specific activities will be completed by the end of Q3 to validate the allocation percentage estimates.

#### **Cost Center Allocation Percentage for 2011**

Cost allocations will be re-evaluated and adjusted if needed based on actual services provided.

#### **Cost Center Allocation Percentage for 2012**

Cost allocations will be re-evaluated and adjusted if needed based on actual services provided.

Area:	EXTERNAL AFFAIRS & LEGAL
Witness:	Shepherd, Cheryl A
Category:	A. External Affairs
Category-Sub:	1. Community Relations LA
Cost Center:	2200-2340.000 - Corporate Events

#### Forecast Summary:

Faracco	t Mathad	D	- Faraca		9 \$(000) "In			A ali	ad Farcas	<u></u>	
Forecas	t Method	Base Forecast			Forecast Adjustments			Adjusted-Fore			
		<u>2010</u>	<u>2011</u>	<u>2012</u>	<u>2010</u>	<u>2011</u>	<u>2012</u>	<u>2010</u>	<u>2011</u>	<u>2012</u>	
Labor	Zero-Based	0	0	0	65	63	63	65	63	63	
Non-Labor	Zero-Based	0	0	0	13	13	13	13	13	13	
NSE	Zero-Based	0	0	0	0	0	0	0	0	C	
Total		0	0	0	78	76	76	78	76	76	
FTE	Zero-Based	0.0	0.0	0.0	0.8	1.0	1.0	0.8	1.0	1.0	
orecast Adiu	ustment Details:										
<u>Year/Ex</u>		<u>N</u>	<u>ILbr</u>	<u>NSE</u>	<u>Total</u>	<u>FTE</u>	<u>Adj_Ty</u>	pe			
2010	65		0	0	65	0.0	1-Sided	l Adj			
	ese are costs assoc ities. **2010 reflects							to the			
2010	0		13	0	13	0.0	1-Sided	l Adj			
	ese are costs assoc ities. **2010 reflects							to the			
2010	0		0	0	0	0.8	1-Sided	l Adj			
	E(s) associated with 010 reflects 9 mont						to the uti	lities.			
2010 T	otal 65		13	0	78	0.8					
2011	63		0	0	63	0.0	1-Sided	l Adj			
	ese are costs assoc ities.	iated with f	unctions/a	ctivities tra	ansferred fro	m Corpora	te Center	to the			
2011	0		13	0	13	0.0	1-Sided	l Adj			
	ese are costs assoc ities.	iated with f	unctions/a	ctivities tra	ansferred fro	m Corpora	te Center	to the			

1.0 1-Sided Adj

0

0

0

2011

FTE(s) associated with functions/activities transferred from Corporate Center to the utilities.

0

Year/Expl.	<u>Labor</u>	<u>NLbr</u>	<u>NSE</u>	<u>Total</u>	<u>FTE</u> Adj T	<u>/pe</u>
2011 Total	63	13	0	76	1.0	
2012	63	0	0	63	0.0 1-9	Sided Adj
These are c utilities.	osts associated	with function	s/activities tr	ransferred from	n Corporate Co	enter to the
2012	0	13	0	13	0.0 1-9	Sided Adj
These are c utilities.	osts associated	with function	s/activities tr	ransferred fron	n Corporate Co	enter to the
2012	0	0	0	0	1.0 1-9	Sided Adj
FTE(s) asso	ciated with func	tions/activitie	s transferred	d from Corpora	ate Center to th	ne utilities.
2012 Total	63	13	0	76	1.0	

Area:	EXTERNAL AFFAIRS & LEGAL
Witness:	Shepherd, Cheryl A
Category:	A. External Affairs
Category-Sub:	1. Community Relations LA
Cost Center:	2200-2340.000 - Corporate Events

#### Determination of Adjusted-Recorded (Incurred Costs):

-	2005 (\$000)	2006 (\$000)	2007 (\$000)	2008 (\$000)	2009 (\$000)
Recorded (Nominal \$)*					
Labor	0	0	0	0	0
Non-Labor	0	0	0	0	0
NSE	0	0	0	0	0
Total	0	0	0	0	0
FTE	0.0	0.0	0.0	0.0	0.0
Adjustments (Nominal \$)	**				
Labor	0	0	0	0	0
Non-Labor	0	0	0	0	0
NSE	0	0	0	0	0
Total	0	0	0	0	0
FTE	0.0	0.0	0.0	0.0	0.0
Recorded-Adjusted (Nom	ninal \$)				
Labor	0	0	0	0	0
Non-Labor	0	0	0	0	0
NSE	0	0	0	0	0
Total	0	0	0	0	0
FTE	0.0	0.0	0.0	0.0	0.0
Vacation & Sick (Nominal	l \$)				
Labor	0	0	0	0	0
Non-Labor	0	0	0	0	0
NSE	0	0	0	0	0
Total	0	0	0	0	0
FTE	0.0	0.0	0.0	0.0	0.0
Escalation to 2009\$					
Labor	0	0	0	0	0
Non-Labor	0	0	0	0	0
NSE	0	0	0	0	0
Total	0	0	0	0	0
FTE	0.0	0.0	0.0	0.0	0.0
Recorded-Adjusted (Cons	stant 2009\$)				
Labor	0	0	0	0	0
Non-Labor	0	0	0	0	0
NSE	0	0	0	0	0
Total	0	0	0	0	0
FTE	0.0	0.0	0.0	0.0	0.0

\* After company-wide exclusions of Non-GRC costs

\*\* Refer to "Detail of Adjustments to Recorded" page for line item adjustments

Area:	EXTERNAL AFFAIRS & LEGAL
Witness:	Shepherd, Cheryl A
Category:	A. External Affairs
Category-Sub:	1. Community Relations LA
Cost Center:	2200-2340.000 - Corporate Events

#### Summary of Adjustments to Recorded:

		In Nominal \$ (00	00) "Incurred Costs	;"	
/ear	2005	2006	2007	2008	2009
Labor	0	0	0	0	0
Non-Labor	0	0	0	0	0
NSE	0	0	0	0	0
Total	0	0	0	0	0
FTE	0.0	0.0	0.0	0.0	0.0

### Detail of Adjustments to Recorded:

<u>Year/Expl.</u>	<u>Labor</u>	<u>NLbr</u>	<u>NSE</u>	<u>FTE</u>	<u>Adj Type</u>	From CCtr	RefID
2005 Total	0	0	0	0.0			
2006 Total	0	0	0	0.0			
2007 Total	0	0	0	0.0			
2008 Total	0	0	0	0.0			
2009 Total	0	0	0	0.0			

Area:EXTERNAL AFFAIRS & LEGALWitness:Shepherd, Cheryl ACategory:B. LegalCost Center:2200-2334.000

### Summary for Category: B. Legal

	In 2009\$ (000) "Book Expense"						
	Adjusted-Recorded	Adjusted-Forecast					
	2009	2010	2011	2012			
Labor	0	2,525	3,952	4,592			
Non-Labor	0	76	114	114			
NSE	0	0	0	0			
Total	0	2,601	4,066	4,706			
FTE	0.0	22.4	30.0	33.0			

#### Cost Centers belonging to this Category:

2200-2334.000 Legal				
Labor	0	2,525	3,952	4,592
Non-Labor	0	76	114	114
NSE	0	0	0	0
Total	0	2,601	4,066	4,706
FTE	0.0	22.4	30.0	33.0

Beginning of Workpaper 2200-2334.000 - Legal

Area:	EXTERNAL AFFAIRS & LEGAL
Witness:	Shepherd, Cheryl A
Category:	B. Legal
Category-Sub	1. Law Department
Cost Center:	2200-2334.000 - Legal

#### Activity Description:

The Law Department provides legal services to SCG through three primary resources: (1) in-house attorneys and staff, (2) outside counsel, and (3) attorneys that reside at the Corporate Center. The Law Department is headed by a General Counsel charged with representing the legal interests of SCG as a separate entity. The General Counsel is supported by two Assistant General Counsels and one Managing Attorney, who oversee the regulatory, litigation, and commercial/environmental practice areas.

#### Forecast Methodology:

#### Labor - Zero-Based

These are costs associated with functions/activities transferred from Corporate Center to the utilities.

#### Non-Labor - Zero-Based

These are costs associated with functions/activities transferred from Corporate Center to the utilities.

#### NSE - Zero-Based

Non standard escalation is not applicable to this cost center.

Area:	EXTERNAL AFFAIRS & LEGAL
Witness:	Shepherd, Cheryl A
Category:	B. Legal
Category-Sub	1. Law Department
Cost Center:	2200-2334.000 - Legal

#### Summary of Results:

		In 2009\$ (000)									
		Adjus	ted-Record		Adj	cast					
Years	2005	2006	2007	2008	2009	2010	2011	2012			
	Total Incurred (100% Level)										
Labor	0	0	0	0	0	3,275	4,277	4,742			
Non-Labor	0	0	0	0	0	76	114	114			
NSE	0	0	0	0	0	0	0	0			
Total	0	0	0	0	0	3,351	4,391	4,856			
FTE	0.0	0.0	0.0	0.0	0.0	22.4	30.0	33.0			
	Allocations Out										
Labor	0	0	0	0	0	750	325	150			
Non-Labor	0	0	0	0	0	0	0	0			
NSE	0	0	0	0	0	0	0	0			
Total	0	0	0	0	0	750	325	150			
FTE	0.0	0.0	0.0	0.0	0.0	0.0	0.0	0.0			
					etained						
Labor	0	0	0	0	0	2,525	3,952	4,592			
Non-Labor	0	0	0	0	0	76	114	114			
NSE	0	0	0	0	0	0	0	0			
Total	0	0	0	0	0	2,601	4,066	4,706			
FTE	0.0	0.0	0.0	0.0	0.0	22.4	30.0	33.0			
	-	-			cations In	-		-			
Labor	0	0	0	0	0	0	0	0			
Non-Labor	0	0	0	0	0	0	0	0			
NSE	0	0	0	0	0	0	0	0			
Total	0	0	0	0	0	0	0	0			
FTE	0.0	0.0	0.0	0.0	0.0	0.0	0.0	0.0			
					Expense	0.505	0.050	4 500			
Labor	0	0	0	0	0	2,525	3,952	4,592			
Non-Labor	0	0	0	0	0	76	114	114			
NSE	0	0	0	0	0	0	0	0			
Total	0	0	0	0	0	2,601	4,066	4,706			
FTE	0.0	0.0	0.0	0.0	0.0	22.4	30.0	33.0			

Area:	EXTERNAL AFFAIRS & LEGAL
Witness:	Shepherd, Cheryl A
Category:	B. Legal
Category-Sub:	1. Law Department
Cost Center:	2200-2334.000 - Legal

#### Calculation of Book Expense:

	2009 Adjusted-Recorded						2010 Adjusted-Forecast			
	Labor	Non-Labor	NSE	Total	FTE	Labor	Non-Labor	NSE	Total	FTE
Directly Retained	0	0	0	0	0.00	0	0	0	0	0.00
Directly Allocated	0	0	0	0	0.00	750	0	0	750	0.00
Subj. To % Alloc.	0	0	0	0	0.00	2,525	76	0	2,601	22.40
% Allocation										
Retained	100.00%	100.00%				100.00%	100.00%			
SEU	0.00%	0.00%				0.00%	0.00%			
CORP	0.00%	0.00%				0.00%	0.00%			
Unreg	0.00%	0.00%				0.00%	0.00%			
\$ Allocation										
Retained	0	0	0	0		2,525	76	0	2,601	
SEU	0	0	0	0		0	0	0	0	
CORP	0	0	0	0		0	0	0	0	
Unreg	0	0	0	0		0	0	0	0	
Total Incurred	0	0	0	0	0.00	3,275	76	0	3,351	22.40
Total Alloc. Out	0	0	0	0		750	0	0	750	
Total Retained	0	0	0	0		2,525	76	0	2,601	
Allocations In	0	0	0	0		0	0	0	0	
Book Expense	0	0	0	0		2,525	76	0	2,601	

	2011 Adjusted-Forecast					2012 Adjusted-Forecast				
	Labor	Non-Labor	NSE	Total	FTE	Labor	Non-Labor	NSE	Total	FTE
Directly Retained	0	0	0	0	0.00	0	0	0	0	0.00
Directly Allocated	325	0	0	325	0.00	150	0	0	150	0.00
Subj. To % Alloc.	3,952	114	0	4,066	30.00	4,592	114	0	4,706	33.00
% Allocation										
Retained	100.00%	100.00%				100.00%	100.00%			
SEU	0.00%	0.00%				0.00%	0.00%			
CORP	0.00%	0.00%				0.00%	0.00%			
Unreg	0.00%	0.00%				0.00%	0.00%			
\$ Allocation										
Retained	3,952	114	0	4,066		4,592	114	0	4,706	
SEU	0	0	0	0		0	0	0	0	
CORP	0	0	0	0		0	0	0	0	
Unreg	0	0	0	0		0	0	0	0	
Total Incurred	4,277	114	0	4,391	30.00	4,742	114	0	4,856	33.00
Total Alloc. Out	325	0	0	325		150	0	0	150	
Total Retained	3,952	114	0	4,066		4,592	114	0	4,706	
Allocations In	0	0	0	0		0	0	0	0	
Book Expense	3,952	114	0	4,066		4,592	114	0	4,706	

Area:	EXTERNAL AFFAIRS & LEGAL
Witness:	Shepherd, Cheryl A
Category:	B. Legal
Category-Sub:	1. Law Department
Cost Center:	2200-2334.000 - Legal

#### Cost Center Allocation Percentage Drivers/Methodology:

#### **Cost Center Allocation Percentage for 2009**

Not Applicable.

#### **Cost Center Allocation Percentage for 2010**

This Shared Services organization is new. Accordingly, the Shared Services forecast for the Test Year was derived using a zero-based forecasting method in the absence of historical trend data. Cost estimates were prepared with input from the utility's Law Department management.

#### **Cost Center Allocation Percentage for 2011**

This Shared Services organization is new. Accordingly, the Shared Services forecast for the Test Year was derived using a zero-based forecasting method in the absence of historical trend data. Cost estimates were prepared with input from the utility's Law Department management.

#### **Cost Center Allocation Percentage for 2012**

This Shared Services organization is new. Accordingly, the Shared Services forecast for the Test Year was derived using a zero-based forecasting method in the absence of historical trend data. Cost estimates were prepared with input from the utility's Law Department management.

Area:	EXTERNAL AFFAIRS & LEGAL
Witness:	Shepherd, Cheryl A
Category:	B. Legal
Category-Sub:	1. Law Department
Cost Center:	2200-2334.000 - Legal

#### Forecast Summary:

	In 2009 \$(000) "Incurred Costs"									
Forecast	t Method	Bas	e Forecas	t	Foreca	ast Adjustı	nents	Adjust	ed-Foreca	ast
		<u>2010</u>	<u>2011</u>	<u>2012</u>	<u>2010</u>	<u>2011</u>	<u>2012</u>	<u>2010</u>	<u>2011</u>	<u>2012</u>
Labor	Zero-Based	0	0	0	3,275	4,277	4,742	3,275	4,277	4,742
Non-Labor	Zero-Based	0	0	о	76	114	114	76	114	114
NSE	Zero-Based	0	0	0	0	0	0	0	0	0
Total		0	0	0	3,351	4,391	4,856	3,351	4,391	4,856
FTE	Zero-Based	0.0	0.0	0.0	22.4	30.0	33.0	22.4	30.0	33.0

Year/Expl.	<u>Labor</u>	<u>NLbr</u>	<u>NSE</u>	<u>Total</u>	<u>FTE</u>	Adj_Type
2010	0	71	0	71	0.0	1-Sided Adj

These are costs associated with functions/activities transferred from Corporate Center to the utilities. \*\*2010 reflects 9 months of data, 2011 and 2012 reflect 12 months of data\*\*.

2010	0	0	0	0	21.7	1-Sided Adj
ERRATA - FTE(	s) associated	with functior	ns/activities tr	ansferred fro	om Corpora	ate Center to
the utilities. **20	10 reflects 9	months of da	ata, 2011 and	2012 reflect	t 12 month	s of data**.

2010 180 0 0 180 0.0 1-Sided Adj

These are costs associated with functions/activities transferred from Corporate Center to the utilities. \*\*2010 reflects 9 months of data, 2011 and 2012 reflect 12 months of data\*\*.

2010 0 5 0 5 0.0 1-Sided Adj

These are costs associated with functions/activities transferred from Corporate Center to the utilities. \*\*2010 reflects 9 months of data, 2011 and 2012 reflect 12 months of data\*\*.

2010 0 0 0 0 0.7 1-Sided Adj

FTEs associated with functions/activities transferred from Corporate Center to the utilities. \*\*2010 reflects 9 months of data, 2011 and 2012 reflect 12 months of data\*\*.

2010 2,345 0 0 2,345 0.0 1-Sided Adj

These are costs associated with functions/activities transferred from Corporate Center to the utilities. \*\*2010 reflects 9 months of data, 2011 and 2012 reflect 12 months of data\*\*.

2010	750	0	0	750	0.0	1-Sided Adj
------	-----	---	---	-----	-----	-------------

These are costs associated with functions/activities transferred from Corporate Center to the utilities. \*\*2010 reflects 9 months of data, 2011 and 2012 reflect 12 months of data\*\*.

-	-	EXTERNAL A Shepherd, Ch B. Legal 1. Law Depart 2200-2334.00	eryl A ment	GAL							
	<u>Year/Expl.</u>	<u>Labor</u>	<u>NLbr</u>	<u>NSE</u>	<u>Total</u>	<u>FTE</u> Ad	l <u>i Type</u>				
	2010 Total	3,275	76	0	3,351	22.4					
	2011	0	107	0	107	0.0	1-Sided Adj				
	These are c utilities.	costs associated	with function	s/activities t	ransferred fro	m Corporate	e Center to the				
	2011	0	0	0	0	29.0	1-Sided Adj				
	ERRATA - F the utilities.	TE(s) associate	ed with functio	ons/activities	s transferred fi	rom Corpora	te Center to				
	2011	240	0	0	240	0.0	1-Sided Adj				
	These are c utilities.	These are costs associated with functions/activities transferred from Corporate Center to the utilities.									
	2011	0	7	0	7	0.0	1-Sided Adj				
	These are c utilities.	osts associated	with function	s/activities t	ransferred fro	m Corporate	e Center to the				
	2011	0	0	0	0	1.0	1-Sided Adj				
	FTEs assoc	iated with functi	ons/activities	transferred	from Corpora	te Center to	the utilities.				
	2011	325	0	0	325	0.0	1-Sided Adj				
	These are c utilities.	costs associated	with function	s/activities t	ransferred fro	m Corporate	e Center to the				
	2011	3,712	0	0	3,712	0.0	1-Sided Adj				
	These are costs associated with functions/activities transferred from Corporate Center to the utilities.										
	2011 Total	4,277	114	0	4,391	30.0					
	2012	0	107	0	107	0.0	1-Sided Adj				
	These are o	osts associated	with function	s/activities t	ransferred fro	m Cornorate	Center to the				

These are costs associated with functions/activities transferred from Corporate Center to the utilities.

	EXTERNAL AF Shepherd, Che B. Legal 1. Law Departr 2200-2334.000	eryl A ment	EGAL					
Year/Expl.	<u>Labor</u>	<u>NLbr</u>	<u>NSE</u>	<u>Total</u>	<u>FTE</u> A	<u>dj Type</u>		
2012	0	0	0	0	29.0	1-Sided Adj		
ERRATA - F the utilities.	TE(s) associate	d with funct	ions/activities	s transferred f	rom Corpor	ate Center to		
2012	0	0	0	0	3.0	1-Sided Adj		
	TEs including 2 s 1 administrative a							
2012	465	0	0	465	0.0	1-Sided Adj		
	FTEs including 2 senior counsel to support regulatory and commercial practice 1 administrative associate to support the additional senior counsel.							
2012	240	0	0	240	0.0	1-Sided Adj		
These are outilities.	costs associated	with functio	ns/activities	transferred fro	om Corporat	e Center to the		
2012	0	7	0	7	0.0	1-Sided Adj		
These are outilities.	costs associated	with functio	ns/activities	transferred fro	om Corporat	e Center to the		
2012	0	0	0	0	1.0	1-Sided Adj		
FTEs assoc	ciated with function	ons/activitie	s transferred	from Corpora	ate Center to	o the utilities.		
2012	3,887	0	0	3,887	0.0	1-Sided Adj		
These are outilities.	costs associated	with functio	ns/activities	transferred fro	om Corporat	e Center to the		
2012	150	0	0	150	0.0	1-Sided Adj		
These are outilities.	costs associated	with functio	ns/activities	transferred fro	om Corporat	e Center to the		
 2012 Total	4,742	114	0	4,856	33.0			

EXTERNAL AFFAIRS & LEGAL
Shepherd, Cheryl A
B. Legal
1. Law Department
2200-2334.000 - Legal

#### Determination of Adjusted-Recorded (Incurred Costs):

vetermination of Adjusted-Ro	2005 (\$000)	2006 (\$000)	2007 (\$000)	2008 (\$000)	2009 (\$000)
Recorded (Nominal \$)*					
Labor	0	0	0	0	0
Non-Labor	0	0	0	0	0
NSE	0	0	0	0	0
Total	0	0	0	0	0
FTE	0.0	0.0	0.0	0.0	0.0
Adjustments (Nominal \$) **					
Labor	0	0	0	0	0
Non-Labor	0	0	0	0	0
NSE	0	0	0	0	0
Total	0	0	0	0	0
FTE	0.0	0.0	0.0	0.0	0.0
Recorded-Adjusted (Nomina	al \$)				
Labor	0	0	0	0	0
Non-Labor	0	0	0	0	0
NSE	0	0	0	0	0
Total	0	0	0	0	0
FTE	0.0	0.0	0.0	0.0	0.0
Vacation & Sick (Nominal \$)	1				
Labor	0	0	0	0	0
Non-Labor	0	0	0	0	0
NSE	0	0	0	0	0
Total	0	0	0	0	0
FTE	0.0	0.0	0.0	0.0	0.0
Escalation to 2009\$					
Labor	0	0	0	0	0
Non-Labor	0	0	0	0	0
NSE	0	0	0	0	0
Total	0	0	0	0	0
FTE	0.0	0.0	0.0	0.0	0.0
Recorded-Adjusted (Consta	nt 2009\$)				
Labor	0	0	0	0	0
Non-Labor	0	0	0	0	0
NSE	0	0	0	0	0
Total	0	0	0	0	0
FTE	0.0	0.0	0.0	0.0	0.0

\* After company-wide exclusions of Non-GRC costs

\*\* Refer to "Detail of Adjustments to Recorded" page for line item adjustments

Area:	EXTERNAL AFFAIRS & LEGAL
Witness:	Shepherd, Cheryl A
Category:	B. Legal
Category-Sub:	1. Law Department
Cost Center:	2200-2334.000 - Legal

#### Summary of Adjustments to Recorded:

		In Nominal \$ (000) "Incurred Costs"					
Year	2005	2006	2007	2008	2009		
Labor	0	0	0	0	0		
Non-Labor	0	0	0	0	0		
NSE	0	0	0	0	0		
Total –	0	0	0	0	0		
FTE	0.0	0.0	0.0	0.0	0.0		

## Detail of Adjustments to Recorded:

<u>Year/Expl.</u>	<u>Labor</u>	<u>NLbr</u>	<u>NSE</u>	<u>FTE</u>	<u>Adj Type</u>	From CCtr	RefID
2005 Total	0	0	0	0.0			
2006 Total	0	0	0	0.0			
2007 Total	0	0	0	0.0			
2008 Total	0	0	0	0.0			
2009 Total	0	0	0	0.0			

EXTERNAL AFFAIRS & LEGAL
Shepherd, Cheryl A
C. Billed-in from SDG&E
2200-8928.000

## Summary for Category: C. Billed-in from SDG&E

		n 2009\$ (000) "Boo	ok Expense"				
	Adjusted-Recorded	Adjusted-Forecast					
	2009	2010	2011	2012			
Labor	0	451	276	151			
Non-Labor	0	2	4	4			
NSE	0	0	0	0			
Total	0	453	280	155			
FTE	0.0	0.0	0.0	0.0			

## Cost Centers belonging to this Category:

## 2200-8928.000 Billed-in Cost Center for LEGAL & EXTERNAL AFFAIRS

0	451	276	151
0	2	4	4
0	0	0	0
0	453	280	155
0.0	0.0	0.0	0.0
	0	0 2 0 0 0 453	$ \begin{array}{cccccccccccccccccccccccccccccccccccc$

Beginning of Workpaper 2200-8928.000 - Billed-in Cost Center for LEGAL & EXTERNAL AFFAIRS

Area:EXTERNAL AFFAIRS & LEGALWitness:Shepherd, Cheryl ACategory:C. Billed-in from SDG&ECategory-Sub1. USS Billed\_To\_CCTR for General Counsel Ext AffairsCost Center:2200-8928.000 - Billed-in Cost Center for LEGAL & EXTERNAL AFFAIRS

#### Activity Description:

This cost center was created for GRC to receive the billed-in costs for functional area - LEGAL & EXTERNAL AFFAIRS

#### Forecast Methodology:

Labor - Zero-Based N/A

## Non-Labor - Zero-Based

N/A

NSE - Zero-Based N/A

Area:	EXTERNAL AFFAIRS & LEGAL
Witness:	Shepherd, Cheryl A
Category:	C. Billed-in from SDG&E
Category-Sub	<ol> <li>USS Billed_To_CCTR for General Counsel Ext Affairs</li> </ol>
Cost Center:	2200-8928.000 - Billed-in Cost Center for LEGAL & EXTERNAL AFFAIRS

## Summary of Results:

	ln 2009\$ (000)										
		Adjus	ted-Record	ed		Adju	isted-Fored	cast			
Years	2005	2006	2007	2008	2009	2010	2011	2012			
		Total Incurred (100% Level)									
Labor	0	0	0	0	0	0	0	0			
Non-Labor	0	0	0	0	0	0	0	0			
NSE	0	0	0	0	0	0	0	0			
Total	0	0	0	0	0	0	0	0			
FTE	0.0	0.0	0.0	0.0	0.0	0.0	0.0	0.0			
					ations Out						
Labor	0	0	0	0	0	0	0	0			
Non-Labor	0	0	0	0	0	0	0	0			
NSE	0	0	0	0	0	0	0	0			
Total	0	0	0	0	0	0	0	0			
FTE	0.0	0.0	0.0	0.0	0.0	0.0	0.0	0.0			
					etained						
Labor	0	0	0	0	0	0	0	0			
Non-Labor	0	0	0	0	0	0	0	0			
NSE	0	0	0	0	0	0	0	0			
Total	0	0	0	0	0	0	0	0			
FTE	0.0	0.0	0.0	0.0	0.0	0.0	0.0	0.0			
	Allocations In										
Labor	0	0	0	0	0	451	276	151			
Non-Labor	0	0	0	0	0	2	4	4			
NSE	0	0	0	0	0	0	0	0			
Total	0	0	0	0	0	453	280	155			
FTE	0.0	0.0	0.0	0.0	0.0	0.0	0.0	0.0			
					Expense		070				
Labor	0	0	0	0	0	451	276	151			
Non-Labor	0	0	0	0	0	2	4	4			
NSE	0	0	0	0	0	0	0	0			
Total	0	0	0	0	0	453	280	155			
FTE	0.0	0.0	0.0	0.0	0.0	0.0	0.0	0.0			

Area:EXTERNAL AFFAIRS & LEGALWitness:Shepherd, Cheryl ACategory:C. Billed-in from SDG&ECategory-Sub:1. USS Billed\_To\_CCTR for General Counsel Ext AffairsCost Center:2200-8928.000 - Billed-in Cost Center for LEGAL & EXTERNAL AFFAIRS

#### Calculation of Book Expense:

	2009 Adjusted-Recorded					2010 Adjusted-Forecast				
	Labor	Non-Labor	NSE	Total	FTE	Labor	Non-Labor	NSE	Total	FTE
Directly Retained	0	0	0	0	0.00	0	0	0	0	0.00
Directly Allocated	0	0	0	0	0.00	0	0	0	0	0.00
Subj. To % Alloc.	0	0	0	0	0.00	0	0	0	0	0.00
\$ Allocation										
Retained	0	0	0	0		0	0	0	0	
SEU	0	0	0	0		0	0	0	0	
CORP	0	0	0	0		0	0	0	0	
Unreg	0	0	0	0		0	0	0	0	
Total Incurred	0	0	0	0	0.00	0	0	0	0	0.00
Total Retained	0	0	0	0		0	0	0	0	
Allocations In	0	0	0	0		451	2	0	453	
Book Expense	0	0	0	0		451	2	0	453	

[	2011 Adjusted-Forecast					2012 Adjusted-Forecast				
	Labor	Non-Labor	NSE	Total	FTE	Labor	Non-Labor	NSE	Total	FTE
Directly Retained	0	0	0	0	0.00	0	0	0	0	0.00
Directly Allocated	0	0	0	0	0.00	0	0	0	0	0.00
Subj. To % Alloc.	0	0	0	0	0.00	0	0	0	0	0.00
\$ Allocation										
Retained	0	0	0	0		0	0	0	0	
SEU	0	0	0	0		0	0	0	0	
CORP	0	0	0	0		0	0	0	0	
Unreg	0	0	0	0		0	0	0	0	
Total Incurred	0	0	0	0	0.00	0	0	0	0	0.00
Total Retained	0	0	0	0		0	0	0	0	
Allocations In	276	4	0	280		151	4	0	155	
Book Expense	276	4	0	280		151	4	0	155	

Area:EXTERNAL AFFAIRS & LEGALWitness:Shepherd, Cheryl ACategory:C. Billed-in from SDG&ECategory-Sub:1. USS Billed\_To\_CCTR for General Counsel Ext AffairsCost Center:2200-8928.000 - Billed-in Cost Center for LEGAL & EXTERNAL AFFAIRS

## Cost Center Allocation Percentage Drivers/Methodology:

# Cost Center Allocation Percentage for 2009

N/A

# Cost Center Allocation Percentage for 2010 N/A

Cost Center Allocation Percentage for 2011 N/A

Cost Center Allocation Percentage for 2012 N/A

Area:	EXTERNAL AFFAIRS & LEGAL
Witness:	Shepherd, Cheryl A
Category:	C. Billed-in from SDG&E
Category-Sub:	<ol> <li>USS Billed_To_CCTR for General Counsel Ext Affairs</li> </ol>
Cost Center:	2200-8928.000 - Billed-in Cost Center for LEGAL & EXTERNAL AFFAIRS

## Forecast Summary:

In 2009 \$(000) "Incurred Costs"										
Forecast Method		Base Forecast			Forecast Adjustments			Adjusted-Forecast		
	<u>2010</u>	<u>2011</u>	<u>2012</u>	<u>2010</u>	<u>2011</u>	<u>2012</u>	<u>2010</u>	<u>2011</u>	<u>2012</u>	
Zero-Based	0	0	0	0	0	0	0	0	0	
Zero-Based	0	0	0	0	0	0	0	0	0	
Zero-Based	0	0	0	0	0	0	0	0	0	
	0	0	0	0	0	0	0	0	0	
Zero-Based	0.0	0.0	0.0	0.0	0.0	0.0	0.0	0.0	0.0	
	Zero-Based Zero-Based Zero-Based	Zero-Based 0 Zero-Based 0 Zero-Based 0 Zero-Based 0 0	2010         2011           Zero-Based         0         0           Zero-Based         0         0           Zero-Based         0         0           Zero-Based         0         0	Method         Base Forecast           2010         2011         2012           Zero-Based         0         0         0           Zero-Based         0         0         0	Image: Method         Base Forecast         Forecast           Zero-Based         0         2011         2012         2010           Zero-Based         0         0         0         0         0           Zero-Based         0         0         0         0         0           Zero-Based         0         0         0         0         0           Zero-Based         0         0         0         0         0	Image: Method         Base Forecast         Forecast Adjustr           Zero-Based         0         2011         2012         2010         2011           Zero-Based         0         0         0         0         0         0           Zero-Based         0 <td< td=""><td>Method         Base Forecast         Forecast Adjustments           2010         2011         2012         2010         2011         2012           Zero-Based         0         0         0         0         0         0         0           Zero-Based         0</td><td>Image: Method         Base Forecast         Forecast Adjustments         Adjust           Zero-Based         0         2011         2012         2010         2011         2012         2010           Zero-Based         0</td><td>Image: Method         Base Forecast         Forecast Adjustments         Adjusted-Forecast           2010         2011         2012         2010         2011         2012         2010         2011         2012         2010         2011         2011         2011         2011         2012         2010         2011         2011         2010         2011         2011         2012         2010         2011         2011         2010         2011         2010         2011         2010         2011         2010         2011         2010         2011         2010         2011         2010         2011         2010         2011         2010         2011         2010         2011         2010         2011         2010         2011         2010         2011         2010         2011         2010         2011         2010         2011         2010         2011         2010         2011         2010         2010         2010         2010         2010         2010         2010         2010         2010         2010         2011         2010         2011         2010         2011         2010         2011         2010         2011         2010         2010         2010         2010         2010         <td< td=""></td<></td></td<>	Method         Base Forecast         Forecast Adjustments           2010         2011         2012         2010         2011         2012           Zero-Based         0         0         0         0         0         0         0           Zero-Based         0	Image: Method         Base Forecast         Forecast Adjustments         Adjust           Zero-Based         0         2011         2012         2010         2011         2012         2010           Zero-Based         0	Image: Method         Base Forecast         Forecast Adjustments         Adjusted-Forecast           2010         2011         2012         2010         2011         2012         2010         2011         2012         2010         2011         2011         2011         2011         2012         2010         2011         2011         2010         2011         2011         2012         2010         2011         2011         2010         2011         2010         2011         2010         2011         2010         2011         2010         2011         2010         2011         2010         2011         2010         2011         2010         2011         2010         2011         2010         2011         2010         2011         2010         2011         2010         2011         2010         2011         2010         2011         2010         2011         2010         2011         2010         2010         2010         2010         2010         2010         2010         2010         2010         2010         2011         2010         2011         2010         2011         2010         2011         2010         2011         2010         2010         2010         2010         2010 <td< td=""></td<>	

## Forecast Adjustment Details:

Year/Expl.	Labor	<u>NLbr</u>	<u>NSE</u>	<u>Total</u>	<u>FTE</u>	<u>Adj_Type</u>
2010 Total	0	0	0	0	0.0	
2011 Total	0	0	0	0	0.0	
2012 Total	0	0	0	0	0.0	

Area:EXTERNAL AFFAIRS & LEGALWitness:Shepherd, Cheryl ACategory:C. Billed-in from SDG&ECategory-Sub:1. USS Billed To CCTR for General Counsel Ext AffairsCost Center:2200-8928.000 - Billed-in Cost Center for LEGAL & EXTERNAL AFFAIRS

#### Determination of Adjusted-Recorded (Incurred Costs):

	2005 (\$000)	2006 (\$000)	2007 (\$000)	2008 (\$000)	2009 (\$000)
Recorded (Nominal \$)*	2000 (4000)	2000 (4000)	2007 (\$000)	2000 (4000)	2000 (0000)
Labor	0	0	0	0	0
Non-Labor	0	0	0	0	0
NSE	0	0	0	0	0
Total	0	0	0	0	0
FTE	0.0	0.0	0.0	0.0	0.0
Adjustments (Nominal \$)					
Labor	0	0	0	0	0
Non-Labor	0	0	0	0	0
NSE	0	0	0	0	0
Total	0	0	0	0	0
FTE	0.0	0.0	0.0	0.0	0.0
Recorded-Adjusted (Non	ninal \$)				
Labor	0	0	0	0	0
Non-Labor	0	0	0	0	0
NSE	0	0	0	0	0
Total	0	0	0	0	0
FTE	0.0	0.0	0.0	0.0	0.0
Vacation & Sick (Nomina	ıl \$)				
Labor	0	0	0	0	0
Non-Labor	0	0	0	0	0
NSE	0	0	0	0	0
Total	0	0	0	0	0
FTE	0.0	0.0	0.0	0.0	0.0
Escalation to 2009\$					
Labor	0	0	0	0	0
Non-Labor	0	0	0	0	0
NSE	0	0	0	0	0
Total	0	0	0	0	0
FTE	0.0	0.0	0.0	0.0	0.0
Recorded-Adjusted (Con	istant 2009\$)				
Labor	0	0	0	0	0
Non-Labor	0	0	0	0	0
NSE	0	0	0	0	0
Total	0	0	0	0	0
FTE	0.0	0.0	0.0	0.0	0.0

\* After company-wide exclusions of Non-GRC costs

\*\* Refer to "Detail of Adjustments to Recorded" page for line item adjustments

Area:EXTERNAL AFFAIRS & LEGALWitness:Shepherd, Cheryl ACategory:C. Billed-in from SDG&ECategory-Sub:1. USS Billed\_To\_CCTR for General Counsel Ext AffairsCost Center:2200-8928.000 - Billed-in Cost Center for LEGAL & EXTERNAL AFFAIRS

## Summary of Adjustments to Recorded:

	In Nominal \$ (000) "Incurred Costs"							
ear	2005	2006	2007	2008	2009			
Labor	0	0	0	0	0			
Non-Labor	0	0	0	0	0			
NSE	0	0	0	0	0			
Total	0	0	0	0	0			
FTE	0.0	0.0	0.0	0.0	0.0			

#### Detail of Adjustments to Recorded:

<u>Year/Expl.</u>	<u>Labor</u>	<u>NLbr</u>	<u>NSE</u>	<u>FTE</u>	<u>Adj Type</u>	From CCtr	RefID
2005 Total	0	0	0	0.0			
2006 Total	0	0	0	0.0			
2007 Total	0	0	0	0.0			
2008 Total	0	0	0	0.0			
2009 Total	0	0	0	0.0			

Area:AGGE - EXTERNAL AFFAIRS & LEGALWitness:Shepherd, Cheryl A

## Appendix A: List of Non-Shared Cost Centers

Cost Center	<u>Sub</u>	Description
2200-2285	000	CUSTOMER OUTREACH STRATEGY MANAGER
2200-2332	000	VP External Affairs & General Counsel
2200-2335	000	PUBLIC RELATIONS-1100-2169
2200-2338	000	INTERNAL COMMUNICATIONS-1100-2170