Company:Southern California Gas Company (U 904 G)Proceeding:2024 General Rate CaseApplication:A.22-05-015Exhibit:SCG-02-R

PREPARED DIRECT TESTIMONY OF

NAIM JONATHAN PERESS

(CHAPTER 1: CLIMATE POLICY)

REVISED

PREPARED DIRECT TESTIMONY OF

MICHELLE SIM

(CHAPTER 2: SUSTAINABILITY POLICY)

BEFORE THE PUBLIC UTILITIES COMMISSION OF THE STATE OF CALIFORNIA



November 2022

TABLE OF CONTENTS

CHAP	TER 1			
I.	INTRODUCTION			
II.	CALI	CALIFORNIA'S CLIMATE POLICY BACKGROUND		
	A.	A. Natural Gas Storage Facilities Support Decarbonization and Changing Energy Demand		
	B.	Pipelir	ne Capacity Helps Meet Decarbonization-Driven Peaks	
	C.		aging the Existing Gas System to Deliver Cleaner Fuels Supports State ponization Goals	
	D.		n Capture, Utilization and Sequestration Reduces GHGs, Mitigates Climate e	
III.	SoCal	Gas'S E	Evolving role in support of the State's decarbonization goals	
	A.	SoCal	Gas Facilitates Economy-Wide GHG Emission Reductions	
		1.	Renewable Natural Gas Initiatives for Clean Molecules	
	B.	Action	s to Further Support and Advance State Climate Policies	
		1.	Carbon Management FEED Study Is an Important Step in Reducing GHG Emissions	
		2.	Public Access to SoCalGas RNG and Hydrogen Fueling Stations Helps Decarbonize Transportation Sector	
		3.	[H2] Hydrogen Home ("Hydrogen Home") Project Advances Residential Clean Fuel Use, Building Decarbonization	
		4.	Biomethane Procurement Reduces Fossil Fuel Use and GHG Emissions 19	
		5.	RNG Infrastructure Development Promotes Biomethane Production and Utilization to Decarbonize the Gas Grid	
		6.	Responsibly Sourced Gas Reduces Methane Emissions	
		7.	Advanced Meter Operations Help Mitigate Customer Emissions	
		8.	Hydrogen Blending Roadmap Advances Clean Fuel Use and Decarbonizes Gas Grid	
		9.	Clean Fuels Transportation Program Helps Decarbonize the Sector Accounting for Nearly Half of the State's GHG Emissions	
		10.	Clean Fuel Power Generation Program Promotes Clean Technology Adoption	
IV.	CONC	CLUSIO	N	
V.	WITNESS QUALIFICATIONS			

CHAPTER 2

I.	INTRODUCTION		
II.	SOCA	LGAS'S SUSTAINABILITY STRATEGY OVERVIEW	. 2
	A.	Sustainability Strategy Background	. 3
	B.	Sustainability Transparency and Accountability	. 3
	C.	Five Sustainability Focus Areas	. 3
III.	Accele	erating the transition to clean energy	. 4
	A.	Near-Term Decarbonation Strategies	. 5
	В.	Long-term Decarbonization Strategies: Adapting the Gas System to Support the Energy Transition.	
IV.	Protec	ting the climate and improving air quality	10
	A.	SoCalGas's Net Zero Goal	11
	B.	Operating and Supporting Clean Fleets	12
	C.	Operating Zero Net Energy Buildings	14
	D.	Reducing GHG Emissions in Pipeline Operations	15
V.	Increas	sing clean energy access and affordability	16
	A.	Access to Clean Energy	17
	B.	Supporting Energy Affordability	18
VI.	Advan	cing a diverse, equitable, and inclusive culture	20
	A.	DEI in the Workplace	21
	B.	DEI in Communities	22
VII.	Achiev	ving world-class safety	23
VIII.	WITNESS AREA ALIGNMENT WITH SUSTAINABILITY PRIORITIES		
IX.	CONCLUSION		
X.	WITNESS QUALIFICATIONS		

APPENDICES

Appendix A – Glossary of Terms	NJP-A-1
Appendix B – ASPIRE 2045	NJP-B-1
Appendix C – The Role of Clean Fuels and Gas Infrastructure in Achieving Net Zero Climate Goals – October 2021	NJP-C-1
Revision Log	Log-1

CHAPTER 1

PREPARED DIRECT TESTIMONY OF

NAIM JONATHAN PERESS

(CLIMATE POLICY)

2

3

4

5

6

7

8

9

10

11

12

13

14

15

16

17

18

19

20

21

22

23

24

25

26

27

28

29

I. INTRODUCTION

My name is Naim Jonathan Peress, and I am the Senior Director of Business Strategy & Energy Policy for Southern California Gas Company (SoCalGas or the Company). My testimony supplements and further elaborates on the testimony of Maryam Brown. It describes SoCalGas's commitment to support and advance the State's climate policy goals.

I will point to various activities included in SoCalGas's 2024 General Rate Case (GRC) Application, sponsored by other witnesses, that reflect and support SoCalGas's strong commitment to the State's climate policy goals. My testimony also discusses several ongoing and planned activities reflecting the key role the gas grid plays as a facilitator of greenhouse gas (GHG) emissions reductions, including activities to assist utility customers (gas users) in achieving GHG reductions, and activities for consideration by state emissions regulators as they plan for levels of achievable emissions reductions. SoCalGas proposes a portfolio of activities and programs that support the State's decarbonization goals.

While direct forecasted costs that support the State's climate policy goals will be discussed in other witness's testimony and workpapers, this testimony holistically discusses SoCalGas's overall strategy to support these goals via the activities being conducted by the different business units across SoCalGas. As a result, my testimony thereby identifies the State's climate policy goals as a major component of SoCalGas's 2024 GRC.

California has set a goal of carbon neutrality by 2045 as it accelerates its response to climate change. SoCalGas and other state utilities play an essential role in the collective effort to address climate change challenges and to achieve California's carbon neutrality goals. In line with the need for action and progress, in 2021, SoCalGas established a goal to achieve net-zero carbon emissions by 2045 for Scope 1, 2, and 3 emissions, aligned with the State's climate goals. SoCalGas defines these scope emissions as follows:

- Scope 1 Direct GHG emissions from sources SoCalGas controls, for example, Company vehicles, Company facilities' combustion equipment, the natural gas transmission and distribution systems;
 - transmission and distribution systems; Scope 2 – Indirect GHG emissions associated with the generation of purchased electricity consumed by SoCalGas; and

1	• Scope 3 – Indirect GHG emissions from others that are the result of SoCalGas's				
2	business activities, primarily from gas utility customers' decisions to acquire and				
3	combust natural gas, which as a common carrier, SoCalGas delivers.				
4	SoCalGas further defines several terms regarding clean fuels that are used in my				
5	testimony and throughout the Application, as follows ¹ :				
6	• "Clean Fuels" are defined as alternative fuels that have a net zero carbon				
7	footprint. Hydrogen, biogas, synthetic natural gas, biofuels, and several synthetic				
8	gaseous and liquid fuels fall in that category, as long as their production process				
9	and their end use do not lead to net-positive carbon dioxide emissions.				
10	• "Carbon-neutral hydrogen" is defined as hydrogen produced with a net-zero				
11	carbon footprint. "Green hydrogen" is considered carbon neutral as it is produced				
12	through electrolysis from renewable electricity, a process that splits water into				
13	hydrogen and oxygen molecules through the passage of electric current and				
14	produces no CO2 emissions.				
15	• "Biogas" is comprised of non-fossil methane molecules, and can be produced				
16	from different feedstocks, including waste gases (such as those emitted from				
17	landfills, wastewater treatment plants, and dairy farms), and wet biomass (such as				
18	algae or forest residue). Biogas is also frequently referred to as Renewable				
19	Natural Gas or RNG.				
20	• "Synthetic natural gas" can be produced by combining hydrogen and CO2				
21	captured from any carbon emitting process, in a process called methanation. As				
22	long as the hydrogen is carbon neutral and the captured carbon is from the				
23	atmosphere (via biomass or direct air capture), the produced natural gas is carbon				
24	neutral since its combustion returns the previously captured carbon to the				
25	atmosphere with no net increase in CO2 concentrations.				

¹ SoCalGas, The Role of Clean Fuels and Gas Infrastructure in Achieving California's Net Zero Climate Goal (October 2021) at 14-15, *available at:* <u>https://www.socalgas.com/sites/default/files/2021-10/Roles_Clean_Fuels_Full_Report.pdf</u>.

1	• "Biofuels" are fuels produced from biomass and could be gaseous or liquid,		
2	although most common biofuels are liquid, such as bioethanol and biodiesel.		
3	Their carbon footprint may vary widely depending on upstream emissions but can		
4	even be carbon negative.		
5	• "Synthetic liquid fuels" can be produced through clean routes by using carbon		
6	neutral hydrogen and combining it with net-neutral CO2 in processes that result in		
7	longer hydrocarbon chains. Fischer-Tropsch is one common synthesis method.		
8	My testimony will focus on the role of the gas grid as a facilitator of, and proposed		
9	actions that will address, energy systemwide decarbonization.		
10	II. CALIFORNIA'S CLIMATE POLICY BACKGROUND		
11	California leads the nation in addressing climate change. The State is increasingly		
12	focused on the imperative to reduce GHG emissions and transition away from reliance on		
13	traditional natural gas. This focus is evidenced by an ambitious and growing body of legislation		
14	and policies aimed at achieving carbon neutrality.		
15	These include, but are not limited to:		
16 17 18 19	• Assembly Bill (AB) 32, Global Warming Solutions Act (Pavley, Nunez, 2006), which, among other things, requires reducing GHG emissions to1990 levels by 2020, representing approximately a 30% reduction statewide;		
20 21 22 23 24 25 26 27 28 29 30 31 32 33	 Senate Bill (SB) 350, Clean Energy & Pollution Reduction Act (De León, 2015), which, among other things, increased California's renewable electricity procurement goal from 33% by 2020 to 50% by 2030. The bill also doubled the energy efficiency savings in electricity and natural gas final end uses of retail customers through energy efficiency and conservation; SB 1383, Short-lived climate pollutants: methane emissions: dairy and livestock: organic waste: landfills (Lara, 2016), which, among other things, established methane emissions reduction targets to reduce emissions of short-lived climate pollutants ("SLCPs") in California, and established targets for reducing organic waste in landfills. The bill further requires the CPUC to direct gas corporations to implement at least five dairy biomethane pilot projects to demonstrate interconnection with the common carrier pipeline system; 		

1	• SB 32, California Global Warming Solutions Act (Pavley, 2016), which,		
2 3	among other things, expanded on AB 32 to require statewide GHG emissions 40% below 1990 levels by 2030;		
4	40/0 below 1//0 levels by 2000,		
5	• SB 100, California Renewables Portfolio Standard Program (De León, 2018),		
6	which, among other things, requires that renewable energy and zero-carbon		
7	resources supply 100% of the electric retail sales to end-use customers by 2045;		
8 9	• Executive Order B-55-18 to Achieve Carbon Neutrality (former Governor		
10	Brown, 2018), which dramatically expanded the State's GHG emission reduction		
11	goal by calling for a carbon-neutral California economy by 2045;		
12			
13 14	• AB 3232, Zero-emissions buildings and sources of heat energy (Friedman, 2018), which, among other things, requires reducing GHG emissions from		
15	California's residential and commercial buildings by 40% below 1990 levels by		
16	2030; and		
17			
18 19	• SB 1440, Biomethane procurement (Hueso, 2018), which, among other things, required the CPUC to consider adopting biomethane procurement targets or goals		
20	for each gas corporation so each gas corporation procures a proportionate share of		
21	biomethane annually.		
22	California's increasingly convergent and interdependent energy System requires a capable		
23	natural gas system to achieve the state's decarbonization goals. Achieving California's ambitious		
24	carbon neutrality goals requires solving a complex challenge: how to boost renewable energy		
25	penetration while simultaneously decarbonizing hard-to-abate sectors like heavy industry and		
26	transportation, all while operating a resilient, affordable energy system as the overall electric		
27	load continues to increase. A modern, flexible, reliable, and resilient energy system is critical to		
28	solving this challenge.		
29	California's energy system is complicated and is becoming increasingly convergent and		
30	interdependent, such that a capable gas system is necessary to decarbonization and reliability,		
31	including electric reliability. The ongoing integration of unprecedented levels of variable		
32	renewable energy adds significant volatility to energy availability. In fact, advancement of		
33	renewable resources has changed the way electricity is generated and driven increased "inter-		

dependencies between gas and electric systems."² According to the California Energy Commission (CEC):

There are critical interdependencies between electricity and gas system reliability in the state. Gas-fired generation has long been an integral part of the electricity system, providing baseload power, load following, and reliability. It has also served as the backstop during drought conditions that reduce the availability of in-state hydro generation, as well as imports of hydro from the Pacific Northwest and Southwest regions. The role of gas generation in the electricity system is shifting with the addition of large amounts of renewable generation, primarily solar and wind. Gas generators not only ensure reliability but are key enablers of increasing amounts of renewable resources, which are the primary source of greenhouse gas (GHG) emission reductions from electrification of residential and commercial buildings and electric vehicles to decarbonize the transportation sector.³

In 2020, most peak hour gas deliveries from SoCalGas's system were to serve dispatchable electric generators (DEGs) and electric system ramping needs; these deliveries were far greater than the peak hour deliveries to serve core customer thermal loads. "For example, of the 77 hours in 2020 when SoCalGas deliveries to either core customers or electric generators exceeded 100,000 Dekatherms/hour (Dths/hr) (equivalent to approximately 2.4 billion cubic feet/day (bcf/d) of capacity), 62 hours were to serve electric generators, while only 15 hours served core customers."⁴

While annual DEG gas demand is projected to decrease and may become less frequently called for by customers in the future, it is needed quickly and in large quantities when called upon. This requires the infrastructure that allows for gas to be available in the right amounts and

⁴ *Id*. at 31.

See CEC, "Overview of California Gas Reliability Issues", presented at the IEPR Joint Agency Workshop on Summer 2021 Reliability, Session 3: Gas Reliability Issues and Polar Vortex, available at: <u>https://www.energy.ca.gov/event/workshop/2021-07/iepr-joint-agency-workshop-summer-2021-electric-and-natural-gas-0</u>.

³ California Energy Commission, Final 2021 Integrated Energy Policy Report Volume III: Decarbonizing the State's Gas System (March 2022) at 24 (Ch. 2: Gas and Electric Interdependencies), *available at:* <u>https://www.energy.ca.gov/data-reports/reports/integrated-energy-policy-report/2021-integrated-energy-policy-report.</u>

locations when electric generators ramp up, and it requires a capable flexible gas system to manage downswings when the DEGs shut off and the DEGs' draw of natural gas subsides.

1

2

A. Natural Gas Storage Facilities Support Decarbonization and Changing Energy Demand

Southern California natural gas storage facilities are particularly valuable in responding to hour-to-hour changing demand and large swings in demand for natural gas that occur within a single day, regardless of whether those large swings are upward or downward. The California Council of Science and Technology's (CCST)⁵ "Technical Report on the Long-Term Viability of Underground Natural Gas Storage in California" (CCST Report) recognized this important point. The CCST noted that "[s]torage provides intraday balancing to support hourly changes in demand that the receipt point pipelines cannot accommodate. This service is essential in allowing the flexible use of gas-fired electricity generators to back up renewable generation."6 When DEG is needed during peak demand conditions (hours and/or days), ratable pipeline deliveries are expected to increase (e.g., flowing supplies are assumed to increase). During these high demand conditions, pipeline supplies and injection and withdrawals from storage are instrumental in supporting energy demand. When intermittent resources like solar and wind resume generation, DEG is quickly displaced. Storage absorbs gas which needs a place to go as weather-dependent renewable output increases, and supplies gas as renewable output wanes and gas is needed to maintain reliability in effect, enabling renewable resource deployment and facilitating energy system decarbonization.

B. Pipeline Capacity Helps Meet Decarbonization-Driven Peaks

High pressure and high-volume pipeline capacity (including but not limited to the Backbone Transportation System, or BTS) also provide a critical role to support the reliability of the electric grid, particularly as electricity demand increases as additional energy demand is

⁵ The CCST is a nonpartisan, nonprofit organization that responds to the Governor, the Legislature, and other state entities who request independent and impartial assessments of public policy issues affected the State of California.

⁶ CCST, Long-Term Viability of Underground Natural Gas Storage in California (January 18, 2018) at 494 (Ch. 2), available at <u>https://ccst.us/wp-content/uploads/Full-Technical-Report-v2_max.pdf</u> and <u>https://ccst.us/reports/long-term-viability-of-underground-natural-gas-storage-in-california-anindependent-review-of-scientific-and-technical-information/.</u>

electrified, and expanding electric capacity is wind, solar, and batteries. This decarbonizationdriven trendline is likewise evolving the role of the high-pressure transmission system, as its capabilities are relied upon to provide high just-in-time volumes of fuel to power generators. Based on economywide modeling, we can expect to see declines in annual natural gas throughput and demand, while concurrently, peak hourly and daily use of natural gas is increasing, a dynamic which has been addressed before the CPUC by experts such as Arne Olson of Energy and Environmental Economics.⁷ Likewise, in the 2021 Integrated Energy Policy Report (IEPR), the CEC recognized that the functions of and services from the gas grid are increasingly weighted towards electric reliability as decarbonization measures are deployed – over time as much or more so than the gas grid's role in supporting thermal needs of core customers.

In sum, a capable high pressure transmission system is necessary to continue and expand various decarbonization measures to ensure that there is the necessary capability for delivery of fuel to serve ever increasing intraday demand swings and peak hourly demand brought about by renewable deployment and electrification. This ongoing and expanding dynamic system supports the need to restore necessary BTS capacity⁸ and deploy the infrastructure to serve evolving climate policy driven energy system demands.

C. Leveraging the Existing Gas System to Deliver Cleaner Fuels Supports State Decarbonization Goals

The gas system currently transports and delivers fuel relied upon by millions of residential and commercial customers. In order to support the State's decarbonization goals, the gas grid will be used to transport cleaner energy with decreasing carbon intensity commensurate

⁷ Dr. Arne Olson, presentation at July 21, 2020 CPUC Workshop, Rulemaking (R.) 20-01-007: Order Instituting Rulemaking to Establish Policies, Processes, and Rules to Ensure Safe and Reliable Gas Systems in California and Perform Long-Term Gas System Planning.

⁸ SoCalGas is working diligently to restore its backbone transportation system back to full capacity to maintain a resilient and affordable energy system. Over the past few years SoCalGas's backbone capacity has not been 100% available due extended maintenance outages. SoCalGas is committed to resolve these outages during the rate case term as projects implemented under the Pipeline Safety Enhancement Plan (PSEP) and Transmission Integrity Maintenance Program (TIMP) are completed. For more information, please refer to the Gas Transmission Operations and Construction Testimony of Rick Chiapa, Steve Hruby, and Aaron Bell (Exhibit (Ex.) SCG-06).

with the State's climate policies. For example, gas utility infrastructure could act as the transport mechanism for cleaner fuels such as RNG, as well as green hydrogen (hydrogen produced via electrolysis powered by renewable energy) blended with natural gas. The gas grid can thus enable even broader resiliency and reliability services for the energy system in high renewable scenarios. Such lower carbon fuels and electric sector demand and supply integration would provide further flexibility to energy system operations for achieving a decarbonized end state.

D. Carbon Capture, Utilization and Sequestration Reduces GHGs, Mitigates Climate Change

According to the California Air Resources Board (CARB), "Carbon capture and sequestration (CCS) is an important strategy to reduce greenhouse gas (GHG) emissions and mitigate climate change." In fact, "[s]tudies by the Intergovernmental Panel on Climate Change (IPCC) and the California Council on Science and Technology (CCST) have shown that CCS has the potential to reduce carbon emissions by millions of metric tons, and may be an integral part of meeting California's long term climate goals."⁹

SoCalGas's system and expertise can contribute greatly to carbon capture utilization and sequestration (CCUS) deployment, linking sources of CO2 emissions (thermal generation, industry, direct air capture) to consumers or sinks of CO2 (synthetic fuels production facilities and storage sites) to further support California's carbon neutrality goal. Utility rights-of-way can be leveraged for dedicated CO2 pipelines. Moreover, SoCalGas's skilled workforce has expertise relevant to CCUS, including pipeline workers, technicians, welders, chemical engineers, geologists, and other employees with related operational and construction skills. Thus, existing jobs could be preserved in service of decarbonization.

As evidenced by the foregoing, a flexible, resilient, and capable gas system is necessary for widespread renewable deployment and achieving decarbonization goals.

⁹ California Air Resources Board, Carbon Capture & Sequestration, available at: <u>https://ww2.arb.ca.gov/our-work/programs/carbon-capture-sequestration/about.</u>

8

9

10

11

12

13

14

15

16

17

18

19

20

21

22

23

24

25

26

27

III. SOCALGAS'S EVOLVING ROLE IN SUPPORT OF THE STATE'S DECARBONIZATION GOALS

Given the critical role of the Company and its infrastructure in helping achieve State climate goals, SoCalGas has embarked upon several initiatives that demonstrate its commitment to work across its service territory as a carbon reduction, management, and mitigation company.

In March 2021, SoCalGas announced its goal to achieve net-zero GHG emissions in its operations and delivery of energy by 2045. This commitment made SoCalGas the largest gas distribution utility in North America to set a net-zero target including Scope 1, 2, and 3 GHG emissions, which would eliminate its own direct emissions and those generated by customers' energy delivered by SoCalGas' energy infrastructure.

In October 2021, SoCalGas released an economy-wide technical analysis underscoring the essential role that clean fuels like hydrogen and renewable natural gas will play in a carbonneutral California. "The Role of Clean Fuels and Gas Infrastructure in Achieving California's Net Zero Climate Goal"¹⁰ examines the complexity of reaching 100 percent net-zero emissions in California by 2045 and, for the first time, offers detailed solutions that include the clean fuels infrastructure needed to support and accelerate decarbonization efforts. The analysis supports existing state climate and energy policies, including resilient and reliable electrification, and provides solutions for the hard-to-abate transportation and industrial sectors.

In January 2022, SoCalGas released its *ASPIRE 2045 Sustainability Strategy*¹¹, a broader environmental, social, governance (ESG) strategy building on its March 2021 goal to achieve net-zero GHG emissions by 2045 and continuing to support the Company's mission to build the cleanest, safest, and most innovative energy company in America (the Sustainability Strategy). The Sustainability Strategy reflects SoCalGas's focus on embedding sustainable business practices across its business units. As detailed in the direct testimony of Michelle M. Sim, which follows as Chapter 2 of this testimony, SoCalGas's five sustainability focus areas are (1) accelerating the transition to clean energy, (2) protecting the climate and improving air quality in our communities, (3) increasing clean energy access and affordability, (4) advancing a diverse,

¹⁰ SoCalGas, *The Role of Clean Fuels and Gas Infrastructure in Achieving California's Net Zero Climate Goal* (October 2021), *available at:* <u>https://www.socalgas.com/sites/default/files/2021-10/Roles_Clean_Fuels_Full_Report.pdf</u>.

¹¹ See Appendix B.

equitable, and inclusive culture, and (5) achieving world-class safety. This holistic approach
 supports SoCalGas's aspiration of achieving net-zero GHG emissions by 2045 while further
 advancing California's climate goals, in alignment with some of the United Nations Sustainable
 Development Goals.¹²

A.

SoCalGas Facilitates Economy-Wide GHG Emission Reductions

Consistent with SoCalGas's initiatives, our fundamental role to advance the public interest, and in response to growing calls for more actionable progress, SoCalGas has been developing and implementing various approaches to facilitate economy-wide GHG emission reductions.

1. Renewable Natural Gas Initiatives for Clean Molecules

In March 2019, SoCalGas announced a plan to replace 20 percent of the Company's core customers' traditional natural gas supply with Renewable Natural Gas (RNG) from organic waste streams by 2030.¹³ Clean molecules like RNG will play a critical role in enabling the State to reach net-zero GHG emissions by 2045. To kickstart the plan, the Company pursued CPUC authority to implement an RNG procurement program, with a goal of replacing five percent of its core customer natural gas supply with RNG by the end of 2022.¹⁴ In addition, the Company filed a request with the CPUC to allow its customers to purchase renewable natural gas for their homes.¹⁵ To date, SoCalGas has successfully facilitated RNG production at four SB 1383 Dairy Farm pilots in the San Joaquin Valley. These Dairy Farm pilots are an investment in reducing GHG emissions in California by capturing methane that historically would be released into the

¹³ Sempra, SoCalGas Announces Vision to Be Cleanest Natural Gas Utility in North America (March 6, 2019) available at: <u>https://sempra.mediaroom.com/index.php?s=19080&item=137611</u> or Cision PR Newswire, available at: <u>https://www.prnewswire.com/news-releases/socalgas-announces-vision-to-be-cleanest-natural-gas-utility-in-north-america-300807922.html</u>. or https://www.prnewswire.com/news-releases/socalgas-announces-vision-to-be-cleanest-natural-gas-utility-in-north-america-300807922.html¹³ <u>https://sempra.mediaroom.com/index.php?s=19080&item=137611</u> or https://www.prnewswire.com/news-releases/socalgas-announces-vision-to-be-cleanest-natural-gas-utility-in-north-america-300807922.html¹³ <u>https://sempra.mediaroom.com/index.php?s=19080&item=137611</u> or https://www.prnewswire.com/news-releases/socalgas-announces-vision-to-be-cleanest-natural-gas-utility-in-north-america-300807922.html

¹⁴ Id. <u>https://www.prnewswire.com/news-releases/socalgas-announces-vision-to-be-cleanest-natural-gas-utility-in-north-america-300807922.html</u>

¹² See United Nations–Department of Economic and Social Affairs–Sustainable Development, *The 17 Goals, available at:* <u>https://sdgs.un.org/goals</u>.

¹⁵ A.19-02-015 SoCalGas & SDG&E's Opt-In Renewable Natural Gas Tariff.

atmosphere. And SoCalGas added four more Dairy Farm producers since the completion of SB1383 Dairy Farm pilot sites, totaling eight operational dairy farm producer sites.

In February 2022, the CPUC issued an order establishing state-wide RNG procurement requirements amounting to 17.6 BCF in 2025 and 72 BCF in 2030, comprising 12.2% of annual bundled core customer demand in 2030. The CPUC decision implements Senate Bill 1440 and finds that substituting RNG for traditional gas, at those levels, is necessary to meet the State's methane emission reduction goals as codified in Senate Bill 1383. SoCalGas's Gas Acquisition Department plans to purchase biomethane for its retail core customers, consistent with procurement targets established by the CPUC. Doing so will help customers manage short-lived climate pollutant (SLCP) emissions. It will further expand California's renewable resources portfolio and support renewable electric generation.

a. Hydrogen Initiatives Can Help Displace Traditional Fossil Natural Gas

SoCalGas is also pursuing a program to blend hydrogen into the gas grid to displace traditional natural gas and to reduce GHG emissions. Blending hydrogen into the gas grid reduces the carbon intensity of the energy delivered to customers. SoCalGas and San Diego Gas and Electric (SDG&E), along with Pacific Gas and Electric (PG&E) and Southwest Gas Corporation, proposed a Hydrogen Blending Demonstration Program to begin blending hydrogen at lower levels in isolated sections of the gas grid, similar to international demonstrations that have blended hydrogen at less than 20 percent.

Through the Hydrogen Blending Demonstration Program, SoCalGas, SDG&E, PG&E, and Southwest Gas filed Application (A.) 20-11-004 with the CPUC to authorize the development and implementation of a hydrogen injection standard for California to accelerate innovative clean energy solutions consistent with California's decarbonization goals.¹⁶

Among several projects to advance hydrogen to scale, SoCalGas is engaging in a partnership with Bloom Energy, a fuel cell and microgrid solutions provider based in San Jose, California, on a new project to showcase the future of the hydrogen economy and technologies

¹⁶ See A.20-11-004 – Joint Utility Preliminary Hydrogen Injection Standard Application, available at: <u>https://www.socalgas.com/regulatory/a20-11-004</u>.

needed to help California reach carbon neutrality. The project will generate and then blend
hydrogen into the existing natural gas network at California Institute of Technology (Caltech) in
Pasadena. It is intended to pilot a prospective approach for how existing gas infrastructure can
be decarbonized. Bloom Energy's solid oxide, high temperature electrolyzer will generate
hydrogen, which will then be injected into Caltech's natural gas infrastructure. The resulting ten
percent hydrogen blend will be converted into electricity without combustion through existing
Bloom Energy fuel cells downstream of the SoCalGas meter, producing electricity for a portion
of the university.

1

2

3

4

5

6

7

8

9

10

11

12

13

14

15

16

17

18

19

20

21

22

23

24

25

26

27

28

29

30

For purposes of this project, the electrolyzer is designed to generate hydrogen from grid electricity. However, it is capable of producing green hydrogen from 100 percent renewable electricity. If widely adopted, the electrolyzer and fuel cell combination could enable long duration clean energy storage and low carbon distributed power generation through the gas network for businesses, residential neighborhoods, and dense urban areas. When configured as a microgrid, it could also provide resilient power when and where energy is needed most, protecting businesses, campuses, or neighborhoods from widespread power outages.

Likewise, and as another example, SoCalGas is supporting multiple demonstration projects in an effort to decarbonize California's transportation sector by accelerating the adoption and commercialization of steam methane reforming (SMR) technology. SoCalGas, along with various partners, will be deploying a Linde HydroPrime skid mounted SMR reactor for the first time in the Americas. This partnership will demonstrate the use of commercial SMR technology with RNG feedstock to produce hydrogen for hydrogen refueling operations at a northern California facility.

SoCalGas also provides funding and technical support for the development of a highly efficient, rapidly deployable, and modularizable skid mounted SMR reactor produced by Solar Thermochemical Advanced Reactor Systems (STARS), where the reactor uses electricity to produce heat and achieve thermochemical SMR through induction. These units can use renewable electricity and RNG to produce green hydrogen. These reactors will be deployed in an on-site demonstration in the Coachella Valley in Southern California, where they will support storage and fueling operations for a small fleet of hydrogen-powered buses. The estimated timeframe for operation for these two projects is mid- to late-2022. In February 2022, SoCalGas proposed the development of what would be the nation's largest green hydrogen energy infrastructure system, the Angeles Link, to deliver clean, reliable energy to the Los Angeles region to further two related State clean energy policy objectives.¹⁷ First, the Angeles Link would advance the State's decarbonization and clean air goals by bringing green hydrogen into the Los Angeles Basin to support current and future green hydrogen end users, including hard-to-electrify industries, electric generation and the heavy-duty transportation sector. Second, the Angeles Link would decrease demand for natural gas, diesel, and other fossil fuels in the Los Angeles Basin to help accelerate California's and the achievement of the region's climate and clean air goals.

10 11

12

13

14

15

16

17

18

19

20

21

22

23

24

1

2

3

4

5

6

7

8

9

b. Clean Transportation Initiatives Lower GHG Emissions

As part of SoCalGas's efforts to help the State reach its climate goals, the Company is actively working to advance clean transportation. The transportation sector is the largest source of GHG emissions in California.¹⁸ SoCalGas has worked with fleet owners to secure millions of dollars in incentive funding for the replacement of diesel trucks with cleaner, near-zero emissions natural gas trucks. SoCalGas also provides public access to 16 of our 31 refueling stations, which dispense 100% RNG. In 2021, these stations dispensed over 3.4 million gasoline gallon equivalents of RNG.¹⁹

In addition, the Company is currently working with the SunLine Transit Agency to test new technology that will produce hydrogen from RNG at SunLine's hydrogen fueling station in Thousand Palms, California. The research project will produce hydrogen to fuel SunLine's fleet of 21 hydrogen fuel cell electric buses. At the same time, SoCalGas is actively engaged in a partnership with Netherlands-based HyET Hydrogen on technology that could transform hydrogen distribution and enable the rapid expansion of hydrogen fueling stations for hydrogen fuel cell electric vehicles (HFCEVs).

¹⁷ As described and explained in the Angeles Link Application (A.22-02-007), costs related to that Application and the work included therein are not being sought in this GRC.

¹⁸ California Air Resources Board, California Greenhouse Gas Emissions for 2000 to 2019 - Trends of Emissions and Other Indicators (July 28, 2021) at 8, available at: https://ww2.arb.ca.gov/sites/default/files/classic/cc/ca_ghg_inventory_trends_2000-2019.pdf.

¹⁹ Volumetric data gathered from public access station credit card transaction database.

In its own operations, the Company is incorporating more alternative fuel fleet vehicles that use electricity and lower carbon fuels. SoCalGas took delivery of 50 Toyota Mirai HFCEVs earlier this year, making SoCalGas among the first in the nation to transition its over-the-road fleet with hydrogen-powered vehicles. With the addition of these HFCEVs, a third of SoCalGas's over-the-road fleet currently operates on clean fuels.²⁰ And the Company is on track to achieve its over-the-road vehicle fleet goal of 50% alternative-fueled by 2025 and 100% zeroemissions by 2035.²¹

c. Exploring and Advancing Building Decarbonization

SoCalGas is also investing resources to explore opportunities for building decarbonization through electrification. The Company is participating in a community-level multi-disciplinary analytical effort to assess the practicalities of building electrification and to identify locations in Southern California where decommissioning portions of the natural gas system can potentially occur in a just, equitable, and cost-effective way, led by the RAND Corporation. Other participants include the Gas Technology Institute (GTI), and Los Angeles Regional Collaborative for Climate Action and Sustainability (LARC), City of Long Beach Energy Resources Department, and Southern California Edison (SCE). The project will pull together detailed data of the gas system along with socioeconomic data for candidate communities to evaluate different decommissioning sites and approaches.

B. Actions to Further Support and Advance State Climate Policies

Due to the urgency to reduce GHG emissions impacting climate change, SoCalGas's GRC application includes actions and investments across multiple witness areas that reduce Scope 3 GHG emissions in support of the State's decarbonization policies. Below is a table that summarizes these actions and investments as well as the climate policies they support. Each noted testimony area provides further detail regarding the actions and investments.

1

2

²⁰ SoCalGas, *New Clean Vehicles Roll out of SoCalGas Bases* (January 21, 2022), *available at:* <u>https://newsroom.socalgas.com/stories/new-clean-vehicles-roll-out-of-socalgas-bases</u>.

²¹ SoCalGas, ASPIRE 2045 - Sustainability and Climate Commitment to Net Zero (March 2021) at 9 (Propelling Towards the Future), available at: <u>https://www.socalgas.com/sites/default/files/2021-03/SoCalGas_Climate_Commitment.pdf</u>.

Table NP-1.

Cross-Departmental Policy Alignment

Ac	tion/ Investment	Climate Policy Support	Testimony Area TY 2024	Witness
1.	Carbon Management FEED Study	Supports GHG emissions reductions, consistent with SB 100, Executive Order B-55-18	Clean Energy Innovations	Armando Infanzon
2.	Public Access to SoCalGas RNG and Hydrogen Fueling Stations	Directly reduces GHG and short-lived climate pollutant emissions from the hard-to-abate transportation sector; supports SB 1383, SB 32, Executive Order B-55-18	Real Estate & Facility Operations; Clean Energy Innovations	Brenton K. Guy; Armando Infanzon
3.	[H2] Hydrogen Home Project	Supports residential GHG emission reductions; supports and advances AB 3232, SB 32, Executive Order B- 55-18	Clean Energy Innovations; Real Estate & Facility Operations	Armando Infanzon; Brenton K. Guy
4.	Biomethane Procurement	Directly reduces GHG emissions; enhances renewable energy portfolio; supports SB 1383, SB 1440, SB 32, AB 3232, Executive Order B-55-18	Procurement	Martin F. Lazarus

Ac	tion/ Investment	Climate Policy Support	Testimony Area TY 2024	Witness
5.	RNG Infrastructure Development	Directly reduces GHG emissions; enhances renewable energy portfolio; supports renewable electric generation; supports SB 1383, SB 32, AB 3232, Executive Order B- 55-18	Clean Energy Innovations; Customer Services – Information	Armando Infanzon; Brian C. Prusnek
6.	Responsibly Sourced Gas	Supports GHG emission reductions from gas supply chain	Procurement	Martin F. Lazarus
7.	Advanced Meter Operations	Supports GHG emissions reductions from customer- owned pipelines and equipment; supports SB 32, AB 3232, SB 1383	Customer Services – Field and Advanced Meter Operations	Daniel J. Rendler
8.	Hydrogen Blending Roadmap	Reduces GHG emissions in alignment with SB 32 and Executive Order B-55-18	Gas Engineering	Maria T. Martinez
9.	Clean Fuels Transportation Program	Supports customer adoption and use of zero/low emission fuels, consistent with SB 32, SB 1383, SB 1440, Executive Order B-55-18	Clean Energy Innovations; Customer Services – Information	Armando Infanzon; Brian C. Prusnek

Action/ Investment	Climate Policy Support	Testimony Area TY 2024	Witness
10. Clean Fuel	Supports customer	Clean Energy	Armando Infanzon
Power	adoption and use of	Innovations	
Generation	low carbon power		
Program	generation in		
	alignment with SB		
	32, SB 100,		
	Executive Order B-		
	55-18		

The following is a high-level overview of each action summarized in the above table, along with an explanation of how each action supports and advances the State's climate goals.

1

2

3

4

5

6

7

8

9

10

11

12

13

14

15

16

17

18

19

1. Carbon Management FEED Study Is an Important Step in Reducing GHG Emissions

California is home to numerous industries – chemicals, transportation fuels, steel, cement, plastics, and rubber products, to name a few – that are vital to the economy. In the aggregate, they contribute as much as roughly 21% of the State's total GHG emissions.²²- Many of these industries are heat-intensive and have yet to see energy options that can help them transition to a decarbonized future. Carbon management strategies can help decarbonize the industrial sector as California advances towards its net zero 2045 goal. As noted earlier in my testimony, CARB, IPCC and CCST, among others, recognize the value of carbon management in reducing GHG emissions and mitigating climate change. Consequently, SoCalGas's Clean Energy Innovations Department proposes to conduct a front-end engineering and design (FEED) study of a CO2 pipeline connecting a regional network of high thermal load, hard-to-electrify CO2 emitters to a region of geologic CO2 sinks to serve customer needs within its service territory. This carbon management study is an important step in advancing decarbonization and supports SB 100, which noted CCUS as an emerging technology to reduce GHGs, as well as the 2045 carbon neutrality goal of Executive Order B-55-18. For additional details regarding this proposal, please see the Clean Energy Innovations testimony of Mr. Infanzon (Ex. SCG-12).

²² California Air Resources Board, California Greenhouse Gas Emissions for 2000 to 2019 - Trends of Emissions and Other Indicators (July 28, 2021) at 8, available at: https://ww2.arb.ca.gov/sites/default/files/classic/cc/ca_ghg_inventory_trends_2000-2019.pdf.

2. Public Access to SoCalGas RNG and Hydrogen Fueling Stations **Helps Decarbonize Transportation Sector**

SoCalGas is requesting funds to help accelerate the energy transition and increase the public's clean energy access through sustained support for alternative transportation fueling infrastructure. Presently, SoCalGas operates 31 RNG refueling stations, 16 of which serve the public in fueling lower emitting compressed natural gas (CNG) powered fleets and private vehicles.

In addition to continuing to provide public access to these RNG stations, SoCalGas will evaluate expanding their functionality to provide hydrogen refueling services and a compact pipeline network connecting those refueling stations with local small-scale production facilities. The first hydrogen refueling station is planned at Pico Rivera due to the central location that will be available for public access and the high number of fleet vehicles assigned to the facility and surrounding Company facilities.

Reducing carbon intensity across all economic sectors is foundational to achieving net zero GHG goals. According to CARB, on-road passenger vehicles are responsible for more than 70 percent of the transportation sector GHG emissions inventory.²³ Clean transportation fuel use supports California's regional and State GHG and air quality emission reduction goals. For example, Executive Order B-48-18 recognized the importance of hydrogen fueling infrastructure to advance zero-emission vehicles.²⁴ Similarly, RNG produced from methane emitted by organic sources such as dairy waste, wastewater treatment plants, food and green waste, and landfills has among the lowest carbon intensity (CI) ratings of all fuels in the CARB Low Carbon Fuel Standard (LCFS) program. In fact, second quarter (Q2) 2020 data from CARB confirmed that the average energy weighted CI value of all renewable gas was below zero—at (-) 0.85 grams of carbon dioxide equivalent units per mega joule (gCO2e/MJ).²⁵ Accordingly, SoCalGas's

²⁴

²³ *Id.* at 8.

²⁴ Executive Order B-48-18 - Zero Emission Vehicles (January 26, 2018), available at: https://www.library.ca.gov/wp-content/uploads/GovernmentPublications/executive-orderproclamation/39-B-48-18.pdf

²⁵ FleetOwner, California natural gas vehicle fuel reaches carbon negative (November 16, 2020), available at: https://www.fleetowner.com/running-green/press-release/21147848/california-naturalgas-vehicle-fuel-reache-carbon-negative.

alternative fueling infrastructure proposal supports SB 1383, SB 32, and Executive Order B-55-18's decarbonization policies.

For additional details regarding SoCalGas's alternative fueling infrastructure proposal, please see the direct testimony of Mr. Guy, Real Estate & Facility Operations (Ex. SCG-19) and Mr. Infanzon, Clean Energy Innovations (Ex. SCG-12).

3. [H2] Hydrogen Home ("Hydrogen Home") Project Advances Residential Clean Fuel Use, Building Decarbonization

SoCalGas is building a Hydrogen Home, a state-of-the-art project to show the role hydrogen could play in attaining California's carbon neutrality goal. The Hydrogen Home will be one of the first projects of its kind that incorporates solar panels, battery storage, hydrogen production, hydrogen fuel cells, and hydrogen blending into the natural gas system, for a less carbon-intensive energy source to be used in the home's heat pump heating and air conditioning unit, water heater, clothes dryer, and gas stove. The home will function and feel exactly like a regular home but will use reliable and clean energy 24 hours a day, seven days a week, 365 days a year. It is designed for Platinum LEED certification upon its completion.

Notably, the research, testing and demonstration efforts as part of the Hydrogen Home
project inform the viability of further innovating and adopting future green hydrogen
technologies at scale. As the project will showcase methods for reducing GHG emissions from
California's residential buildings, and supports and advances AB 3232. Similarly, by serving as a
model for residential clean energy use, the Hydrogen Home project supports SB 32 and
Executive Order B-55-18's GHG emission reduction goals. The Hydrogen Home project aims to
accelerate the energy transition by increasing the delivery and use of clean fuels such as
hydrogen.

For additional details regarding the Hydrogen Home project, please see the direct testimony of Mr. Infanzon, Clean Energy Innovations (Ex. SCG-12) and Mr. Guy, Real Estate & Facility Operations (Ex. SCG-19).

4. Biomethane Procurement Reduces Fossil Fuel Use and GHG Emissions

SoCalGas's Gas Acquisition Department plans to purchase biomethane for its retail core customers, consistent with procurement targets established by the CPUC in Rulemaking 13-02-

008.²⁶ According to a June 1, 2021 CPUC Energy Division staff draft report, "Biomethane— 1 2 also called renewable natural gas (RNG)—is combustible gas produced from the anaerobic 3 decomposition of organic materials (i.e., biogas) that is captured and then purified to a quality suitable for injection into an IOU-operated gas pipeline." Further, "Biomethane can decrease 4 methane emissions from the waste sector and be used as a direct replacement for fossil natural gas to help California reduce its GHG emissions."²⁷ Procuring biomethane for the communities SoCalGas serves, including disadvantaged communities, will help manage SLCP emissions and landfill waste, and will be critical to realizing the vision of SB 1383 and SB 1440. Since displacing traditional fossil natural gas with biomethane helps reduce GHG emissions, as noted in the above-referenced CPUC Energy Division staff report, biomethane procurement also supports and advances SB 32, AB 3232 and Executive Order B-55-18. Moreover, procuring biomethane expands California's renewable resource portfolio and supports renewable electric generation. For additional details regarding SoCalGas's biomethane procurement, please see the Procurement testimony of Mr. Lazarus (Ex. SCG-11).

5. RNG Infrastructure Development Promotes Biomethane Production and Utilization to Decarbonize the Gas Grid

SoCalGas is requesting sustained funding for the RNG Infrastructure Development function, which promotes increased production and utilization of biogas resources to help decarbonize the gas grid and customer end uses. As mentioned in the February 24, 2022 CPUC decision implementing SB 1440 biomethane procurement program, "Methane and black carbon are potent short-live climate pollutants."²⁸ "Capturing biomethane and substituting it for methane from gas wells reduces the amount of methane entering the atmosphere,"²⁹ Further, Section 399.20(f)(2)(D) of the Public Utilities Code states, "The Commission shall encourage

²⁹ *Id.* at 52 (Findings of Fact 8).

²⁶ R.13-02-008 (Order Instituting Rulemaking to Adopt Biomethane Standards and Requirements, Pipeline Open Access Rules, and Related Enforcement Provisions).

²⁷ R.13-02-008, Administrative Law Judge's Ruling Directing Parties to File Comments on Phase 4A Staff Proposal and Related Questions (June 03, 2021), *available at:* https://docs.cpuc.ca.gov/PublishedDocs/Efile/G000/M386/K579/386579735.PDF.

²⁸ D.22-02-025 at 52 (Findings of Fact 4).

gas and electrical corporations to develop and offer programs and services to facilitate development of in-state biogas for a broad range of purposes."

By conducting outreach to biogas feedstock owners and developers to discuss the benefits of pipeline injection and providing information on gas quality requirements, the interconnection process, technology options, as well as high-level economic assessments and other information resources, the RNG Infrastructure Development function promotes increased development and utilization of clean fuels in customers' homes, businesses and electric generation. As such, this function helps increase the availability and diversification of renewable resources, while supporting the State's SB 1383 methane reduction goal, and SB 32, AB 3232 and Executive Order B-55-18's GHG reduction goals.

For additional details regarding this proposal, please see the Clean Energy Innovations testimony of Mr. Infanzon (Ex. SCG-12) and the Customer Services – Information testimony of Mr. Prusnek (Ex. SCG-15).

1

2

3

4

5

6

7

8

9

10

11

12

13

14

15

16

17

18

19

20

21

22

23

24

25

26

27

28

29

30

31

6. Responsibly Sourced Gas Reduces Methane Emissions

Responsibly sourced gas (RSG), also referred to as Certified Natural Gas, is natural gas procured from suppliers that proactively manage methane emissions across their entire gas supply chain. Additionally, RSG is certified through a third-party verification process to confirm that the gas meets the highest standards and practices to minimize its environmental footprint. RSG assessment criteria are generally focused on methane emissions but can also consider other qualities such as the quantity of other air emissions, water use, water quality, and land use or community engagement. In an effort to support the reduction of GHG emissions and to minimize environmental and social impacts associated with its natural gas supplies, the Gas Acquisition Department assesses RSG procurement opportunities and has committed to source increased RSG supplies as available and when it is economical to do so. For additional details regarding RSG, please see the Procurement testimony of Mr. Lazarus (Ex. SCG-11).

7. Advanced Meter Operations Help Mitigate Customer Emissions

SoCalGas is seeking continued funding for Advanced Meter Operations, which help SoCalGas identify potential emissions on the customer side of the meter that may otherwise go undetected. SoCalGas investigates and evaluates potential leaks when the data suggests the possibility of a leak. When a leak is verified, SoCalGas field technicians isolate and resolve the leak or shut the meter off until the customer remediates the leak, and thus mitigate the GHG

NJP-21

emissions from the customer's home or business. By helping reduce customer methane
emissions, Advanced Meter Operations supports SB 32, AB 3232 and SB 1383. For additional
details regarding this proposal, please see the Customer Services Field and Advanced Meter
Operations testimony of Mr. Rendler (Exhibit SCG-14).

1

2

3

4

5

6

7

8

9

10

11

12

13

14

15

16

17

18

19

20

21

22

23

26

27

8. Hydrogen Blending Roadmap Advances Clean Fuel Use and Decarbonizes Gas Grid

SoCalGas is proposing to develop a roadmap for blending hydrogen into the existing pipeline system to help decarbonize the gas system, consistent with the State's climate goals.

As noted by the US Department of Energy's National Renewable Energy Laboratory, "Blending hydrogen into the existing natural gas infrastructure has national and regional benefits for energy storage, resiliency, and emissions reductions. Hydrogen produced from renewable, nuclear, or other resources can be injected into natural gas pipelines, and the blend can then be used by conventional end users of natural gas to generate power and heat. Several projects worldwide are demonstrating blends with hydrogen concentrations as high as 20%, but the longterm impact of hydrogen on materials and equipment is not well understood, which makes it challenging for utilities and industry to plan around blending at a large scale."³⁰

Performing engineering analysis, conducting research related to the introduction of hydrogen into the natural gas system, updating material specifications (pipe, valve, fittings), equipment specifications, gas standards and other policies, and carrying out pilot blending projects, will help advance the use of green hydrogen and displace the use of natural gas. In turn, this will help reduce GHG emissions in alignment with SB 32 and Executive Order B-55-18.

For additional details regarding the hydrogen blending roadmap, please see the Gas Engineering testimony of Ms. Martinez (Exhibit SCG-07).

24 25

9. Clean Fuels Transportation Program Helps Decarbonize the Sector Accounting for Nearly Half of the State's GHG Emissions

SoCalGas is requesting resources to maintain the Clean Fuels Transportation Program, which supports customer demand for and market adoption of hydrogen and renewable natural

³⁰ National Renewable Energy Laboratory (NREL), HyBlend Project To Accelerate Potential for Blending Hydrogen in Natural Gas Pipelines (November 18, 2020), available at: <u>https://www.nrel.gov/news/program/2020/hyblend-project-to-accelerate-potential-for-blendinghydrogen-in-natural-gas-pipelines.html</u>.

1

2

gas as transportation fuels in support of California's regional and State GHG and air quality emission reduction goals. According to the CEC, "California's transportation sector accounts for about 50 percent of the state's GHG emissions, nearly 80 percent of nitrogen oxide pollution, and 90 percent of diesel particulate matter pollution. Transitioning the transportation sector to low-carbon fuels and zero and near-zero emission technologies is critical to achieving climate change goals and clean air standards."³¹

The Clean Fuels Transportation Program provides operators of hydrogen fuel cell vehicles (FCVs) and hydrogen refueling stations, natural gas vehicles (NGVs) and NGV refueling stations, vehicle and equipment manufacturers, government agencies, policymakers, and other stakeholders with comprehensive information, education and training related to clean transportation. Specifically, Program staff develop customer outreach materials, and provide direct customer support in the form of grant funding assistance, fleet financial analysis tools, a truck loan program, training on market subjects, and subject matter expertise regarding clean transportation-related local, state and federal regulations. Program staff are also responsible for managing utility public access to 16 SoCalGas refueling stations. In 2021, these stations dispensed over 3.4 million gasoline gallon equivalents of RNG.

Clean Fuels Transportation Program activities help customers manage their energy use more efficiently to reduce GHG emissions and increase the use of zero/low emission transportation fuels, thereby supporting SB 32, SB 1383, SB 1440 and Executive Order B-55-18.

For additional details regarding this proposal, please see the Clean Energy Innovations testimony of Mr. Infanzon (Exhibit SCG-12) and the Customer Services – Information testimony of Mr. Prusnek (Exhibit SCG-16).

³¹ California Energy Commission, *Transforming Transportation* (January 2019), *available at:* <u>https://www.energy.ca.gov/sites/default/files/2019-07/TRAN-TransformingTransportation_1.pdf</u>.

10. Clean Fuel Power Generation Program Promotes Clean Technology Adoption

SoCalGas is seeking funding for the Clean Fuel Power Generation Program to help advance customer adoption of clean generation technologies such as fuel cells, electrolyzers, combined heat and power, and linear generators, using low carbon fuels, like hydrogen and RNG, in support of California's climate goals. Under the Program, staff will develop educational and communication materials regarding tariffs, gas rates, safety considerations, regulatory and technical requirements, credits and subsidies, and operational guidance. SoCalGas Account Representatives will utilize these materials in outreach to customers, raising awareness, providing guidance and support, and driving adoption of clean fuel power generation technologies to enhance customers' energy reliability while reducing their GHG and criteria pollutant emissions. Staff will also perform technical, economic, and operational analysis of clean power generation projects, such as microgrids, to determine deployment feasibility. Similarly, staff will analyze regulatory, legislative, local and other policies that may affect clean fuel power generation technologies and customers' regulatory compliance. Collectively, these activities will help facilitate market transformation through customer adoption of clean fuel generation technologies that help reduce GHG emissions, thereby supporting the climate policy goals of SB 32, SB 100 and Executive Order B-55-18.

For additional details regarding the Clean Fuel Power Generation Program, please see the Clean Energy Innovations testimony of Mr. Infanzon (Exhibit SCG-12).

IV. CONCLUSION

The gas grid is an essential enabler for advancing and achieving carbon neutrality – a goal to which SoCalGas is committed, as discussed in my testimony. SoCalGas continues to evolve the company's mission, centered on its commitment to reduce, abate, and mitigate GHG emissions both within its operations, and to assist customers in pursuing their respective emissions reductions. It is critical for SoCalGas to provide the capabilities for delivering reliability, resiliency, and the clean molecules necessary for the Company and its customers to rapidly reduce GHG emissions. The climate imperative, and SoCalGas's role to foster net zero GHG emissions for its operations and customers, is a major theme within the 2024 GRC

29

whereby SoCalGas will actuate the gas grid's unique role to achieve a just and equitable energy

2 transition in California and to help the State achieve economy-wide carbon neutrality by 2045.

This concludes my prepared direct testimony.

3

2

3

4

5

6

7

20

21

22

23

24

25

V. WITNESS QUALIFICATIONS

My name is Naim Jonathan Peress. My business address is 555 West 5th Street, Los Angeles, California, 90013. For the past two years, I have been employed by Southern California Gas Company ("SoCalGas") as Senior Director of Business Strategy & Energy Policy where I lead SoCalGas's Energy & Environmental Strategy to encourage and support sensible energy policies and regulations to advance SoCalGas's efforts to decarbonize the gas system as California moves towards carbon neutrality.

8 I have more than 25 years' experience and understanding of electricity and natural gas 9 markets, state and federal utility regulation of those markets, and environmental and climate 10 change policy. This experience began in 1994 when I spent five years first as the Legal Counsel 11 for the Air Quality Division of the Vermont Agency of Natural Resources, then as the Director 12 of Administrative Litigation where I regularly appeared and practiced before the Vermont Public 13 Service Commission. I subsequently spent almost two years as the Director of Environmental 14 Services for NRG Energy, with responsibility for development and implementation of emissions 15 compliance strategies for a fleet of approximately twenty power plants Prior to joining 16 SoCalGas, I served as Senior Director of Energy Markets and Utility Regulation for the 17 Environmental Defense Fund (EDF) for five years. During that time, I worked closely with 18 federal agencies and state public utility commissions on issues related to wholesale and retail 19 energy regulation, focusing on natural gas and electric system coordination issues.

I have not previously appeared before the CPUC as a witness. Over the years, I have appeared on topics relevant to emissions and energy infrastructure matters before the Vermont Public Service Commission and New York Public Service Commission. More recently, I appeared and presented testimony on natural gas infrastructure and climate policy before the US Senate Energy and Natural Resources Committee and the US House Energy and Commerce Committee, Energy Subcommittee.

NJP-26

CHAPTER 2

REVISED

PREPARED DIRECT TESTIMONY OF

MICHELLE SIM

(SUSTAINABILITY POLICY)

2

3

4

5

6

7

8

9

10

11

12

13

14

15

16

17

18

19

20

21

22

23

24

25

I.

INTRODUCTION

My name is Michelle Sim and I am the Director of Sustainability for SoCalGas. This exhibit provides policy testimony to describe SoCalGas's overarching sustainability strategy and how the proposals and requests included in SoCalGas's Test Year (TY) 2024 General Rate Case (GRC) Application align with SoCalGas's sustainability priorities and the State's climate policies. My testimony supplements and elaborates on the Policy Overview testimony of Maryam Brown (Exhibit (Ex.) SCG-01) with respect to sustainability.

My testimony will demonstrate that SoCalGas's sustainable business priorities aim to advance California's climate goals³² and promote the interests of utility customers, with particular consideration for communities of concern and those most vulnerable to the effects of climate change, public and employee safety, social justice, and the energy transition. Additionally, the goals included in the SoCalGas sustainability strategy align with the United Nations Sustainable Development Goals³³ (UN SDGs). SoCalGas's goals and actions contribute to solutions that address a large set of societal challenges, such as energy affordability, energy reliability, personal and public safety, and racial and gender equity, that require consideration as we continue to advance California's objectives to achieve economy-wide carbon neutrality by 2045.

My testimony explains how sustainability is a driving force for the TY 2024 GRC Application for SoCalGas. SoCalGas has embraced the UN's call for the "Decade of Action"³⁴ to accelerate sustainable solutions to the globe's most pressing challenges. The proposed portfolio of activities and programs as described and sponsored by other SoCalGas GRC witnesses reflect this commitment and alignment with the State's climate goals. It also reflects the Company's continued efforts to embed sustainability across its business units. The timing and importance of this GRC filing to approve the sustainability-driven proposals herein could not be more vital.

³² See Climate Policy Testimony of Naim Jonathan Peress (SCG-02, Ch. 1).

³³ United Nations–Department of Economic and Social Affairs–Sustainable Development, *The 17 Goals, available at:* <u>https://sdgs.un.org/goals</u>.

³⁴ United Nations–Sustainable Development Goals–The Decade of Action, available at: https://www.un.org/sustainabledevelopment/decade-of-action/.

2

3

4

5

6

7

8

9

10

11

12

13

14

15

16

17

18

19

20

21

22

23

II. SOCALGAS'S SUSTAINABILITY STRATEGY OVERVIEW

SoCalGas's ASPIRE 2045 Sustainability Strategy (the Sustainability Strategy)³⁵ is a holistic and broad environmental, social, governance (ESG) strategy that strengthens the Company's March 2021 established goal to achieve net-zero greenhouse gas (GHG) emissions by 2045 and strives to advance California's climate goals, align with the UN SDGs, and support SoCalGas's operational and safety imperatives. It is designed to have a positive impact on communities we serve and strengthen business outcomes that benefit both customers and the energy infrastructure of the future.

With a heightened global awareness of the need to accelerate climate actions,³⁶ focused short- and long-term planning will be critical to achieve enhanced energy security, energy investment plans and actions, and customer benefits. As an energy utility with an obligation to serve customers safely, reliably, and affordably today, and a need to have an outlook to establish a carbon neutral energy infrastructure system by mid-century, this GRC TY 2024 will focus on an examination of activities and projects that lean into near-term or immediate emission reduction/avoidance actions while also keeping in perspective the long-term planning efforts required to achieve decarbonization by 2045. As described in the preceding Chapter 1 of this testimony, sponsored by Naim Jonathan Peress, the existing gas infrastructure plays a critical role in carbon reduction, management, and mitigation to achieve a clean energy transition. It provides solutions for the hard-to-abate transportation and industrial sectors and supports increasing amounts of renewable power. This need for balanced investments in near-term decarbonization strategies that scale, are demonstrated further in Section III, "Accelerating the Transition to Clean Energy."

24 25 26 In the following Section, I provide a description of SoCalGas's sustainability strategy and its five areas of focus: (1) accelerating the transition to clean energy, (2) protecting the climate and improving air quality in our communities, (3) increasing clean energy access and

³⁵ See Appendix B.

³⁶ Intergovernmental Panel on Climate Change (IPCC), Climate Change 2022 – Mitigation of Climate Change (2022) at 1-4, available at: <u>IPCC_AR6_WGIII_FinalDraft_FullReport.pdf.</u>

affordability, (4) advancing a diverse, equitable, and inclusive culture, and (5) achieving wordclass safety.

1

2

3

4

5

6

7

8

9

A. **Sustainability Strategy Background**

SoCalGas has, for decades, focused on serving the public interest. Now more than ever, it is vital to implement sustainable business practices to optimize operational activities and serve customers safely, reliably, and affordably. In an effort to build a stronger culture around sustainable business practices that continue to support the Company's core values of doing the right thing, championing people, and shaping the clean energy future, SoCalGas examined the evolving sustainability environment and landscape to identify and prioritize five focus areas for the Company's overarching sustainability strategy.

The Sustainability Strategy's five focus areas aim to have an impact in addressing the State's climate objectives with a public purpose objective to serve customers safely, responsibly, and reliably. For each focus area, goals were developed with key performance indicators to transparently monitor and share progress.

В. Sustainability Transparency and Accountability

Accountability and transparency are built into our governance framework. The governance framework has been put into place to advance accountability, transparency, and organizational coordination to successfully implement sustainability strategies and make program adjustments as needed. SoCalGas has a dedicated sustainability team led by the Vice President, Strategy and Sustainability and Chief Environmental Officer. An executive steering committee reviews and supports sustainability strategies and initiatives that guide our business operations and actions, and is the validating body for disclosure requirements reported by SoCalGas.

a.

C. **Five Sustainability Focus Areas**

There are five identified focus areas that provide a framework for integrating sustainability across the Company's business, guide investment decisions, and drive the sustainability-related proposals and programs of the SoCalGas TY 2024 GRC Application. The following areas comprise the strategic sustainability priorities and are the focus of my testimony:

Accelerating the transition to clean energy

13

14

15

16

17

18

19

20

21

22

23

24

25

26

- b. Protecting the climate and improving air quality
- c. Increasing clean energy access and affordability
- d. Advancing a diverse, equitable, and inclusive culture
- e. Achieving world-class safety

In the following sections I will address each of the five focus areas and their related goals.

III. ACCELERATING THE TRANSITION TO CLEAN ENERGY

The "energy transition" refers to the global energy sector's shift from fossil-based systems to lower carbon and renewable energy sources. For SoCalGas, accelerating the energy transition means taking steps to align business initiatives and energy infrastructure investments with state and federal decarbonization and carbon neutrality policies and goals. It also means transitioning to clean energy sources while maintaining a robust, reliable, affordable, and resilient infrastructure, which are important considerations for the public health and safety of customers, communities, and employees. One of the most significant challenges with the energy transition is time. The United Nation's Intergovernmental Panel on Climate Change (IPCC) released its most recent findings outlining the unavoidable multiple climate hazards over the next two decades and emphasizes the urgency of immediate and more ambitious actions. The report also acknowledges the interdependencies of natural resources, energy networks, and that the most heavily impacted are amongst lower-income populations (disadvantaged communities and communities of concerns).³⁷ With the energy transition, there is a need for actions to accelerate the transition, requiring both short-term and long-term planning strategies.

SoCalGas expects that an integrated energy system comprised of renewable electricityand clean fuels will achieve carbon neutrality faster, more reliably, and more affordably than onewithout clean fuels, as described in The Role of Clean Fuels and Gas Infrastructure in AchievingCalifornia's Net Zero Climate Goal: SCG Whitepaper (Appendix C). As detailed in Chapter 1 ofthis testimony, sponsored by Naim Jonathan Peress, an integrated energy system approach offers

³⁷ IPCC, Climate Change 2022: Impacts, Adaptation, and Vulnerability – *Chapter* 8: Poverty, Livelihoods and Sustainable Development (2022) at 30-31, available at: <u>https://www.ipcc.ch/report/ar6/wg2/</u>.

effective renewable penetration, solutions for the hard-to-abate transportation and industrial sectors, and reliable and more affordable electrification.

As part of SoCalGas's sustainability strategy and in support of California's goal to deliver increasing amounts of renewable energy³⁸ and support economy-wide decarbonization,³⁹ SoCalGas aims to accelerate the energy transition by increasing the delivery of clean fuels, adapting its system for blended hydrogen, and supporting customer decarbonization.

Consistent with this goal, SoCalGas has been developing and implementing initiatives and programs to advance the clean energy transition. As reflected in the testimonies of other witnesses in this GRC application, accelerating the transition to clean energy will require investment in activities that produce immediate and near-term emissions reductions and efforts that lay the groundwork for deeper systemwide decarbonization over the long-term. Examples of near-term decarbonization strategies include advanced meter infrastructure, market development and distribution of renewable natural gas (RNG), clean transportation programs, energy efficiency technologies and programs, gas compression station modernization, pipeline leak detection and abatement, and the continued provision of a reliable and resilient energy system for greater renewable power generation. Many of these decarbonization strategies are described and sponsored by SoCalGas witnesses' testimonies in this GRC application. Examples of foundational efforts for long-term decarbonization include clean fuels infrastructure research and demonstration in hydrogen pipeline blending, hydrogen appliance and equipment testing, design and planning for the development of net zero industrial clusters, as well as engineering studies to investigate the applicability of carbon capture utilization and sequestration (CCUS) technology to support carbon management in California.

1

2

3

4

5

6

7

8

9

10

11

12

13

14

15

16

17

18

19

20

21

22

23

24

25

26

A. Near-Term Decarbonation Strategies

SoCalGas will lead the transition to a resilient and decarbonized clean fuels energy system in California through innovation, collaboration, and investment in new technologies and by leveraging existing assets, expertise, and customer relationships. As mentioned above and

³⁸ Senate Bill (SB) 100 (De León, 2018), available at: <u>https://leginfo.legislature.ca.gov/faces/billNavClient.xhtml?bill_id=201720180SB100.</u>

³⁹ Assembly Bill (AB) 32 (Pavley, 2016) and SB 32 (Nunez, 2006); *available at:* <u>https://www.law.berkeley.edu/research/clee/research/climate/climate-policy-dashboard/.</u>

described in various testimonies, SoCalGas is implementing many decarbonization strategies with immediate and near-term benefits and is requesting sustained funding for RNG infrastructure development and related functions. In the past several years, SoCalGas has focused on preparing its system and standards for RNG by providing gas system capacity and planning analysis, design services, gas quality testing, field support, and compression services for RNG developers. These activities are performed by Gas Engineering and described in the testimony of Ms. Martinez (Ex. SCG-07). As a result, SoCalGas has successfully completed the operational interconnections at eight dairy farm RNG production sites, including four SB 1383 Dairy Farm pilots in the San Joaquin Valley as described in the reasonableness review in the Pipeline Safety Enhancement Plan (PSEP) testimony of Bill Kostelnik (Ex. SCG-08).

1

2

3

4

5

6

7

8

9

10

11

12

13

14

15

16

17

18

19

20

21

22

23

24

25

26

27

28

29

30

31

Since RNG is produced through the capture and repurposing of methane, it has the unique ability to both displace traditional natural gas emissions in the pipeline and reduce emissions into atmosphere from agriculture, wastewater, forest biomass waste, and municipal waste streams to have an immediate effect and support the state's goals to reduce short-lived climate pollutants, reduce the disposal of organic waste, and help address air quality issues. RNG has the additional benefit of being a "drop-in" fuel that can be deployed immediately without any changes to either the pipeline or end-use equipment.

The benefits of RNG and its role in the energy transition was a driver behind SoCalGas's March 2019 announcement to aim to deliver 20% RNG to its core customers by the end of 2030. SoCalGas has worked along stakeholders to set a regulatory pathway for achieving its RNG goal. In June 2018, the CPUC approved SoCalGas's filed Advice Letter 5295-G, which provides the authority to procure RNG and dispense it at SoCalGas and SDG&E-owned compressed natural gas vehicle fueling stations for use by customers and utility fleets. In December 2020, SoCalGas received regulatory authority to offer a Voluntary RNG Tariff that affords customers the option to elect all, or a portion of their gas service to come from renewable sources. Most recently, in February 2022, the CPUC issued a decision establishing a statewide renewable gas standard that requires investor-owned utilities to meet escalating RNG procurement targets out to 2030.

Another example of near-term decarbonization strategies is the deployment and leveraging of advanced meter infrastructure (AMI) and customer programs designed to support customer GHG abatement through energy conservation and optimization. By upgrading gas meters with advanced meter technology, SoCalGas has helped to empower customers to save

MS-6

energy and money while helping to reduce impacts on the environment. SoCalGas upgraded nearly six million gas meters across our 24,000-square mile service territory to advanced meters, including residential and most business customers.

1

2

3

4

5

6

7

8

9

10

11

12

13

14

15

16

17

18

19

20

21

22

23

24

25

26

27

28

29

30

Advanced meters automatically and securely transmit gas meter data to the Company's service and billing centers. The technology eliminates the need for manual, on-site meter reading, reducing Company vehicle travel and emissions while also providing customers with more frequent and detailed gas usage information. The AMI network and data is also leveraged to identify abnormally high gas usage, which assists with investigating and responding to potential gas leaks. These activities help to reduce energy waste, mitigate GHG emissions, and help to reduce financial burdens resulting from unintended higher energy usage.

As sponsored by Mr. Rendler in the Customer Services – Field Services and Advanced Meter Operations testimony (Ex. SCG-14), AMI capabilities are made possible through the Advanced Meter Operations (AMO) organization and the Field Systems and Analytics organization. SoCalGas is seeking continued funding for AMO, which supports our sustainability strategy goal of supporting customer decarbonization. Activities that AMO provides include overall management of advance meter systems, data collection units, and meter transmission units. The Field Systems and Analytics organization provides expertise on integration with other SoCalGas operational systems and is responsible for the implementation and maintenance of new technologies that leverage AMI data to enhance safety, promote GHG reductions, and improve customer experience.

The gas system's provision of flexible fuel delivery, long-term energy storage, and reliable and resilient energy for customers, which enables decarbonization of the electric grid, is another example of how the gas system contributes to immediate, near term decarbonization strategies. The flexibility of the gas system complements decarbonization of the electric grid and supports the use of renewable energy resources. The ways in which this is provisioned, for example through reliably servicing dispatchable electric generators, is discussed in the preceding Climate Policy Chapter of Mr. Peress. Many of these benefits are generated through the consistent maintenance and improvement of the gas transmission and storage systems. The activities, capital investments, and associated funds to support them are explained in detail by in the Gas Transmission testimony of Messrs. Chiapa, Hruby, and Bell (Ex. SCG-06).

B. Long-term Decarbonization Strategies: Adapting the Gas System to Support the Energy Transition

To fully support the clean energy transition, more expansive efforts are needed, including the evaluation of hydrogen in the areas of hydrogen blending, gas quality, impact to odorization, safety assessments, and appliance and equipment testing. The Gas Engineering testimony of Ms. Martinez (Ex. SCG-07) provides further details and cost information related to these activities. Additionally, SoCalGas is developing hydrogen pilot projects to support multiple end use applications, including industrial users, transportation, thermal generation, building decarbonization, and distributed energy resources. At SoCalGas's training and testing facility, Situation City, SoCalGas is implementing a hydrogen blending demonstration pilot, H2 ProQual, to test the impacts of 20% hydrogen blended natural gas and provides hydrogen operations training, including new hydrogen leak detection equipment. In another example, SoCalGas is exploring low-emissions hydrogen production technology using Solar Thermal Advanced Reactor System (STARS) for use in supporting the advancement of zero emission fuel cell electric vehicles. And in a larger effort that supports advancement of affordable clean fuels like green hydrogen, SoCalGas is taking part in the HyDeal LA initiative that aims to achieve \$1.50 per kilogram of delivered hydrogen to users in the LA basin.⁴⁰ The Clean Energy Innovation testimony of Mr. Infanzon (Ex. SCG-12) provides an in-depth discussion on SoCalGas's longterm efforts to support the transition to clean energy. These collective efforts and others like it are tantamount to delivering on the state's ambitions to achieve carbon neutrality by mid-century and realize a fully decarbonized energy system in California.

Along with the rapid shift away from fossil fuels, there is a critical need to scale the development of carbon removal strategies to achieve net zero. Globally, the National Academy of Sciences (NAS) predicts that up to 10 gigatons of carbon dioxide (GtCO2) will need to be removed annually from the atmosphere by 2050, with increased removals thereafter.⁴¹ The

1

⁴⁰ Green Hydrogen Coalition, HyDeal LA: Architecting a Scalable Model for Green Hydrogen Hubs, Starting With Los Angeles Green Hydrogen Coalition (July 7, 2021) at 2, available at: <u>https://static1.squarespace.com/static/5e8961cdcbb9c05d73b3f9c4/t/60ef84fb65edb26c8618d579/162</u> <u>6309884328/GHC+HyDeal_H2+Earthshots+RFI+response_July2021_HyDealSupporters.pdf</u>.

⁴¹ The National Academies Press, Negative Emissions Technologies and Reliable Sequestration: A Research Agenda (2019) at 6, available at: <u>https://nap.nationalacademies.org/read/25259/chapter/2#6</u>.

United States may need to remove about 2 GtCO2 per year by mid-century to reach net zero.⁴²
In California, the 2022 Scoping Plan update that assesses pathways for achieving carbon neutrality includes the role of carbon removal and the development of carbon capture utilization and sequestration (CCUS) technologies in all of the four alternative scenarios proposed to meet the goal.⁴³ Therefore, carbon removal strategies are best viewed as a component of the mitigation portfolio, rather than a lever to pull only after GHG abatement is exhausted.

California possesses a sizeable carbon emissions market as well as ample and conducive geologic storage potential for safe and permanent carbon dioxide (CO2) storage,⁴⁴ but it currently lacks a supportive CO2 transport infrastructure to support the potential for carbon capture, transport, and storage and its subsequent potential for wide-scale CCUS development. A region-critical CO2 transport pipeline infrastructure network in California to connect the hard-to-abate industrial sources of emissions to the geologic CO2 storage sites is essential to spur the development and deployment of large-scale CCUS infrastructure solutions. As described in the testimony of Mr. Infanzon (Ex. SCG-12), SoCalGas proposes to conduct a front-end engineering and design (FEED) study for the CO2 pipeline transport infrastructure necessary to enable the deployment of CCUS technologies in California. This foundational work in carbon removal is vital to California meeting economy-wide carbon neutrality.

Another long-term strategy essential to California achieving carbon neutrality is planning related to the investment in and development of infrastructure needed to reduce GHG emissions in the hard-to-abate sectors of manufacturing/industry, electric generation, and heavy-duty transportation. The National Renewable Energy Laboratory's report, "LA100," found that using renewably derived fuels, like hydrogen, for generation in the Los Angeles Basin is necessary to reach LA's goal of 100% renewable energy by 2045.⁴⁵ In February 2022, and separate from the

 ⁴² World Resources Institute, Working Paper – CarbonShot: Federal Policy Options for Carbon Removal in the United States (January 31, 2020), available at: https://www.wri.org/research/carbonshot-federal-policy-options-carbon-removal-united-states.

⁴³ PATHWAYS Scenario Modeling. 2022 Scoping Plan Update. California Air Resources Board Revised PATHWAYS Modeling Assumptions.

⁴⁴ Global Security, *Getting to Neutral: Options for Negative Carbon Emissions in California* (August 2021), *available at: https://gs.llnl.gov/sites/gs/files/2021-08/getting_to_neutral.pdf.*

⁴⁵ National Renewable Energy Laboratory, *The Los Angeles 100% Renewable Energy Study* (March 2021) at 10, 12, *available at:* <u>https://www.nrel.gov/docs/fy21osti/79444-ES.pdf</u>.

proposals of this GRC application, SoCalGas proposed developing what would be the nation's largest green hydrogen energy infrastructure system, the Angeles Link, to deliver clean reliable renewable energy to the Los Angeles region.⁴⁶ As proposed, the Angeles Link would support the integration of more renewable electricity resources like solar and wind and would significantly reduce GHG emissions from electric generation, industrial processes, heavy-duty trucks, and other hard-to-abate sectors of the Southern California economy.⁴⁷ This long-term strategy will require years of planning and design activities and coordination.

The proposed Angeles Link project would also significantly decrease demand for natural gas, diesel, and other fossil fuels in the LA Basin, helping accelerate California's and the region's climate and clean air goals.

The investments needed to meet California's climate goals and accelerate the transition to clean energy will require significant contributions from the gas infrastructure. The decarbonization activities requested for funding will produce both near-term GHG abatement and lay the groundwork for deeper decarbonization over the long-term. Detailed proposals are presented in various witness areas. For ease of reference, I direct the Commission to Table MS-1, Cross-Departmental Sustainability Alignment.

17

18

19

20

21

22

IV.

1

2

3

4

5

6

7

8

9

10

11

12

13

14

15

16

PROTECTING THE CLIMATE AND IMPROVING AIR QUALITY

Improving local air quality and reducing GHG emissions are top priorities for the State and region.^{48,49} Under the provisions of the Clean Air Act, the California Air Resources Board (CARB) and local air quality agencies have adopted, implemented, and enforced a wide array of nation-leading air pollution controls, based on a strong foundation of science over five decades. Aggressive air pollution control programs in California have led to continued improvements in

⁴⁶ As described and explained in the Angeles Link Application (A.22-02-007), costs related to that Application and the work included therein are not being sought in this GRC.

⁴⁷ SoCalGas, *Angeles Link: Shaping the Future with Green Hydrogen* (2022), *available at:* <u>https://www.socalgas.com/sustainability/hydrogen/angeles-link</u>.

⁴⁸ For information on California's history of air pollution control efforts, *see* California Air Resources Board, *History, available at: <u>https://ww2.arb.ca.gov/about/history</u>.*

⁴⁹ In 2006, the Legislature passed the California Global Warming Solutions Act of 2006 (AB 32), which created a comprehensive, multi-year program to reduce greenhouse gas emissions in California. *See* California Air Resources Board, *AB 32 Global Warming Solutions Act of 2006* (September 28, 2018), *available at:* <u>https://ww2.arb.ca.gov/resources/fact-sheets/ab-32-global-warming-solutions-act-2006</u>.

air quality, even as the population and number of cars has increased. Notwithstanding these improvements, it is well documented that the South Coast Air Basin, which includes Orange County, and portions of Los Angeles County, San Bernardino, and Riverside Counties, are continually classified as having some of the worst air quality in the nation, despite having extensive emissions regulations.⁵⁰ In contrast to local air quality, the effects of GHG emissions are often not immediately visible on a day-by-day basis, but science has shown that GHG emissions will have negative impacts on the communities and the planet if not reduced.⁵¹ That is why SoCalGas is focused on helping to improve air quality and take actions to decarbonize its operations and support customers in reducing their carbon footprints.

In support of SoCalGas's sustainability strategy and California's carbon neutrality and air quality improvement efforts, SoCalGas aims to help protect California communities with the goal of achieving net zero GHG emissions and helping to improve local air quality.

A. SoCalGas's Net Zero Goal

1

2

3

4

5

6

7

8

9

10

11

12

13

14

15

16

17

18

19

20

21

22

23

Climate change, and society's response to it, will profoundly affect the way energy is produced, delivered, and consumed over the coming decades. The changing climate requires an energy ecosystem that is resilient to extreme weather, wildfires, and drought, while delivering reliable, affordable, and increasingly low carbon energy to customers. In March of 2021, SoCalGas published the Company's climate goal to achieve net zero GHG emissions in its operations and delivery of energy by 2045. By doing so, SoCalGas became the largest gas distribution utility in the nation to include scope 1, 2, and 3 emissions in its target, aligning with the Paris Climate Agreement's recommendations to limit global warming to 1.5°C by achieving net zero by mid-century. SoCalGas's goal to achieve net zero GHG emissions by 2045 not only includes emissions from SoCalGas operations such as its fleet, facilities, and pipeline operations,

⁵⁰ For more information on area National Ambient Air Quality Standards designations, classifications, and nonattainment status, see the EPA Green Book, *available at*: <u>https://www.epa.gov/green-book.</u> See also Research on Health Impacts of Air Pollution, California Air Resources Board available at: <u>https://ww2.arb.ca.gov/research/research-health-effects-air-pollution.</u>

⁵¹ IPCC, *Climate Change 2022: Impacts, Adaptation, and Vulnerability* (2022), available at: <u>https://www.ipcc.ch/report/ar6/wg2/</u>.

but also the energy delivered to customers.⁵² Customers' emissions represent approximately 96% of SoCalGas's total GHG inventory.⁵³ That is why SoCalGas is focused on working with its customers and industry partners to jointly develop technology, solutions, and programs to help chart a path to net zero.

1

2

3

4

5

6

7

8 9

10

11

12

13

14

15

16

17

18

19

20

B. Operating and Supporting Clean Fleets

SoCalGas has long supported the reduction of greenhouse gas emissions and the betterment of local air quality and recognizes that in California, the transportation and industrial sectors are the largest sources of local air pollution and GHG emissions.⁵⁴ SoCalGas's infrastructure and fleet operations can play a meaningful role in addressing these challenges. As part of SoCalGas's sustainability priorities, SoCalGas has set goals to replace 50% of the Company's over-the-road (OTR) vehicles with alternative-fuel vehicles, including battery electric, compressed natural gas using RNG, and hydrogen fuel cell electric vehicles by 2025. And by 2035, the Company has a goal to operate a 100% zero-emission over-the-road fleet. Achieving these goals will contribute to reducing the Company's GHG emissions from its vehicle operations and simultaneously deliver improvements to local air quality in the communities SoCalGas serves.

In the near term, SoCalGas is taking rapid actions at scale to reduce vehicle pollutants, such as nitrous oxides and particulate matter, by leveraging its infrastructure, modernizing its refueling stations, and converting its fleet to zero-emission vehicles. Specifically, as described in the Clean Energy Innovations testimony of Mr. Infanzon (Ex.SCG-12), SoCalGas's

MS-12

 ⁵² IPCC, Special Report on Global Warming of 1.5, Chapter 2: Mitigation Pathways Compatible with 1.5°C in the Context of Sustainable Development, Intergovernmental Panel on Climate Change (2018), available at: https://www.ipcc.ch/site/assets/uploads/sites/2/2019/05/SR15_Chapter2_Low_Res.pdf; See also: The Greenhouse Gas Protocol, A Corporate Accounting and Reporting Standard, World

Business Council for Sustainable Development, revised edition at 25, available at: https://ghgprotocol.org/sites/default/files/standards/ghg-protocol-revised.pdf.

⁵³ For more information, see SoCalGas, ASPIRE 2045: Sustainability and Climate Commitment to Net Zero (March 2021), available at: <u>https://www.socalgas.com/sites/default/files/2021-03/SoCalGas_Climate_Commitment.pdf</u>.

 ⁵⁴ California Air Resources Board, California Greenhouse Gas Emissions for 2000 to 2019 Trends of Emissions and Other Indicators (July 28, 2021), available at: https://ww2.arb.ca.gov/sites/default/files/classic/cc/ca_ghg_inventory_trends_2000-2019.pdf.

1 infrastructure serves 349 natural gas vehicle (NGV) refueling stations that dispense 154 million therms of natural gas or over 123 million gasoline gallon equivalents to G-NGV customers.⁵⁵ At 2 3 of the end of 2019, over 98% of the fuel dispensed by renewable natural gas vehicle (RNGV) refueling stations in California and reported to the California Air Resources Board (CARB) Low 4 Carbon Fuel Standard Program (LCFS) was renewable natural gas.⁵⁶ SoCalGas owns and 5 operates 27 RNGV refueling stations dispensing 100% renewable natural gas to the utility fleet 6 7 and general public. Additionally, as described in the Fleet Services Testimony of Mr. Franco 8 (Ex. SCG-18), SoCalGas operates its own growing fleet of over 4,200 OTR vehicles that provide 9 daily critical support to the gas distribution and transmission operating crews, advanced meter 10 operations, customer service field operations, and the Company's capital construction program. 11 Within SoCalGas's transportation fleet, it is incorporating more alternative fuel vehicles that use 12 electricity and lower carbon fuels. SoCalGas also procures 100% renewable natural gas for all of 13 the Company-owned compressed natural gas vehicle fueling stations (see Ex. SCG-11 Gas 14 Acquisition testimony of Mr. Lazarus).

SoCalGas's clean fleet objectives includes plans to build hydrogen refueling and electric charging infrastructure. As further described in the Real Estate and Facility Operations testimony of Mr. Guy (Ex.SCG-19), SoCalGas will construct hydrogen refueling stations and install electric vehicle charging ports at its facilities between 2022 and 2024. SoCalGas's clean fleet initiatives also support Executive Orders put in place by Governors Brown and Newsom to have five million zero-emission vehicles on the road by 2030 and eliminate the sale of new internal combustion passenger vehicles by 2035.⁵⁷ For a complete discussion on the Company's zeroemission vehicles (ZEVs) for 2022 through 2024 and other clean fleet objectives, see the Fleet Services testimony of Mr. Franco (Ex. SCG-18). For details about the ZEV infrastructure buildout plan, see the Real Estate & Facility Operations testimony of Mr. Guy (Ex. SCG-19).

15

16

17

18

19

20

21

²³ 24

⁵⁵ Source is G-NGV billing data. Data based on actual 2021 volumes and stations.

⁵⁶ California Air Resources Board and LCFS Data Dashboard – Alternative Fuel Volumes and Credit Generation at Figure 2 (April 30, 2021), *available at:* https://ww3.arb.ca.gov/fuels/lcfs/dashboard/dashboard.htm.

⁵⁷ Executive Orders B-48-18 and N-79-20.

C. Operating Zero Net Energy Buildings

In California, buildings are responsible for roughly 25% of total GHG emissions.⁵⁸ SoCalGas operates and maintains over two million square feet of leased and fee-owned property across its service territory, comprised of 105 staffed locations, including general offices, bases, multi-use sites, branch offices, and telecommunication sites. As an operator of facilities in the region, SoCalGas has the opportunity to make contributions to reduce GHG emissions from buildings and improve sustainable building performance overall. SoCalGas's Energy Resource Center in Downey was the first building in California to receive a Leadership in Energy and Environmental Design (LEED) recognition more than 25 years ago.⁵⁹ In continuation of SoCalGas's leadership, and as part of its Sustainability Strategy, the Company has set goals to achieve net zero energy for 50% of all SoCalGas's existing buildings by 2030 and net zero energy for 100% of SoCalGas buildings by 2035.⁶⁰ As an example of steps taken to implement this strategy, SoCalGas engaged with over a dozen electric utility companies to begin enrolling eligible facilities to deploy 100% renewable power where green rate programs were available.⁶¹ Additionally, and as further specified in the Gas Transmission Operations & Construction testimony of Messrs. Chiapa, Hruby, and Bell (Ex. SCG-06), SoCalGas is planning the development of a modernized, two-story, 68,000 square foot facility to support Gas Control operations, the Emergency Operations Center, and support staff. The building will be designed to meet LEED standards and meet the zero net energy goals in the Company's Sustainability Strategy. For more information on proposals related to SoCalGas's net zero energy and

1

⁵⁸ California Energy Commission, Integrated Energy Policy Report 2021-Volume 1 Building Decarbonization at 2 available at: <u>https://www.energy.ca.gov/data-reports/reports/integrated-energy-policy-report</u>.

⁵⁹ Cision, PR Newswire, SoCalGas' Energy Resource Center Celebrates 20th Anniversary; First to Receive LEED "green building" recognition in California (June 10, 2015), available at: <u>https://www.prnewswire.com/news-releases/socalgas-energy-resource-center-celebrates-20th-anniversary-first-to-receive-leed-green-building-recognition-in-california-300096839.html</u>

⁶⁰ Excludes compressor, transmission, and meter and regulator facilities.

⁶¹ SoCalGas, *SoCalGas Facilities Begin Switch to 100% Renewable Power Under Green Rate Program* (September 8, 2021), <u>https://newsroom.socalgas.com/press-release/socalgas-facilities-begin-switch-to-100-renewable-power-under-green-rate-program</u>.

sustainable building efforts, refer to the Real Estate & Facility Operations testimony of Mr. Guy (Ex. SCG-19).

D. Reducing GHG Emissions in Pipeline Operations

SoCalGas recognizes that the gas infrastructure of the future needs to not only be safe and reliable, but also capable of effectively reducing GHG emissions. SoCalGas also recognizes the opportunities with digitalizing the gas network for optimal control, safety, and efficiency while also advancing the transition to clean energy, supporting the Company's investment in technologies such as fiber optic sensors and aerial mapping, modernizing its compressor stations, and focusing on reductions of third-party damages to the pipeline.

The Control Center Modernization (CCM) project will install and integrate data from over 9,800 new and existing field assets on both the distribution and transmission pipeline systems into Gas Control. On the distribution system, the CCM project will enhance distribution regulator stations by installing real-time monitoring and control equipment. Also, through our CCM field deployment and operations technology enhancement efforts, the CCM project will integrate existing electronic pressure monitoring (EPM) data as well as meter data into Gas Control. This new equipment and data integration will further enhance pipeline safety as it will enable remote control valve capabilities and 24/7 Gas Control monitoring of the distribution system.

On the transmission system, the CCM project will install optical pipeline monitoring (OPM)⁶² stations and high consequence area (HCA) methane sensors. Once installed, these OPM stations and HCA methane sensors will communicate incidents such as methane detection, intrusions, and ground subsidence back to Gas Control. These enhancements on both the distribution and transmission pipeline systems will enable Gas Control personnel to accelerate the recognition, response, and remediation of possible abnormal operating conditions and leaks on the pipeline system. The specific details regarding the CCM scope are further specified in the Gas Transmission Operations & Construction testimony (examples and costs are found in

⁶² Optical Pipeline Monitoring (OPM) technology utilizes specialized fiber optic cables to provide temperature, strain, and vibration sensing capabilities. The cable is a distributed sensor and is not planned or optimized for communications.

SoCalGas's Facilities testimony (Ex. SCG-19), SoCalGas Transmission Operations & Construction (Exhibits SCG-06) testimony, and Distribution (SCG-04) testimony).

It is with these initiatives and others sponsored by witnesses in this GRC filing that SoCalGas will advance clean air and the climate policies of the state of California.

V.

1

INCREASING CLEAN ENERGY ACCESS AND AFFORDABILITY

Energy access and affordability are fundamental expectations of energy customers. SoCalGas supports the CPUC's directive to provide "just and reasonable rates"⁶³ and its efforts to safeguard the environment, while assuring Californians' access to safe and reliable utility infrastructure and services.⁶⁴ These principles are even more important during the state's transition to clean energy. This will necessitate providing customers with a broad portfolio of clean energy options to improve our collective ability to manage unexpected risks due to commercial or technological availability, or economic barriers. As described in the Climate Policy testimony of Naim Jonathan Peress, California's energy system is becoming increasingly convergent and interdependent, where the gas system is essential for decarbonization, reliability, and affordability. SoCalGas expects that an integrated electric and gas energy network with growing penetration of renewable electricity and cleaner fuels will achieve carbon neutrality faster, more reliably, and more affordably.⁶⁵ Continued investment in the development of clean energy programs and technologies, and in programs that safeguard customer affordability, especially for underserved populations most vulnerable to financial burden and the effects of climate change, needs to remain a top priority for California.

⁶³ See Pub. Util. Code § 451.

⁶⁴ CPUC, What is the California Public Utilities Commission?, available at: https://www.cpuc.ca.gov/-/media/cpuc-website/about-cpuc/documents/transparency-andreporting/fact sheets/cpuc overview english 030122.pdf.

⁶⁵ See SoCalGas, The Role of Clean Fuels and Gas Infrastructure in Achieving California's Net Zero Climate Goal (October 2021), available at: https://www.socalgas.com/sites/default/files/2021-10/Roles_Clean Fuels Full Report.pdf.

In support of this sustainability focus area and aligned with the Commission's objectives,^{66,67} SoCalGas aims to increase access to clean and more affordable energy for all energy customers.

A. **Access to Clean Energy**

The Company is undertaking several initiatives to support clean energy access - some of which are proposals and requests included in this GRC application such as the Clean Fuels Transportation Program, sponsored by Mr. Infanzon in the Clean Energy Innovations testimony (Ex. SCG-12). The transportation sector remains the largest source of GHG emissions in the state⁶⁸ and remains a critical area to support customer decarbonization. To further California's air quality and GHG emission reduction goals, this program supports customer demand and market adoption of hydrogen and RNG as transportation fuels. The Clean Fuels Transportation program supports access to clean energy by providing operators of hydrogen and RNGV refueling stations, vehicle and equipment manufacturers, government agencies, and other stakeholders with expertise, education, and training related to clean transportation. The Company also promotes clean energy access through the management of utility-owned public access vehicle refueling stations. SoCalGas owns and operates 27 vehicle refueling stations, of which 16 are publicly accessible and dispense 100% RNG to customers and its own fleet. The Clean Fuels Transportation program interfaces with Customer Energy Solutions to provide direct customer outreach for clean transportation customers, see the testimony of Mr. Prusnek (Ex. SCG-16), and with the Support Services Department to coordinate on customer demand and refueling infrastructure planning, see Real Estate & Facility Operations testimony of Mr. Guy (Ex.SCG-19).

Access to clean energy is also supported by SoCalGas's efforts to facilitate RNG production and delivery through interconnection and supporting services and through the

1

2

3

4

5

6

7

8

9

10

11

12

13

14

15

16

17

18

19

20

21

22

23

See Pub. Util. Code § 451.

CPUC, What is the California Public Utilities Commission?, available at: https://www.cpuc.ca.gov/-/media/cpuc-website/about-cpuc/documents/transparency-andreporting/fact sheets/cpuc overview english 030122.pdf.

⁶⁸ California Air Resources Board, California Greenhouse Gas Emissions for 2000 to 2019 Trends of Emissions and Other Indicators (July 28, 2021), available at: https://ww2.arb.ca.gov/sites/default/files/classic/cc/ca ghg inventory trends 2000-2019.pdf.

development of RNG programs for customers. An interconnection receipt point allows for a new 2 source of renewable gas supply to be sold to the marketplace via the SoCalGas network of 3 natural gas pipelines. Several business units across the Company coordinate to support the 4 development of the RNG market and facilitate the interconnection process. The RNG 5 Infrastructure Development organization, sponsored by Mr. Infanzon (Ex. SCG-12), promotes 6 increased development and utilization of biogas resources in support of state policy goals. They 7 provide subject matter expertise to project developers and producers by consulting them on gas 8 quality requirements, the interconnection process, technology options, high-level economics, 9 incentive options, and other information tailored to the project. The Energy Markets group, as 10 sponsored by Mr. Prusnek (Ex. SCG-16), provides program administration and support for the 11 Renewable Gas Interconnection incentive program, "Rule No. 45," by implementing the general 12 terms and conditions for obtaining an interconnection. Also, and as described in the Gas 13 Engineering testimony of Ms. Martinez (Ex. SCG-07), the Gas Engineering department provides 14 technical support services, such as system capacity and planning analysis, design services, and 15 gas quality testing and compression services for RNG producers.

In addition to supporting upstream RNG activities, SoCalGas is actively developing customer programs to facilitate market adoption. In December 2020, SoCalGas received regulatory authority to offer a Voluntary RNG Tariff that provides customers with the option to elect all, or a portion of their gas service to come from renewable sources. And since 2019, the Company has been implementing the Voluntary RNG Procurement Pilot that purchases RNG for dispersal at its 27 NGV refueling stations for both the utility fleet and customer use (16 of the 27 NGV refueling stations also allow for public access). As part of the Company's Sustainability Strategy, SoCalGas aims to develop new clean energy programs for customers by 2025, and also engage its Community Advisory Council quarterly on issues around clean energy access and affordability.

1

16

17

18

19

20

21

22

23

24

25

26

27

28

29

30

B. **Supporting Energy Affordability**

As described in the introduction of this section, energy affordability is vital to an equitable and just transition to clean energy. A portfolio approach of clean energy supply options and leveraging the flexibility and reliability of the gas system is essential to decarbonized future. And equally vital is ensuring energy customers are provided with innovative solutions to

MS-18

enhance their ability to understand and manage their energy usage, to leverage technology that improves safety and reduces utility bills, and to increase focus on vulnerable populations that require additional resources and/or assistance. In alignment with the SoCalGas's Sustainability Strategy, the Customer Service – Information testimony of Mr. Prusnek (Ex. SCG-16) requests incremental costs related to activities that include customer demand for evolving digital-based customer services and expanding safety communication and outreach to engage customers in disadvantaged communities and those with medical conditions.

Continued support for programs like the California Alternate Rates for Energy (CARE) can save eligible low-income customers 20% on their monthly gas bills. ESAP provides professional home improvements to households meeting similar requirements, helping to reduce energy usage, increasing affordability, contributing to increased equity across our communities, and helping people heat their homes and cook meals for their families with reduced financial burdens.

SoCalGas is leveraging technology, AMI data, and networks to identify abnormally high gas usage, which assists with investigating and responding to potential gas leaks. These activities help to reduce energy waste, mitigate GHG emissions, and the alleviate financial burdens resulting from unintended higher energy usage. As sponsored by Mr. Rendler in the Customer Services testimony (Ex. SCG-14), these capabilities are made possible through the Advanced Meter Operations (AMO) organization and the Field Systems and Analytics organization. SoCalGas is seeking continued funding for AMO, which is an important strategy for SoCalGas to continue leading the way in energy affordability.

SoCalGas is also supporting customer energy affordability by optimizing its gas procurement activities intended to minimize cost and pass the savings to customers. The Gas Acquisition Department conducts its procurement activities to achieve the primary priorities of supply security and service reliability at reasonable, cost-effective rates. As described in the testimony of Mr. Lazarus (Ex. SCG-11), tools such as purchases, sales, loans, parks, wheels, financial derivatives, and transportation contracts, are used to enhance SoCalGas's ability to economically optimize its use of retail core assets to lower overall gas costs for its retail core customers. The Gas Acquisition Department's management of retail core's commodity gas costs contributes to SoCalGas's effort to achieve the top quartile of the lowest average monthly residential gas bill as compared to SoCalGas's top 50 peers nationwide.⁶⁹

Clean energy access and affordability are interrelated issues that require thoughtful consideration and investment to ensure that nobody is left on the sidelines or without reasonable access to a sustainable and clean energy future. I direct the Commission to Table MS-1 Cross-Departmental Sustainability Alignment of this chapter for witness testimony that aligns with this focus area's goal statement.

1

ADVANCING A DIVERSE, EQUITABLE, AND INCLUSIVE CULTURE VI.

With 70% of our workforce composed of people of color, SoCalGas employs a diverse population that reflects the communities it serves. Diversity, equity, and inclusion (DEI) involves fostering a culture that is inclusive, authentic, and free of discrimination to build a sense of belonging among SoCalGas employees, business partners, and community. SoCalGas's relationships with its business partners encourage and strengthen supplier diversity, with a focus on community investments that support safety, sustainability, and social justice. These tenets have also guided the CPUC's goals to advance equity in its programs and policies for environmental justice and social justice communities, as expressed in the CPUC Environmental and Social Justice Action Plan.⁷⁰

To create opportunity and equity for our employees and support our customers and communities in building a more sustainable future and in alignment with the CPUC's Environmental and Social Justice Action Plan,⁷¹ SoCalGas aims to increase diversity, equity, and inclusion in the workplace and in the communities it serves to achieve measurable social impact. In support of this objective, SoCalGas continues to take actions to incorporate DEI as a culture in its workplace, its business partners, and communities. DEI efforts are being broadly

⁶⁹ Based upon the American Gas Association's (AGA) Annual Report of Volumes, Revenues, and Customers by Company, available at: https://www.aga.org/research/data/annual-report-of-volumesrevenues-and-customers-by-company-2002-2016/.

⁷⁰ California Public Utilities Commission, Environmental and Social Justice Action Plan Version 1.0. See Executive Summary (2019) at 6-8, available at: https://www.cpuc.ca.gov/-/media/cpucwebsite/divisions/news-and-outreach/documents/news-office/key-issues/esj/environmental-andsocial-justice.pdf.

⁷¹ CPUC, Environmental and Social Justice Action Plan Version 2.0 (2022) at 1-5, available at: https://www.cpuc.ca.gov/news-and-updates/newsroom/environmental-and-social-justice-action-plan.

deployed across the company in a proactive way to provide opportunity and equity for SoCalGas employees, diverse businesses, and the communities served.

A. **DEI** in the Workplace

The Company takes on a variety of activities focused on managing and enhancing diversity, equity, inclusion, and belonging in the workplace that supports SoCalGas's Sustainability Strategy. The SoCalGas DEI strategy seeks to increase racial and ethnic diversity and women representation in leadership roles. As described in the People and Culture testimony of Ms. Nishimoto (Ex. SCG-28), such efforts include, but are not limited to, support of Employee Resource Groups (ERGs), DEI training for employees, and increasing transparency and data and analytics capabilities for reporting on DEI-related metrics.

ERGs are an integral component of the SoCalGas DEI strategy, where employees are offered an additional opportunity to support one another and foster a sense of community and belonging. ERGs serve to raise awareness and act as a bridge across cultural issues. They also support managerial effectiveness, leadership development, and communications with employees. SoCalGas supports these objectives by funding team building exercises, educational speakers, learning and development opportunities, and educational materials for community relations and staffing events.

The DEI department develops and conducts training for all employees on prevention of workplace harassment and discrimination, maintaining a respectful work environment, and other diversity-related topics. This includes training employees on unconscious bias, microaggression, anti-racism, and allyship. The Company also pro-actively integrates DEI concepts into leadership development training curriculum.

SoCalGas tracks and reports on certain DEI metrics both as a federal requirement and voluntarily through sustainability reporting. The Company seeks to enhance data and reporting capabilities in this area to better understand employee composition and support transparency of information. Resources related to DEI metrics tracking will support goal setting and tracking, and will help with data analysis and reporting.

B. DEI in Communities

SoCalGas not only supports DEI at the workplace but also in the communities it serves. This is accomplished through investments in disadvantage communities, partnerships with local community-based organizations to provide workforce readiness, helping diverse businesses through technical assistance programs, and prioritizing procurement spend with diverse⁷² businesses. As detailed in the Supply Management, Logistics, and Supplier Diversity testimony of Mr. Chow (Ex. SCG-17), the Diverse Business Enterprises (DBE) organization expands outreach efforts in under-represented areas with woman, minority, and service-disabled veteran owned business enterprises and facilitates compliance with General Order (GO) 156 target of 21.5%.⁷³ In a recent Supplier Diversity Report Card published by the Greenlining Institute, SoCalGas was named a leader in investing in Black-owned women businesses.⁷⁴

In 2021, SoCalGas's Supplier Diversity Program spent a record \$972.6 million with over 570 diverse businesses with women, minority, disabled veteran, lesbian gay, bi-sexual and transgender owned business enterprises resulting in over 42% of total purchases with diverse suppliers. It was the 29th consecutive year SoCalGas exceeded the CPUC goal for supplier diversity programs.⁷⁵ This accomplishment puts us on track to achieve our DEI goal of increasing total annual DBE spend to 45% by 2025. For more information on SoCalGas's supplier diversity efforts see the Supply Management, Logistics, & Supplier Diversity testimony of Mr. Chow (Ex. SCG-17).

⁷³ General Order (GO) 156, available at: https://docs.cpuc.ca.gov/PublishedDocs/Published/G000/M152/K827/152827372.pdf

⁷² "Diverse" is defined as Black, Indigenous and People of Color, inclusive of American Indian or Alaska Native, Asian, South Asian, Southeast Asian, Black or African American, Hispanic, Latino or Spanish Origin, Middle Eastern or North African, and Native Hawaiian or other Pacific Islander (BIPOC). "Underserved" is defined as people sharing a particular circumstance, such as homelessness, low income, ill, in-crisis, disabled, LGBTQIA, military/veterans, immigrants, seniors, youth, and students.

⁷⁴ Greenlining Institute, 2020 Supplier Diversity Report Card: Uneven Progress in Challenging Times, available at: <u>https://greenlining.org/wp-content/uploads/2020/09/Greenlining-2020-Supplier-Diversity-Report-Card.pdf</u>.

⁷⁵ For more information on the SoCalGas Supplier Diversity program see: <u>https://www.socalgas.com/for-your-business/supplier-diversity.</u>

1

2

3

4

5

VII. ACHIEVING WORLD-CLASS SAFETY

Safety management is foundational and the number one priority to SoCalGas's sustainable business practices. As detailed in the Safety and Risk Management Systems testimony of Ms. Master (Ex. SCG-27), SoCalGas's safety commitment focuses on three primary areas – organizational safety (safety culture), workforce safety (employee and contractor safety), and public/customer safety (emergency management and physical pipeline infrastructure). SoCalGas is strengthening its safety culture with increased leadership commitment, risk management, and continuous improvement – driving continued organizational adoption and integration of a robust safety management system (SMS) program, reinforcing workforce safety through employee and contractor trainings, and raising awareness through preparedness trainings as first responders in emergency management and response.

In support of organizational and workforce safety, the Company strives to improve and strengthen its safety performance by setting clear measurable goals, assessing safety performance, reviewing and questioning approaches and assumptions, and learning from and sharing best practices and lessons learned with stakeholders, and peers. This safety commitment has guided SoCalGas's past and current safety actions and will guide the Company's future direction. A comprehensive description of the companywide safety program and management system is found in the Safety and Risk Management Systems testimony of Ms. Master (Ex. SCG-27).

In support of public/customer safety, and as discussed in the Gas Transmission Operations and Construction testimony of Messrs. Chiapa, Hruby, and Bell (Ex. SCG-06), new field pipeline monitoring technologies will be deployed to better monitor pipelines to identify and respond more quickly to abnormal operating or emergency conditions that may result from a third-party dig-in[to] gas pipeline infrastructure.

SoCalGas is continuously learning, adapting, and building on the experience of its people and systems already operating within the organization. The Company is taking steps to strengthen its knowledge of safety and compliance by facilitating employee discussions about lessons learned and corrective actions. Evolving environments and scenarios require adapting to dynamic regulatory and operating conditions that necessitate advancements in efficiency, automation, and technology. Aligned with SoCalGas's Sustainability Strategy, the Company is

continuously improving employee, contractor, and public safety values and culture by working to develop a best-in-class safety management program.

The following section of my testimony provides mapping of witness testimonies that align to the appropriate sustainability focus areas, and summaries of their relevant proposals, for the Commission's reference.

VIII. WITNESS AREA ALIGNMENT WITH SUSTAINABILITY PRIORITIES

The proposals and witnesses listed in the table below describe in their testimony how their proposed actions and investments align with SoCalGas's Sustainability Strategy. The summary table below (Table MS-1) identifies, but is not an exhaustive list, to illustrate how the requests relate to corresponding sustainability focus area(s):

- a. Accelerating the transition to clean energy
- b. Protecting the climate and improving air quality
- c. Increasing clean energy access and affordability
- d. Advancing a diverse, equitable, and inclusive culture
- e. Achieving world-class safety

Table MS-1

Cross-Departmental Sustainability Alignment

Action/Investment	Sustainability Focus Area(s)	Testimony Area TY 2024	Witness(es)
Surveying and Repairing Leaks	-Protecting the climate and improving air quality -Achieving world-class safety	Ex. SCG-04 Gas Distribution	Mario Aguirre
Responding to Underground Service Alert	 Protecting the climate and improving air quality Achieving world-class safety 	Ex. SCG-04 Gas Distribution	Mario Aguirre
Pipeline Replacement	-Protecting the climate and improving air quality -Achieving world-class safety	Ex. SCG-04 Gas Distribution	Mario Aguirre
Safety Culture; Maintaining Qualified Workforce	-Achieving world-class safety	Ex. SCG-04 Gas Distribution	Mario Aguirre
Damage Prevention Public Awareness Program	-Protecting the climate and improving air quality -Achieving world-class safety	Ex. SCG-05 Gas System Staff & Technology	Wallace Rawls
Gas Operations Training and Development	-Protecting the climate and improving air quality -Achieving world-class safety	Ex. SCG-05 Gas System Staff & Technology	Wallace Rawls
Operator Qualifications - Management and process for the qualification of pipeline personnel	-Achieving world-class safety	Ex. SCG-05 Gas System Staff & Technology	Wallace Rawls
Pipeline Policy for gas operations, maintenance, and emergency response	-Protecting the climate and improving air quality -Achieving world-class safety	Ex. SCG-05 Gas System Staff & Technology	Wallace Rawls
Enterprise Asset Management - enhancing	-Achieving world-class safety	Ex. SCG-05 Gas System Staff & Technology	Wallace Rawls

Action/Investment	Sustainability Focus Area(s)	Testimony Area TY 2024	Witness(es)
operational data management			
Control Center Modernization - Optical Pipeline Monitoring Stations and Methane Sensor Detection Equipment Installs	-Protecting the climate and improving air quality -Achieving world-class safety	Ex. SCG-06 Gas Transmission Operations & Construction Ex. SCG-19 Real Estate & Facility Operations	Chiapa, Bell, Hruby; Brenton Guy
Pipeline Replacements/ Hydrotests	-Protecting the climate and improving air quality -Achieving world-class safety	Ex. SCG-06 Gas Transmission Operations & Construction Ex. SCG-08 Pipeline Safety Enhancement Plan (PSEP)	Chiapa, Hruby & Bell; Bill Kostelnik
RNG Interconnections	-Accelerating the transition to clean energy -Protecting the climate and improving air quality -Increasing clean energy access and affordability	SCG- 06 Gas Transmission Operations & Construction Ex. SCG-16 Customer Services – Information; Ex.	Chiapa, Hruby, & Bell; Brian Prusnek
Geohazard Monitoring	-Achieving world-class safety	Ex.SCG-07 Gas Engineering	Maria Martinez
Hydrogen Blending	-Accelerating the transition to clean energy	Ex.SCG-07 Gas Engineering	Maria Martinez
RNG Producers (providing system capacity and planning analyses, design services, gas quality testing, field support, and compression services.)	-Protecting the climate and improving air quality -Increasing clean energy access and affordability	Ex.SCG-07 Gas Engineering	Maria Martinez
SB 1383 Dairy Pilot Projects	-Protecting the climate and air quality -Accelerating the transition to clean energy	Ex. SCG-08 Pipeline Safety Enhancement Plan (PSEP)	Bill Kostelnik

Action/Investment	Sustainability Focus Area(s)	Testimony Area TY 2024	Witness(es)
Valve Enhancement	-Protecting the climate and	Ex. SCG-08 Pipeline	Bill Kostelnik
Plan	air quality	Safety Enhancement	
	-Achieving world-class	Plan (PSEP)	
	safety		
Integrity Assessments	-Protecting the climate and	Ex. SCG-09 Gas	Amy Kitson, Travis
and Remediation (i.e.	improving air quality	Integrity	Sera
TIMP, DIMP, SIMP,	-Achieving world-class	Management	
FIMP)	safety	Programs	
New integrity programs	-Protecting the climate and	Ex. SCG-09 Gas	Amy Kitson, Travis
(e.g. Integrated Safety	improving air quality	Integrity	Sera
Enhancement Plan	-Achieving world-class	Management	
(ISEP), Gas	safety	Programs	
Transmission Safety			
Rule (GTSR), Valve			
Rule implementation)			
activities.			
Honor Ranch	-Protecting the climate and	Ex. SCG-10 Gas	Larry Bittleston,
Compressor	improving air quality	Storage Operations	Steve Hruby
Modernization -		and Construction	
Principal Component			
Honor Ranch	-Protecting the climate and	Ex. SCG-10 Gas	Larry Bittleston,
Compressor	improving air quality	Storage Operations	Steve Hruby
Modernization – ARE	-Accelerating the transition	and Construction	
	to clean energy		
RECLAIM Projects	-Protecting the climate and	Ex. SCG-10 Gas	Larry Bittleston,
	improving air quality	Storage Operations	Steve Hruby
		and Construction	
Responsibly Sourced	-Accelerating the transition	Ex. SCG-11 Gas	Martin Lazarus
Gas	to clean energy	Acquisition	
SB 1440 RGS	-Accelerating the transition	Ex. SCG-11 Gas	Martin Lazarus
Procurement	to clean energy	Acquisition	
Voluntary RNG	-Accelerating the transition	Ex. SCG-11 Gas	Martin Lazarus
Procurement Pilot –	to clean energy	Acquisition	
Transportation Load			
Cost-Effective GHG	-Increasing clean energy	Ex. SCG-11 Gas	Martin Lazarus
Emissions Compliance	access and affordability	Acquisition	
Instruments			
RNG Goals and	-Accelerating the transition	Ex. SCG-11 Gas	Martin Lazarus
Voluntary Pilot RNG	to clean energy	Acquisition	
Tariff Program			

Action/Investment	Sustainability Focus Area(s)	Testimony Area TY 2024	Witness(es)
Natural Gas Purchases	-Advancing a diverse,	Ex. SCG-11 Gas	Martin Lazarus
from Diverse Business Enterprises (DBE)	equitable, and inclusive culture	Acquisition	
Gas Supply Reliability and Cost- Effective Energy Procurement	-Increasing clean energy access and affordability	Ex. SCG-11 Gas Acquisition	Martin Lazarus
Clean Fuels Operational Readiness Program	-Accelerating the transition to clean energy	Ex. SCG- 12 Clean Energy Innovation	Armando Infanzon
[H2] Hydrogen Home Project	 Accelerating the transition to clean energy Protecting the climate and improving air quality Increasing clean energy access and affordability 	Ex. SCG- 12 Clean Energy Innovation; Ex. SCG-19 Real Estate & Facility Operations	Armando Infanzon; Guy Brenton
CCUS FEED Study	-Accelerating the transition to clean energy	Ex. SCG- 12 Clean Energy Innovation	Armando Infanzon
Customer Information System Replacement Project	-Increasing clean energy access and affordability	Ex. SCG 13 Customer Information System Replacement Program	Evan Goldman
Advanced Meter Analytics - Leak Mitigation / Usage Conservation	-Increasing clean energy access and affordability -Achieving world-class safety	Ex. SCG-14 Customer Services – Field and Advanced Meter Operations; Ex. SCG-20 Environmental Services	Daniel Rendler; Albert Garcia
Aerial Methane Mapping - Leak Mitigation	-Accelerating the transition to clean energy -Protecting the climate and improving air quality -Achieving world-class safety	Ex. SCG-14 Customer Services – Field and Advanced Meter Operations	Daniel Rendler
Clean Vehicles in CSF Fleet	 Accelerating the transition to clean energy Protecting the climate and improving air quality 	Ex. SCG-14 Customer Services – Field and Advanced Meter Operations	Daniel Rendler

Action/Investment	Sustainability Focus Area(s)	Testimony Area TY 2024	Witness(es)
Clean Transportation	-Accelerating the transition	Ex. SCG-16	Brian Prusnek
(Direct customer	to clean energy	Customer Services –	
outreach) RNG/H2	-Protecting the climate and	Information	
	improving air quality		
Innovative Kitchen	-Protecting the climate and	Ex. SCG-16	Brian Prusnek
Management	improving air quality	Customer Services –	
	-Achieving world-class safety	Information	
Natural Gas Appliance	-Protecting the climate and	Ex. SCG-16	Brian Prusnek
Testing	improving air quality	Customer Services –	Diffuil Frusher
1 com g	-Achieving world-class	Information	
	safety		
DBE spend goals	-Advancing a diverse,	Ex. SCG-17 Supply	Joseph Chow
	equitable, and inclusive	Management,	
	culture	Logistics, &	
		Supplier Diversity	
Technical Assistance	-Advancing a diverse,	Ex. SCG-17 Supply	Joseph Chow
Programs	equitable, and inclusive	Management,	
C	culture	Logistics, &	
		Supplier Diversity	
Prime vendor	-Accelerating the transition	Ex. SCG-17 Supply	Joseph Chow
partnerships to	to clean energy	Management,	
development		Logistics, &	
sustainability action		Supplier Diversity	
plans			
Fleet transition to	-Accelerating the transition	Ex. SCG-18 Fleet	Michael Franco
alternative fuel vehicles	to clean energy	Services	
and ZEVs (RNGVs,	-Protecting the climate and		
BEVs, and HFCEVs)	improving air quality		
Vehicle telematics	-Protecting the climate and	Ex. SCG-18 Fleet	Michael Franco
technology	improving air quality	Services	
Vehicle Replacement	-Protecting the	Ex. SCG-18 Fleet	Michael Franco
with AFV and ZEVs	climate and improving air	Services	
	quality		
Zero Net Energy	-Protecting the climate and	Ex. SCG-19 Real	Brenton Guy
buildings	improving air quality	Estate & Facility	
		Operations	
Alternative Refueling	-Protecting the climate and	Ex. SCG-19 Real	Brenton Guy
Infrastructure (RNG,	improving air quality	Estate & Facility	
Hydrogen, Electric)		Operations	

Action/Investment	Sustainability Focus Area(s)	Testimony Area TY 2024	Witness(es)
	-Accelerating the transition to clean energy		
Renewable Energy Solutions (solar)	-Protecting the climate and improving air quality	Ex. SCG-19 Real Estate & Facility Operations	Brenton Guy
Sustainability and Conservation for facilities	-Protecting the climate and improving air quality	Ex. SCG-19 Real Estate & Facility Operations	Brenton Guy
Leak Detection and Repair (LDAR)	-Protecting the climate and improving air quality -Achieving world-class safety	Ex. SCG-20 Environmental Services	Albert Garcia
Support to Pipeline Safety Enhancement Plan	 Protecting the climate and improving air quality Achieving world-class safety Advancing a diverse, equitable, and inclusive culture 	Ex. SCG-20 Environmental Services	Albert Garcia
Support to Major Projects	 Protecting the climate and improving air quality Achieving world-class safety Advancing a diverse, equitable, and inclusive culture 	Ex. SCG-20 Environmental Services	Albert Garcia
Employee Health and Safety Programs	-Achieving world-class safety	Ex. SCG- 27 Safety and Risk Management Systems	Neena N. Master
Emergency Management (preparedness and response programs and protocols)	-Achieving world-class safety	Ex. SCG- 27 Safety and Risk Management Systems	Neena N. Master
Safety and Compliance Assurance Programs	-Achieving world-class safety	Ex. SCG- 27 Safety and Risk Management Systems	Neena N. Master

Action/Investment	Sustainability Focus Area(s)	Testimony Area TY 2024	Witness(es)
Diversity, Equity, &	-Advancing a diverse,	Ex. SCG-28 People	Abigail Nishimoto
Inclusion Employee	equitable, and inclusive	and Culture	
Resource Groups	culture	Department	
(ERGs)			
Diversity, Equity, &	-Advancing a diverse,	Ex. SCG-28 People	Abigail Nishimoto
Inclusion Employee	equitable, and inclusive	and Culture	
Training	culture	Department	
Diversity, Equity, &	-Advancing a diverse,	Ex. SCG-28 People	Abigail Nishimoto
Inclusion Data &	equitable, and inclusive	and Culture	
Analytics Reporting	culture	Department	
Human Resources	-Advancing a diverse,	Ex. SCG-28 People	Abigail Nishimoto
Sourcing, Hiring,	equitable, and inclusive	and Culture	
Training & Supporting	culture	Department	
Employees	-Protecting the climate and		
	air quality		
	-Accelerating the transition		
	to clean energy		

IX. CONCLUSION

SoCalGas's sustainable business priorities aim to advance California's climate goals and promote the interests of its utility customers, with consideration for communities of concern and those most vulnerable to the effects of climate change, public and employee safety, social inequities, and the energy transition. SoCalGas's goals and actions contribute to solutions addressing a large set of societal challenges, such as energy affordability, energy reliability, personal and public safety, and racial and gender equity, that require consideration as we continue to advance California's objectives to achieve state-wide carbon neutrality by 2045.

SoCalGas believes a sustainable strategy to achieve these goals consists of accelerating the transition to clean energy; protecting the climate and improving air quality in our communities; increasing clean energy access and affordability; advancing a diverse, equitable, and inclusive culture; and achieving world-class safety. The following principles support the achievement of these goals:

 Accelerating the transition to clean energy by delivering clean fuels such as renewable natural gas, adapting our system for hydrogen, and supporting customer decarbonization. Examples are delivering 20% of renewable gas to core

1		customers by 2030 and demonstrating technical capability for gas distribution to
2		safely support up to 20% hydrogen blend by 2030. A gas network will be
3		essential for reliable and resilient electrification that can provide support in
4		reducing power outages and costly supply interruptions.
5	2)	Protecting the climate and improving air quality by exceeding the state
6		requirements to demonstrate 20% reduction in fugitive methane emissions by
7		2025 and 40% by 2030, eliminating 100% of vented gas during planned
8		transmission pipeline work by 2030, achieving net zero energy for 50% of all of
9		our existing buildings by 2030, operating a 100% zero emission over-the-road
10		fleet by 2035, and aspiring to achieve net zero GHG emissions in the company's
11		operations and delivery of energy by 2045.
12	3)	Increasing clean energy access and affordability by enrolling 90% or more of
13		eligible low-income customers in alternative rates for energy programs, exceeding
14		state energy efficiency goals by 25% or more each year, developing new energy
15		programs for customers by 2025, managing gas procurement costs effectively for
16		core customers, and achieving top quartile of lowest average monthly residential
17		bill compared to our top peers nationwide.
18	4)	Advancing a diverse, equitable, and inclusive culture for all by leading the utility
19		industry in racial and ethnic diversity representation in leadership roles by 2025,
20		taking actions to grow representation of women in leadership roles and overall
21		workforce by 2025, increasing total annual diverse business enterprise spend by
22		45% by 2025, planning to invest \$50M to positively impact diverse and
23		underserved communities over the next 5 years, and helping diverse businesses
24		meet contractual requirements to work with SoCalGas by increasing supplier
25		participation in technical assistance programs by 30% by 2025.
26	5)	Achieving world-class safety by training 100% of identified employees in
27		emergency management and incident response each year, requiring 100% of
28		approved pipeline construction contractors to have a formal safety management
29		system program as part of contract requirements starting in 2023, enhancing the
30		damage prevention program to decrease the rate of third-party pipeline damages

40% by 2030, and aiming to achieve zero employee and contractor fatalities each year.

SoCalGas's Sustainability Strategy and the portfolio of activities and programs as described and sponsored by other SoCalGas GRC witnesses reflect the Company's commitment and alignment with the state's climate goals and policies. With the sense of urgency expressed by the global community, the timing and importance of this GRC filing to approve the sustainability-driven proposals herein could not be more vital.

7 8

This concludes my prepared direct testimony.

1 2

3

4

5

6

7

8

9

19

20

21

X. WITNESS QUALIFICATIONS

My name is Michelle Sim. My business address is 555 West 5th Street, Los Angeles, California. I am the Director of Sustainability for SoCalGas, a Sempra regulated California utility. For the past year, I have led SoCalGas's sustainability efforts to set its vision, goals, and governance to encourage and support integration of sustainable business practices across all programs and services to advance SoCalGas's efforts to achieve net zero greenhouse gas emissions by 2045 and support California's carbon neutrality goals. For the past nine years, I have had varying roles with commercial and industrial customers, clean transportation, and hydrogen development.

10 I have more than 20 years of experience in the energy industry in both public and private 11 sectors, focusing on demand side and supply side management strategies, net zero plans and 12 designs, clean energy technology innovations, and environmental stewardship. Prior to joining 13 SoCalGas, I was with a global architecture and engineering firm, with responsibility for the 14 development and growth of its energy business, working primarily with the Army Corp of 15 Engineers as a technical expert for energy assessments, net zero energy installation surveys, 16 commissioning and verification, and alternative/renewable energy building designs. I also 17 supported the second largest school district in the nation, the Los Angeles Unified School 18 District, manage an \$80+ million utility budget.

I am currently serving as a board member of the California Fuel Cell Partnership and also serve as a board member of the Asian American Professional Association.

I have not previously appeared before the CPUC.

List of Appendices

Appendix A – Glossary of Terms

Appendix B – ASPIRE 2045

Appendix C – The Role of Clean Fuels and Gas Infrastructure in Achieving Net Zero Climate Goals – October 2021

APPENDIX A

GLOSSARY OF TERMS

APPENDIX A

Glossary of Terms

Acronym	Definition	
А	Application	
AB	Assembly Bill	
AMI	Advance Meter Infrastructure	
AMO	Advance Meter Operations	
Bcf/d	billion cubic feet per day	
Caltech	California Institute of Technology	
CARB	California Air Resources Board	
CARE	California Alternative Rates for Energy	
CCM	Control Center Modernization	
CCST	California Council of Science and Technology	
CCUS	Carbon capture utilization and sequestration	
CEC	California Energy Commission	
CNG	Compressed Natural Gas	
CPUC	California Public Utilities Commission	
DBE	Diverse Business Enterprises	
DEG	Dispatchable Electric Generators	
DEI	Diversity, equity and inclusion	
Dth/hr	dekatherm per hour	
ESG	Environmental, social, governance	
EPA	Environmental Protection Agency	
EPM	Electronic Pressure Monitoring	
ERG	Employee Resource Group	
ESAP	Energy Savings Assistance Program	
FEED	Front end engineering and design	
GHG	Green House Gas	
GO	General Order	
GRC	General Rate Case	
GTI	Gas Technology Institute	
GTSR	Gas Transmission Safety Rules	
HCA	High Consequence Area	
IEPR	Integrate Energy Policy Report	
IPCC	Intergovernmental Panel on Climate Change	
ISEP	Integrated Safety Enhancement Plan	
LARC	Los Angeles Regional Collaborative for Climate Action and	
	Sustainability	
LCFS	Low Carbon Fuel Standard	
LEED	Leadership in Energy and Environmental Design	
LGBTQ	Lesbian, Gay, Bisexual, Transgender and Queer	
NAS	National Academy of Sciences	
NGV	Natural Gas Vehicle	
OTR	Over the Road	

Acronym	Definition	
PG&E	Pacific Gas and Electric	
RNG	Renewable Natural Gas	
RNGV	Renewable Natural Gas Vehicle	
RSG	Responsibly Sourced Gas	
SB	Senate Bill	
SCE	Southern California Edison	
SDG&E	San Diego Gas and Electric	
SLCP	Short Lived Climate Pollutants	
SMR	Steam Methane Reforming	
SMS	Safety Management System	
STARS	Solar Thermal Advanced Reactor System	
TY	Test Year	
UN SDGs	United Nations Sustainable Development Goals	
ZEV	Zero emission vehicle	

APPENDIX B SOCALGAS'S ASPIRE 2045

ASPIRE 2045

SOCALGAS SUSTAINABILITY STRATEGY





A message from our Chief Environmental Officer

Every Californian deserves a clean and affordable energy future.

In our mission to build the cleanest, safest, most innovative energy company in America, we are working to realize this future through innovation and decarbonization.

In March 2021, SoCalGas announced its aspiration to achieve net zero greenhouse gas (GHG) emissions in our operations and delivery of energy by 2045.¹ This effort is about investing in innovation to advance decarbonization, it's about leveraging our infrastructure to provide reliable and flexible energy delivery, and it's about collaborating with partners and stakeholders to advance California's climate goals for a healthy and sustainable future for our workforce, communities, and residents.

In October 2021, we also shared our <u>Clean Fuels Whitepaper</u> – a comprehensive technical analysis that examines pathways to achieve California's carbon neutrality goals through a more integrated, resilient, reliable, and affordable energy system.² **A CULTURE OF RESPONSIBILITY**

THE PATH FORWARD



Our sustainability strategy is a vision for helping others. It is a set of sustainable business priorities built on our core values of doing the right thing, championing people, and shaping the future. Our sustainability strategy— which aligns with the United Nations Sustainable Development Goals, California's climate goals, and our parent company Sempra's sustainability framework – is an important driver of our operations and strategy, and also is designed to create opportunity and equity for our employees and support our customers and communities in building a more sustainable future.^{3,4} Through this lens, and with the help of our diverse stakeholders, we have identified five sustainability focus areas where we believe we can have a strong positive impact.

- Accelerating the Transition to Clean Energy
- Protecting the Climate and Improving Air Quality in Our Communities
- Increasing Clean Energy Access and Affordability
- Advancing a Diverse, Equitable, and Inclusive Culture
- Achieving World-Class Safety

On behalf of the 7,800+ SoCalGas employees who live and work in the neighborhoods we serve, we look forward to collaborating with you to foster vibrant and thriving communities.

an

Jawaad Malik Vice President, Strategy & Sustainability; Chief Environmental Officer

A CULTURE OF RESPONSIBILITY

What's Inside

Introduction	5
SoCalGas' Five Sustainability Focus Areas	7
Accelerating the Transition to Clean Energy	8
Protecting the Climate and Improving Air Quality in our Communities	12
Increasing Clean Energy Access and Affordability	15
Advancing a Diverse, Equitable, and Inclusive Culture for All	18
Achieving World-Class Safety	21
A Culture of Responsibility	25
The Path Forward	26

A CULTURE OF RESPONSIBILITY





Introduction

SoCalGas is striving for a sustainable future — for our customers, our company, and the global community.

Sustainability at SoCalGas means innovating our business to create lasting benefits for stakeholders

by doing the right thing, championing people, and shaping the future.

ASPIRE 2045 is our strategy to further integrate sustainability across our business. It is designed to make a positive impact on communities and achieve greater business strength.

A CULTURE OF RESPONSIBILITY THE PATH FORWARD





ASPIRE 2045 is anchored by our core values of doing the right thing, championing people, and shaping the future.

It is also aligned with the key sustainability pillars of our parent company, Sempra, which include enabling the energy transition, driving resilient operations, championing people, and achieving world-class safety.⁵



SoCalGas <u>reports</u> on key performance indicators and progress on sustainability goals through Sempra. To help shape a brighter future, SoCalGas is investing in breakthrough technologies and collaborating with stakeholders and industries around the world — always focusing on people, safety, and sustainable business practices.

Learn more about Sempra's sustainability framework in the Sempra Corporate Sustainability Report



JUMP TO A GOAL

Our Five **Sustainability** Focus Areas

ASPIRE 2045 outlines a strategy focused on areas where SoCalGas can create a strong positive impact and benefit to communities and stakeholders. The following areas comprise our strategic sustainability priorities.



Accelerating the Transition to Clean Energy



Protecting the Climate and Improving Air Quality in Our Communities



Increasing Clean Energy Access and Affordability



Advancing a Diverse, Equitable, and Inclusive Culture



SoCalGas supports the <u>United Nations Sustainable Development Goals (UN SDGs</u>) and our sustainability goals and activities align with many UN SDGs. The strategies that follow are a roadmap for making tangible progress, leveraging existing initiatives, and exploring opportunities for partnership as we work towards a more sustainable and resilient energy future.

A CULTURE OF RESPONSIBILITY

THE PATH FORWARD



Achieving World-Class Safety

Accelerating the **Transition to Clean Energy**

SoCalGas aims to accelerate the energy transition by increasing the delivery of clean fuels such as renewable natural gas; adapting our system for hydrogen; and supporting customer decarbonization.⁶

Strategies to accelerate the transition to clean energy:

- ▶ In collaboration with our research partners, fund \$400M for RD&D projects in the areas of clean fuels and hydrogen technology and infrastructure by the end of 20257
- Complete five hydrogen pilot projects by 2025
- Develop hydrogen infrastructure solutions for the 2028 Olympics
- Deliver 20% renewable natural gas (RNG) to core customers by 2030⁸
- Demonstrate technical capability for gas distribution to safely support up to 20% hydrogen blend by 2030
- Establish a hydrogen industrial cluster by 2030



\$ (\$

Sustainability Pillars:

Enabling the energy transition

Driving resilient operations





The transition to clean energy is an environmental and social imperative.

The challenges are real and complex, and solutions that serve all sectors of the economy and all segments of society are critical. A reliable energy ecosystem is required to address cross-sectoral business requirements, particularly in hard-to-decarbonize economic engines such as the industrial/manufacturing sector, heavy-duty on-road and off-road transportation, aviation, shipping, and power generation; each requires a tailored approach.


SoCalGas expects to continue to play a vital role in the creation of a clean fuels network that can provide customers with increasing amounts of clean energy to make decarbonization a reality.

Transitioning to clean energy sources while maintaining a robust, reliable, and resilient infrastructure is an important consideration for the safety and welfare of our customers and communities. Combining the strengths of renewable electricity from solar and wind with hydrogen, renewable natural gas, syngas, and biofuels is the most affordable, resilient, and technologically proven path to carbon neutrality. The gas system is required today and will continue to be requred to deliver climate-resilient, reliable, flexible and on-demand energy for customers and power resources due to the challenges of intermittent renewable energy from solar and wind, as well as increasing climate-induced events such as wildfires, floods, and droughts.

As California decarbonizes, the demand for traditional natural gas is expected to decline, and the transportation of lower carbon and zero-carbon fuels via gas infrastructure is expected to increase. Using the existing gas system to deliver clean fuels will help California to achieve carbon neutrality more affordably and with less risk than other options.⁹ A clean fuels network will be essential for reliable and resilient electrification that can provide support in reducing power outages and costly supply interruptions.

The final and most significant challenge is making the transition to clean energy as affordable as possible, leaving no one on the sidelines of a sustainable future. Looking ahead, we must act faster and with greater collaboration to expand and accelerate the deployment of decarbonization tools, including the clean fuels initiatives already under way.

We expect that an integrated energy system comprised of renewable electricity and clean fuels will achieve carbon neutrality faster, more reliably, and more affordably than one without clean fuels.



Our <u>Clean Fuels Whitepaper</u> explores integrated energy pathways to achieve California's carbon neutrality goal

A CULTURE OF RESPONSIBILITY

Situation City

Our Commitment to Innovation, Safety, and People

SoCalGas created our Situation City training facility to revolutionize our approach, methods, and assessment of innovation and safety training for our workforce, allowing energy technicians to shape the future in real time.

Our operational training professionals spent more than a year building an environment to simulate real-world situations that our employees might encounter – including more than a dozen shell homes and actual pipeline systems. The result is a fully operational training ground for both routine work and testing new and innovative practices.

On the same site, our Engineering Analysis Center is blending hydrogen to fuel common household appliances such as stoves, wall heaters, and forced-air furnaces. The research and testing process for blending fuels and assessing its impacts on appliances is an important phase in demonstrating the technical capability of transporting hydrogen through our gas system.

The next step will be moving out of the lab to blending into the natural gas grid. SoCalGas is among the first utilities in the nation to test the effects of a hydrogen blend on the natural gas infrastructure and equipment in a controlled and safe field environment.

Preliminary testing results show household appliances to be compatible with up to a 20% hydrogen blend. These findings are consistent with international research and lab testing.¹⁰ This effort provides key operational and safety experience, including testing for pipeline leaks, and lends a path for SoCalGas to implement larger-scale hydrogen blending demonstrations.

Safety regulations in California and at the federal level are constantly evolving to improve the operations of public services and utilities. As new regulations are reviewed and adopted, training is an essential part of safe and successful integration of policies and procedures. SoCalGas built Situation City to prepare our workforce for vigilant maintenance of a safe, reliable, and resilient gas infrastructure for use today and the energy innovation that will carry us into the future.

÷

222





Preparing for Hydrogen

- 2016: In partnership with the National Fuel Cell Research Center and University of California Irvine (UCI), SoCalGas implemented the first power-to-gas project in the United States that blends hydrogen into a natural gas pipeline. An electrolyzer uses excess power from solar panels to produce renewable hydrogen delivered to the campus power plant.
- 2019: In collaboration with the U.S. Department of Energy, Brimstone Energy, and PG&E, SoCalGas supported the development of cogeneration technology that produces low-cost/low-carbon hydrogen, sulfuric acid, carbon-dioxide, and cement, via electrolysis.
- 2020: SoCalGas and San Diego Gas and Electric (SDG&E) launched a program to put surplus electricity to work by producing hydrogen for blending and storing in the gas pipeline.
- 2021: SoCalGas tested performance of household appliances like stoves and furnaces with the use of a blended fuel containing up to 20% hydrogen."
- 2021: SoCalGas completed initial testing of an electrochemical hydrogen purification and compression (EHPC) technology in collaboration with the Netherlands-based company, <u>HyET Hydrogen</u> in March 2021. SoCalGas will blend hydrogen and natural gas, then inject the blend into a simulated natural gas pipeline so the EHPC system can continuously extract and compress the hydrogen at a rate of 10 kg per day.^{12, 13}
- **2021:** H2 Hydrogen Home groundbreaking in Q4 2021 resulting from a collaboration with ATCO Group.¹⁴ The H2 Hydrogen Home is expected to be one of the first fully integrated demonstration projects that incorporates solar panels, battery storage, hydrogen production, hydrogen fuel cell, and hydrogen blending into the natural gas system for a less carbon-intensive energy source to be used in the home's heat pump heating and air conditioning unit, water heater, clothes dryer, and gas stove.

SoCalGas' innovation is contributing to an energy evolution to help our 21+ million customers enjoy a more sustainable future.

Learn more about our Research, Development, and Demonstration programs

A CULTURE OF RESPONSIBILITY

THE PATH FORWARD



Protecting the Climate and Improving Air Quality in Our Communities

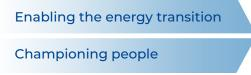
SoCalGas aims to protect California communities with the goal to achieve net zero greenhouse gas emissions and helping to improve local air quality.

How SoCalGas is reducing greenhouse gases and improving air quality:

- Exceed the state requirements to demonstrate 20% reduction in fugitive methane emissions by 2025; 40% by 2030, from 2015 baseline¹⁵
- Eliminate 100% of vented gas during planned transmission pipeline work by 2030 (excluding emergency repairs)
- ► Achieve net zero energy for 50% of all SoCalGas existing buildings by 2030¹⁶
- ▶ Operate a 100% zero-emission over-the-road fleet by 2035¹⁷
- Achieve net zero greenhouse gas emissions for scopes 1, 2, and 3 by 2045



Sustainability Pillars:





Improving local air quality and reducing greenhouse gas emissions are top priorities for our state and region.

It is well documented that southern California counties are continually rated with some of the worst air quality in the nation, despite having extensive emissions regulations.¹⁸ Local air quality can directly affect our daily lives.¹⁹ And if greenhouse gas (GHG) emissions are not reduced, the effects of climate change they cause can have long-term consequences for our communities and the planet.²⁰ That is why SoCalGas is focused on helping to improve air quality and take actions to decarbonize both our operations and support our customers in reducing their carbon footprints.

Clean Fleet, Lower Emissions

In California, the transportation and industrial sectors are the largest sources of local air pollution and GHG emissions.²¹ Within our transportation fleet, we are incorporating more alternative fuel vehicles that use electricity and lower carbon fuels. We have also transitioned to dispense 100% renewable natural gas at all SoCalGas vehicle fueling stations. As California plans to decarbonize these sectors, it's important to recognize that heavy-duty transport and industrial manufacturing may be years away from widespread electrification. The most affordable, resilient, and technologically proven decarbonization pathways will depend on a clean fuels network, which simultaneously delivers reductions in local air pollution.²²

Reducing Methane in Our Operations

SoCalGas knows that the gas infrastructure of the future needs to not only be safe and reliable, but also be capable of efficiently and effectively reducing methane emissions. That is why we are investing in technologies such as fiber optic sensors, aerial mapping, modernizing our compressor stations with renewable energy, and focusing on reductions of third-party damages to the pipeline. SoCalGas has been a long-standing leader and innovator in leak detection and abatement. As a founding member of the Environmental Protection Agency's Natural Gas STAR program, SoCalGas reduced fugitive methane emissions two decades before compliance

requirements were in place, resulting in a reduction of over 1 million metric tons of greenhouse gases over the past five years. SoCalGas expects to exceed our methane emissions reduction target of 20% by 2025, four years ahead of schedule compared to a 2015 baseline.

Partnering with Customers to Decarbonize

Our goal to achieve net zero greenhouse gas emissions by 2045 not only includes emissions from SoCalGas operations, but also emissions associated with our customers' use of natural gas.²³ Customer emissions represent approximately 96% of our total inventory. That is why we are focused on working with our customers to jointly chart a path to net zero. We plan to develop new clean energy customer programs, deliver increasing amounts of clean fuels such as RNG, and foster an environment of innovation through research and development. As California advances toward decarbonization, the SoCalGas infrastructure can play an essential role in delivering clean fuels to support resilient electrification. An integrated gas-electric system can provide reliability and flexibility to make the energy system more affordable and resilient.

Read our ASPIRE 2045 Climate Commitment

E ES C





Innovation Investment:

Lowering Emissions with Advanced Meters

By upgrading gas meters with advanced meter technology, SoCalGas has empowered customers to save energy and money while helping to reduce impacts on the environment.









We've upgraded nearly six million gas meters across our 24,000-squaremile service territory to advanced meters, including residential and most business customers. The advanced meter technology upgrade reflects our commitment to delivering safe and reliable energy, enhancing customer service, and helping to improve air quality.

Advanced meters automatically and securely transmit gas meter data to our service and billing centers. The technology eliminates the need for manual, on-site meter reading, reducing our vehicle emissions and allowing us to provide customers with more frequent and detailed gas usage information.

Technology implementation and utilization have put data science at the forefront of strategy development. Data analytics provide valuable

insights to inform learnings and best practices in various ways to increase operational efficiency and effectiveness. SoCalGas' data analytics work has been recognized as the most innovative among over 150 utilities across the U.S. and the world by the Utility Analytics Institute (UAI) for improvements to safety, cost savings for customers, better customer service, energy conservation, and reduction of GHG emissions.²⁴

SoCalGas has made impressive contributions to data analytics within the utility industry.

Each winner of the UAI Excellence Awards was selected from a pool of talented individuals, teams and organizations.

Gina Weber Managing Director at UAI



INTRODUCTION SUSTAINABILITY FOCUS AREAS

Increasing Clean Energy Access and Affordability

SoCalGas aims to increase access to clean and more affordable energy for all energy customers.

How SoCalGas will be increasing clean energy access and affordability:

- Exceed state energy efficiency goals by 25% or more each year
- Enroll 90% or more of eligible low-income customers in alternative rates for energy programs every year
- Manage gas procurement costs effectively for core customers and achieve top quartile of lowest average monthly residential bill compared to our top 50 peers nationwide every year²⁵
- Develop new clean energy programs for customers by 2025
- Engage our diverse Community Advisory Council quarterly through discussions and surveys to collaborate on issues around clean energy access and affordability




Sustainability Pillars:

Enabling the energy transition Championing people







Energy Affordability for Every Customer

We believe the reliable and affordable supply of clean fuels is vital for an equitable transition to sustainable energy.

This is particularly challenging in a local economy with high housing costs where about 20% of residents live below the federal poverty level.²⁶ A recent report by the California Public Utilities Commission (CPUC) found that California households face significant disparities in their ability to afford essential utility services.²⁷ According to the report, one out of 10 low-income households are located in areas where utility costs, such as electricity, water, and gas, make up at least 1/3 of their income, after accounting for housing costs.

Every year, more than 180,000 California households access SoCalGas customer energy efficiency and assistance programs. Our energy efficiency programs offer rebates, incentives, and services to help residents make home improvements designed to reduce energy use. Examples include insulation, weatherstripping, caulking, water heater replacement, furnace repair and replacement, and even faucet and shower head upgrades.

Because the most affordable unit of energy is the one you don't use, energy efficiency rebates and programs are proven ways to help customers reduce their energy use and save money. SoCalGas administers the nation's largest gas utility energy efficiency program, saving over 219 million therms over the past five years, translating to over 1.1 million metric tons of avoided CO2 equivalent – and saving customers over \$220 million in direct energy costs.



Affordable Energy

Customer Programs that Support our Most Vulnerable Communities

The California Alternate Rates for Energy (CARE) program allows for reductions in energy costs of up to 20% for eligible low-income households, reducing rates for those who need it most.

Also, the Energy Savings Assistance Program (ESAP) provides professional home improvements to households meeting similar requirements, helping to reduce energy usage, increasing affordability, contributing to increased equity across our communities, and helping people heat their homes and cook meals for their families with reduced financial burdens. In 2021, SoCalGas supported the passage of legislation, <u>Senate Bill 756</u>, which expanded the populations eligible for the ESAP.²⁸

Other available SoCalGas programs include:

- Emergency Rent and Utility Bill Assistance Relief for eligible households who have been financially impacted due to COVID-19
- Medical Baseline Allowance, offering additional help for customers with major health concerns
- Past Due Bill Forgiveness
- ▶ Gas Assistance Fund, which offers a one-time grant of up to \$100
- Residential Direct Install Program to help save energy and lower utility bills

Learn more about the SoCalGas Assistance Programs and SoCalGas Business Energy Efficiency Programs

A CULTURE OF RESPONSIBILITY



Advancing a Diverse, Equitable, and Inclusive Culture for All

SoCalGas aims to increase diversity, equity, and inclusion in the workplace and in communities we serve to achieve measurable social impact.

How SoCalGas is continuing to advance a diverse, equitable, and inclusive culture:

- Take actions to lead the utility industry in racial and ethnic diversity representation in leadership roles by 2025²⁹
- Take actions to grow representation of women in leadership roles and overall workforce by 2025³⁰
- Plan to invest \$50M to positively impact diverse and underserved communities over the next five years³¹
- Help diverse businesses meet contractual requirements to work with SoCalGas by increasing supplier participation in Technical Assistance Programs (TAPs) by 30% by 2025
- Increase SoCalGas total annual Diverse Business Enterprise spend to 45% by 2025



Sustainability Pillar:

Championing people





Serving a Diverse Population

With a workforce composed of 70% people of color, SoCalGas employs a diverse population that reflects the communities we serve. For us, doing the right thing means creating a culture in which everyone is seen, heard, and has a sense of belonging.

Our relationships with business partners encourage and strengthen supplier diversity, with a focus on community investments that support safety, sustainability, and social justice. Diversity is fundamental to our business ethics and a lens that focuses all that we do.

The SoCalGas commitment to an inclusive work culture is supported and actively reinforced at every level of the organization. Our CEO established, and chairs, the Executive Council on Diversity, Equity, and Inclusion, made up of a cross-section of SoCalGas executive and management representatives. It provides direction, oversight, and support for the company's Equity Action Plan, focusing on the company's efforts in communities of concern, gender equality, closing the digital divide, paving the way for future careers, supporting the economic stability of our communities, and more.

In 2020, our Supplier Diversity Program spent a record \$884.2 million with over 550 minority, service-disabled veteran, LGBTQ, and women-owned businesses, with over 91% of suppliers located in California. It was the 28th consecutive year SoCalGas exceeded the CPUC goal for supplier diversity programs.

SoCalGas employees are encouraged to participate in one of five Diversity and Inclusion Councils, a Diversity and Inclusion Mentoring Program, our Annual Diversity and Inclusion Summit, or the VALOR program for onboarding veterans.

We invest in solutions that consider the needs of the communities we serve and are developed in collaboration with the communities they will impact.



Learn more about Supplier Diversity and **Diversity and Inclusion at SoCalGas**

A CULTURE OF RESPONSIBILITY



Diversity and Inclusion Building Brighter Futures

At SoCalGas, an investment in our workforce is an investment in the future.

As principal partners of the California State University - Los Angeles (Cal State LA) College of Engineering, Computer Science, and Technology capstone program for over a decade, SoCalGas sponsors senior engineering capstone projects every year.

In recent years projects have focused on advances in hydrogen and other methods of increasing energy sustainability and safety. Ranked the <u>top university for upward mobility</u> in the country, Cal State LA understands the importance of connecting in-classroom learning with in-demand, real life applications.³²

"It is so critical for engineering schools to have strong partnerships with employers so students can interact with working engineers," says Dr. Emily Allen, Cal State LA Dean of the College of Engineering, Computer Science, and Technology. "These connections help students to get exposure to what engineers actually do in the working world."

Daniel Lopez worked on a SoCalGas senior capstone project developing advanced meters with sensors and other safety measures, such as automatic turn-off mechanisms for earthquake or methane leak detection. Daniel says some of the most important skills he learned were related to teamwork.

"The senior design project was critical in my career progression," he says. "I learned to collaborate with people, with different teams, working with my liaison from SoCalGas."

At the completion of his capstone, he received an offer to join the SoCalGas team full-time and has been working as an engineer for three years. He's now the SoCalGas Capstone liaison, supporting the next generation of Cal State LA students. He's also back at Cal State LA as a graduate student, wrapping up his master's thesis in mechanical engineering.

"When you graduate from Cal State LA you have a lot of options of where to go, and I've only had good experiences with SoCalGas," he says. "I can't stress enough how grateful I am for the opportunities that Cal State LA and SoCalGas have given me."

Daniel Lopez Capstone Program Participant







SoCalGas is continually improving employee, contractor, and public safety values and culture by working to develop a best-in-class safety management program.

SoCalGas actions to achieve world-class safety:

- ▶ Train 100% of identified employees in emergency management and incident response each year³³
- Require 100% of approved pipeline construction contractors to have a formal safety management system program as part of contract requirements starting 2023³⁴
- Enhance damage prevention program to decrease the rate of third-party pipeline damages 40% by 2030 compared to a 2020 baseline³⁵
- Aim to achieve zero employee and contractor fatalities each year



B DECENT WORK AND



G: Sustainability Pillars:

Driving resilient operations Achieve world-class safety



A CULTURE OF RESPONSIBILITY



Safety First, Foremost, and Always

As the nation's largest gas distribution utility, the safety of our customers, employees, contractors, and the communities we serve has been — and will remain — our foremost priority.

The SoCalGas safety culture spans more than 150 years and is foundational to our business. Our commitment focuses on three primary areas employee and contractor safety, customer and public safety, and the safety of our gas system.

We are expanding our safety structure with increased leadership commitment, risk management, and continuous improvement — driving organizational adoption and integration of a robust safety management program, reinforcing workforce safety through employee and contractor trainings, and raising awareness through preparedness trainings as first responders in emergency management and response.

We strive to improve and strengthen our safety performance by setting clear measurable goals, assessing our safety performance, reviewing and questioning approaches and assumptions, and learning from and sharing best practices and lessons learned with our stakeholders, including our peers. This safety commitment has guided SoCalGas' past and current safety actions and will guide our future direction.

Learn more about the SoCalGas Safety Management System in the Safety Management System Plan³⁶





Culture of Safety


Enhancing Safety through Innovation

The landscape in California is constantly shifting – literally. While our underground pipeline infrastructure is resilient, we continuously seek innovative ways to prepare for the unexpected.

In 2017, SoCalGas began a <u>fiber optic technology</u> pilot program at select locations on our transmission pipelines.³⁷ The high-tech sensor system continuously monitors the environment to detect changes in temperature, movement, and sound. When triggered, a digital alert is sent to a central monitoring control center for early detection, assessment, and operations deployment to address the safety risk.

At one location of our pilot, the fiber optic technology signaled a potential problem in a pipeline trench under a creek bed due to heavy rainfall after a fire season. The technology provided advance notice for the SoCalGas operations team to have sufficient time to quickly assess the alert and develop a plan to proactively address the situation to prevent impacts to the system.

Pipeline fiber optics technology contributes to early detection, mitigation, and prevention of potential damage providing significant value to infrastructure and public safety.



A CULTURE OF RESPONSIBILITY

24



Safety Initiatives Designed for Continuous Improvement



feedback is encouraged and integrated into decisions, activities, and processes

Creating an environment and culture where

Adapting to dynamic regulatory and operating environments requiring advancements in efficiency, automation, and technology

Developing forums in which our employees feel empowered to suggest and pursue improvements

Improving our effectiveness in achieving strategic objectives

Strengthening our commitment to improve what we do and how we do it 생망

Strengthening our knowledge of safety and compliance by facilitating employee discussions about lessons learned and corrective actions



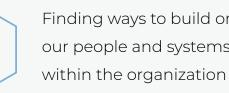
Enhancing business processes and technology to deliver achievable and measurable benefits



Sustaining a culture where leadership demonstrates commitment to our Safety Management System program and its objectives



Measuring the effectiveness of continuous improvement programs to demonstrate advancements and lessons learned



Finding ways to build on the experience of our people and systems already operating



Governance: A Culture of **Responsibility**

As a community partner, we live by our core values and strive to deliver lasting benefits to our stakeholders. To achieve this, sustainability is the responsibility of every employee. Our governance framework aligns all business units with our sustainability strategy, sets clear lines of responsibility, and transparently tracks progress on our goals. This is further strengthened by guidance and collaboration from our parent company, Sempra, to advance our strategic priorities and culture of continuous improvement.

Governance:

- Sempra's Sustainability Steering Committee is the highest-level committee responsible for the oversight of the corporation's risk management and programs related to sustainability and other related matters affecting Sempra and its family of companies.
- SoCalGas' Sustainability Executive Oversight Committee is where senior leaders set the vision, goals, and assess operational priorities, challenges, and opportunities to align with Sempra, the state, and the global sustainability community.
- SoCalGas' Sustainability Program and focus areas are overseen by the Vice President Strategy and Sustainability and Chief Environmental Officer, who reports directly to President Maryam Brown and CEO Scott Drury.
- SoCalGas has a dedicated sustainability team responsible for facilitating sustainability activities in coordination with the company's cross-functional teams.

Strategy

SoCalGas' sustainability strategy is integrated across all its business units. It is also aligned to Sempra's sustainability pillars and supports corporate sustainability and financial reporting requirements. The sustainability focus areas were identified through internal and external stakeholder assessments and industry research. SoCalGas expects to continue to refine its goals and strategies to support its sustainability priorities.

A CULTURE OF RESPONSIBILITY

THE PATH FORWARD

Sempra Sustainability Steering Committee

SoCalGas Executive Leadership

CEO / President / Executive Oversight Committee

Chief Environmental Officer

Sustainability Team

Cross-Functional Working Groups



The Path Forward

For SoCalGas, sustainability is our path to a brighter future for our business and all those we serve - our employees, our customers, and our communities.

We are focused on...

- Advancing a collective and collaborative transition to clean energy, using our resilient infrastructure to transport low carbon fuels.
- Building an environment that supports healthy and thriving communities.
- Accelerating solutions that make clean energy accessible and affordable for our customers.
- Creating a culture of inclusion and sense of belonging.
- Improving the well-being of employees, partners, and customers by embedding safety culture and values in all that we do.

Our goals are ambitious and necessary. They require partnership and collaboration with business partners, customers, regulatory and policy stakeholders, and continued dedication from the 7,800 SoCalGas employees.

The energy evolution is the next chapter in our story of service to Californians.



Endnotes

- For more information, see ASPIRE 2045: Sustainability and Climate Commitment to Net Zero, available at: https://www.socalgas.com/sites/default/files/2021-03/SoCalGas_Climate_Commitment.pdf
- The Role of Clean Fuels and Gas Infrastructure in Achieving California's Net Zero Climate Goal: https://www.socalgas.com/sites/default/files/2021-10/Roles_Clean_Fuels_Full_Report.pdf 2.
- 3. The 17 Goals at the United Nations Department of Economic and Social Affairs, Sustainable Development, available at: https://sdqs.un.org/goals
- For more information, see Assembly Bill 32, available at: https://leginfo.legislature.ca.gov/faces/billNavClient.xhtml?bill_id=200520060AB32 4.
- Sempra Energy's 2020 Corporate Sustainability Report, available at: https://www.sempra.com/sites/default/files/content/files/node-report/2020/SempraEnergy_2020_Corporate-Sustainability-Report.pdf 5.
- Clean fuels are defined as alternative fuels that have a net zero carbon footprint. Hydrogen, biogas, synthetic natural gas, biofuels, and several synthetic gaseous and liquid fuels fall in that category, as long as their production 6. process and their end use do not lead to net-positive carbon dioxide emissions
- Goal of \$400M is an aggregate co-funding target cumulative of 5 years, inclusive of 2021-2025 7.
- 8. Specifically, we aim to provide 20% renewable natural gas to our "core service," as defined by SoCalGas' Tariff Rule No. 23, by 2030
- The Role of Clean Fuels and Gas Infrastructure in Achieving California's Net Zero Climate Goal: https://www.socalgas.com/sites/default/files/2021-10/Roles_Clean_Fuels_Full_Report.pdf 9.
- 10. Injecting Hydrogen Into the Gas Network — A literature search (2015), available at: https://www.hse.gov.uk/research/rrpdf/rr1047.pdf
- 11. SoCalGas Among First in the Nation to Test Hydrogen Blending in Real-World Infrastructure and Appliances in Closed Loop System (September 2021), available at: https://newsroom.socalgas.com/press-release/socalgas-among-first-in-the-nation-to-test-hydrogen-blending-in-real-world
- 12. For more information, see HYET: High Yield Energy Technologies at: https://www.hyetgroup.com/
- 13. SoCalGas to Test Technology that Could Transform Hydrogen Distribution and Enable Rapid Expansion of Hydrogen Fueling Stations, PR Newswire (December 16, 2020), available at: https://www.prnewswire.com/news-releases/socalgas-to-test-technology-that-could-transform-hydrogen-distribution-and-enable-rapid-expansion-of-hydrogen-fueling-stations-301194342.html
- 14. For more information, see Hydrogen's Role in Clean energy to Take the Spotlight in SoCalGas' H2 Hydrogen Home, PR Newswire (December 15, 2020), available at: https://www.prnewswire.com/news-releases/hydrogens-role-in-clean-energy-to-take-the-spotlight-in-socalgas-h2-hydrogen-home-301193178.html
- 15. Senate Bill 1371, available at: https://leginfo.legislature.ca.gov/faces/billNavClient.xhtml?bill_id=201320140SB1371
- 16. Excludes compressor, transmission, and meter and regulator facilities
- 17. Dependent on functional application and availability of vehicle products
- See American Lung Association, "State of the Air Report," 2021, available at: https://www.lung.org/getmedia/17c6cb6c-8a38-42a7-a3b0-6744011da370/sota-2021,pdf 18.
- 19. For more information, see https://ww2.arb.ca.gov/research/research-health-effects-air-pollution
- Climate Change 2014: Impacts, Adaptation, and Vulnerability. Part A: Global and Sectoral Aspects. Available at: https://www.ipcc.ch/site/assets/uploads/2018/02/WGIIAR5-PartA_FINAL.pdf [ipcc.ch]) 20.
- 21. California Air Resources Board, California Greenhouse Gas Emissions for 2000 to 2019 Trends of Emissions and Other Indicators, July 28, 2021, available at: https://ww2.arb.ca.gov/sites/default/files/classic/cc/ca_ghg_inventory_trends_2000-2019.pdf
- 22. The Role of Clean Fuels and Gas Infrastructure in Achieving California's Net Zero Climate Goal, October 2021, available at: https://www.socalgas.com/sites/default/files/2021-10/Roles_Clean_Fuels_Full_Report.pdf
- 23. For more information, see ASPIRE 2045: Sustainability and Climate Commitment to Net Zero, available at: https://www.socalgas.com/sites/default/files/2021-03/SoCalGas Climate Commitment.pdf
- 24. SoCalGas Data Analytics Team Named Most Innovative in the U.S. | SoCalGas Newsroom, available at: https://newsroom.socalgas.com/press-release/socalgas-data-analytics-team-named-most-innovative-in-the-us
- 25. Third-party peer data used to track progress on this goal will be sourced from American Gas Association (AGA); Top 50 IOUs by Total Customers
- Bohn Sarah et. al, Poverty in California Factsheet July 2021, available at: https://www.ppic.org/publication/poverty-in-california/#:~:text=According%20to%20official%20federal%20poverty%20statistics%2C%2012.8%25%20 of the%20 26. lowest%20recent%20rate%20of%2012.4%25%20%28in%202007%29
- 27. 2019 Annual Affordability Report (April 2021) California Public Utility Commission, available at: https://www.cpuc.ca.gov/industries-and-topics/electrical-energy/affordability
- 28. Senate Bill 756, Hueso. Home weatherization services for low-income customers, available at: https://leginfo.legislature.ca.gov/faces/billTextClient.xhtml?bill_id=202120220SB756
- 29. "Leadership role" is defined as a management position of supervisor, team lead, manager, director, and/or officer of the company
- 30. "Leadership role": see endnote 30
- 31. "Diverse" is defined as Black, Indigenous and People of Color, inclusive of American Indian or Alaska Native, Asian, South Asian, Southeast Asian, Black or African American, Hispanic, Latino or Spanish Origin, Middle Eastern or North African, and Native Hawaiian or other Pacific Islander (BIPOC). "Underserved" is defined as people sharing a particular circumstance, such as homelessness, low income, ill, in-crisis, disabled, LGBTQIA, military/veterans immigrants, seniors, youth, and students
- 32. Cal State LA ranked number one in the nation for upward mobility, available at: https://www.calstatela.edu/univ/ppa/publicat/cal-state-la-ranked-number-one-nation-upward-mobilit
- 33. "Identified employees" defined as employees who hold an on-call position in the incident command structure to support incident response
- 34. "Approved pipeline construction contractors" defined as a contractor classified under the North American Industry Classification System (NAICS) code 237120, pre-qualified, and approved by SoCalGas
- 35. Goal is based on anticipated program expansion approval from the California Public Utilities Commission
- 36. SoCalGas 2021 Gas Safety Plan, available at: https://www.socalgas.com/sites/default/files/2021_SoCalGas_Gas_Safety_Plan_Final.pdf
- SoCalGas Breaks Ground on Innovative Fiber Optic Installation to Monitor Pipelines in Real-Time, available at: https://sempra.mediaroom.com/index.php?s=19080&item=137390 37.

A CULTURE OF RESPONSIBILITY

INFORMATION REGARDING FORWARD-LOOKING STATEMENTS

This document contains statements that constitute forward-looking statements within the meaning of the Private Securities Litigation Reform Act of 1995. Forward-looking statements are based on assumptions with respect to the future, involve risks and uncertainties, and are not guarantees. Future results may differ materially from those expressed in any forward-looking statements. These forwardlooking statements represent our estimates and assumptions only as of the date of this document. We assume no obligation to update or revise any forward-looking statement as a result of new information, future events or other factors.

In this document, forward-looking statements can be identified by words such as "believes," "expects," "anticipates," "plans," "estimates," "projects," "forecasts," "should," "could," "would," "will," "confident," "may," "can," "potential," "possible," "proposed," "in process," "under construction," "in development," "target," "outlook," "maintain," "continue," "goal," "aim," "commit," or similar expressions, or when we discuss our guidance, priorities, strategy, goals, vision, mission, opportunities, projections, intentions or expectations.

Factors, among others, that could cause actual results and events to differ materially from those described in any forward-looking statements include risks and uncertainties relating to: California wildfires, including the risks that we may be found liable for damages regardless of fault and that we may not be able to recover costs from insurance, the wildfire fund established by California Assembly Bill 1054 or in rates from customers; decisions, investigations, regulations, issuances or revocations of permits and other authorizations, renewals of franchises, and other actions by (i) the Comisión Federal de Electricidad, California Public Utilities Commission (CPUC), U.S. Department of Energy, U.S. Federal Energy Regulatory Commission, Public Utility Commission of Texas, and other regulatory and governmental bodies and (ii) states, counties, cities and other jurisdictions in the U.S., Mexico and other countries in which we do business; the success of business development efforts, construction projects and acquisitions and divestitures, including risks in (i) the ability to make a final investment decision, (ii) completing construction projects or other transactions on schedule and budget, (iii) the ability to realize anticipated benefits from any of these efforts if completed, and (iv) obtaining the consent of partners or other third parties; the resolution of civil and criminal litigation, regulatory inquiries, investigations and proceedings, and arbitrations, including, among others, those related to the natural gas leak at Southern California Gas Company's (SoCalGas) Aliso Canyon natural gas storage facility; actions by credit rating agencies to downgrade our credit ratings or to place those ratings on negative outlook and our ability to borrow on favorable terms and meet our substantial debt service obligations; actions to reduce or eliminate reliance on natural gas, including any deterioration of or increased uncertainty in the political or regulatory environment for local natural gas distribution companies operating in California; weather, natural disasters, pandemics, accidents, equipment failures, explosions, acts of terrorism, information system outages or other events that disrupt our operations, damage our facilities and systems, cause the release of harmful materials, cause fires or subject us to liability for property damage or personal injuries, fines and penalties, some of which may not be covered by insurance, may be disputed by insurers or may otherwise not be recoverable through regulatory mechanisms or may impact our ability to obtain satisfactory levels of affordable insurance; the availability of electric power and natural gas and natural gas storage capacity, including disruptions caused by failures in the transmission grid or limitations on the withdrawal of natural gas from storage facilities; the impact of the COVID-19 pandemicon capital projects, regulatory approvals and the execution of our operations; cybersecurity threats to the energy grid, storage and pipeline infrastructure, information and systems used to operate our businesses, and confidentiality of our proprietary information and personal information of our customers and employees, including ransomware attacks on our systems and the systems of third-party vendors and other parties with which we conduct business; expropriation of assets, failure of foreign governments and state-owned entities to honor their contracts, and property disputes; the impact at San Diego Gas & Electric Company (SDG&E) on competitive customer rates and reliability due to the growth in distributed and local power generation, including from departing retail load resulting from customers transferring to Direct Access and Community Choice Aggregation, and the risk of nonrecovery for stranded assets and contractual obligations; Oncor Electric Delivery Company LLC's (Oncor) ability to eliminate or reduce its quarterly dividends due to regulatory and governance requirements and commitments, including by actions of Oncor's independent directors or a minority member director; volatility in foreign currency exchange, inflation and interest rates and commodity prices and our ability to effectively hedge these risks; changes in tax and trade policies, laws and regulations, including tariffs and revisions to international trade agreements that may increase our costs, reduce our competitiveness, or impair our ability to resolve trade disputes; and other uncertainties, some of which may be difficult to predict and are beyond our control.

These risks and uncertainties are further discussed in the reports that Sempra has filed with the U.S. Securities and Exchange Commission (SEC). These reports are available through the EDGAR system free-of-charge on the SEC's website, www.sec.gov, and on the company's website, www. sempra.com. Investors should not rely unduly on any forward-looking statements.

This document may include market, demographic and industry data and forecasts that are based on or derived from third-party sources such as independent industry publications, publicly available information, government data and other similar information from third parties. We do not guarantee the accuracy or completeness of any of this information, and we have not independently verified any of the information, market, demographic and industry data and forecasts involve estimates, assumptions and other uncertainties and are subject to change based on various factors, including those discussed above. Accordingly, you should not place undue reliance on any of this information. This report also contains links to third-party websites that are not hosted or managed by Sempra or its family of companies, including SoCalGas. We are not responsible for, nor do we recommend, endorse or support, any information contained on any such third-party websites.

Sempra Infrastructure, Sempra LNG, Sempra Mexico, Sempra Texas Utilities, Oncor and Infraestructura Energética Nova, S.A.B. de C.V. (IEnova) are not the same companies as the California utilities, SDG&E or SoCalGas, and Sempra Infrastructure, Sempra Mexico, Sempra Texas Utilities, Oncor and IEnova are not regulated by the CPUC.

Release Date: January 25, 2022

© 2022 Southern California Gas Company. Trademarks are the property of their respective owners. All rights reserved All photos are for informational purposes. SoCalGas is currently practicing all safety protocols consistent with local and health agency guidelines.



APPENDIX C

SOCALGAS'S REPORT: The Role of Clean Fuels and Gas Infrastructure in Achieving Net Zero Climate Goals



THE ROLE OF CLEAN FUELS

AND GAS INFRASTRUCTURE IN ACHIEVING CALIFORNIA'S NET ZERO CLIMATE GOAL





SoCalGas.

TABLE OF CONTENTS

EXECUTIVE SUMMARY	3
Key findings of this analysis:	6
1: CONTEXT AND INTRODUCTION	14
1.1 The aspiration	14
1.2 The inspiration	16
2: STUDY APPROACH AND METHODOLOGY	21
2.1 Overall methodology	21
2.2 Decarbonization scenarios and assumptions	23
2.3 Decarbonization modeling and fuels infrastructure analysis	27
2.4 Decarbonization scenarios evaluation framework	29
3: STUDY RESULTS: LEAST-COST, LEAST-RISK PATHWAYS AND TRADE-OFFS	31
3.1 System reliability and resiliency	32
3.2 Achieving full decarbonization including in hard-to-abate sectors	36
3.3 Customer conversion challenges	38
3.4 Technical maturity	40
3.5 Affordability	41
4: WHAT A CLEAN FUELS NETWORK WOULD ENTAIL	43
4.1 A Potential clean fuels network in Southern California	43
4.2 Clean fuels use cases	45
4.3 Producing and transporting biogas	48
4.4 Producing and transporting carbon-neutral hydrogen	49
4.5 Carbon management	54
4.6 California efforts underway to create a clean fuels network	56
5: VALUE OF CLEAN FUELS AND A CLEAN FUELS NETWORK	57
6: ESTABLISHING A CLEAN FUELS NETWORK IN SOUTHERN CALIFORNIA	60
6.1 Building the infrastructure	60
6.2 Critical piloting, testing, and research	64
6.3 Transforming the market and scaling up clean fuels	66
7: IMPACTS OF A TRANSITION TO A CLEAN FUELS NETWORK ON RESIDENTIAL	
AND COMMERCIAL CUSTOMER RATES	68
7.1 Overview of impacts of the transition on gas customers	68
7.2 The transition for core (residential and commercial) customers	69
7.3 Average core customer gas rates	71
8: ROADMAP TO SUPPORT THE ENERGY TRANSITION	74



In 2018, California Governor Edmund G. Brown, Jr. signed Executive Order B-55-18, establishing the goal "to achieve carbon neutrality as soon as possible, and no later than 2045, and achieve and maintain net negative emissions thereafter."¹ Achieving carbon neutrality across California's entire economy requires solving a complex challenge: how to boost renewable energy penetration while simultaneously decarbonizing hard-to-abate sectors like heavy industry and aviation, all while operating a resilient affordable energy system as the overall electric load continues to increase.

This technical analysis focuses principally on how decarbonization can succeed in California, the world's fifth largest economy. To achieve carbon neutrality, electricity demand is projected to double or more by 2045, powered by weather-dependent renewables, and there is no known prescriptive pathway or blueprint for fully decarbonizing at this magnitude. This study is designed to inform approaches for decarbonizing and achieving California's climate goals, contributing to collective efforts and a body of work by stakeholders and policymakers that has established California's climate policy leadership. A successful decarbonization pathway in California has applicability for net-zero efforts in Europe, Asia, and elsewhere.

Viable decarbonization pathways must be reliable, resilient and affordable. They offer relatively low technology risk and reduce challenges customers feel in converting their equipment and appliances.² To examine how best to achieve net-zero carbon while managing risk and delivering a reliable, resilient and affordable energy system, this analysis evaluates four potential decarbonization scenarios to address the challenge of meeting California's carbon neutrality goals:

Resilient electrification

- 2 High penetration of clean fuels³
- 3 High penetration of carbon sequestration, and
- 4 No fuels network

¹ State of California, Executive Department, "Executive Order B-⁵⁵⁻¹⁸ to Achieve Carbon Neutrality," September ¹⁰, ²⁰¹⁸, available at: https:// www.ca.gov/archive/gov³⁹/wp-content/uploads/²⁰¹⁸/⁰⁹/⁹.¹⁰.¹⁸-Executive-Order.pdf.

² United States White House, "Executive Order on Tackling the Climate Crisis at Home and Abroad," January ²⁷, ²⁰²¹, available at: https:// www.whitehouse.gov/briefing-room/presidential-actions/^{2021/01/27}/executive-order-on-tackling-the-climate-crisis-at-home-and-abroad/; International Energy Agency, "Net Zero by ²⁰⁵⁰: A Roadmap for the Global Energy Sector," May ²⁰²¹, available at: https://iea.blob.core.windows. net/assets/beceb^{956_0}dcf-⁴d⁷³-⁸⁹fe-¹³¹⁰e³⁰⁴⁶d⁶⁸/NetZeroby²⁰⁵⁰-ARoadmapfortheGlobalEnergySector_CORR.pdf; Rogelj et al., "Mitigation Pathways Compatible with ^{1.5°}C in the Context of Sustainable Development," Intergovernmental Panel on Climate Change Special Report, ²⁰¹⁸, available at: https://www.ipcc.ch/site/assets/uploads/sites/²/^{2019/05}/SR¹⁵_Chapter²_Low_Res.pdf.

³ As discussed in further detail below, "clean" is defined in this analysis as alternative fuels and/or carbon management resulting in a netzero carbon footprint. The term is not intended to suggest or imply any other environmental attribute of the fuels.



Examination of these scenarios is anchored in detailed economy-wide modeling and fuels infrastructure analysis. With carbon net neutrality as the endpoint, each of these prospective scenarios takes into account cross-sector integration. The evaluation considered the following public interest assessment criteria:

- 1) System reliability and resiliency
- 2 Solution for hard to abate sectors
- 3 Customer conversion challenges
- **4** Technical maturity

5 Affordability

Going further, while a range of decarbonization pathways was analyzed, this analysis focuses on the value a clean fuels network can play in supporting California's path to carbon neutrality. Other decarbonization levers, such as electrification and renewable resource deployment, are assessed, primarily to explore and evaluate modeled interaction with the attributes of a clean fuels network. Likewise, the merits of a clean fuels network are considered in concert with these and other decarbonization implements.

This study examines three key questions that need to be answered when evaluating the role of a clean fuels network in California's path to full decarbonization:

- 1) How can full carbon neutrality be achieved, and what considerations inform preferred pathways?
- 2) What is the potential role of clean fuels and a clean fuels network?

3 How could a clean fuels network be established in CA?

Similar to other industry studies, including those commissioned by California Air Resources Board (CARB) and the California Energy Commission (CEC), this analysis relies on detailed decarbonization modeling that integrates demand-side end-use accounting and supply-side capacity expansion modeling, and it incorporates the full range of known energy sources required to achieve a decarbonized future.

The study and its conclusions were reviewed and validated by:

⁴The modeling described herein was performed by an external consultant with deep subject matter expertise. Academic researchers with expertise and published scholarship on the relevant topics provided input on the study as follows:

[•] The modeling assumptions, methodology and conclusions were reviewed and validated by academic researchers at University of California Irvine (UCI) Advanced Power and Energy Program, Dr. Jeff Reed and Professor Jack Brouwer.

Erin M. Blanton, a senior research scholar at the Center on Global Energy Policy at Columbia University's School of International and Public Affairs;

Dr. Lew Fulton, Director of the Sustainable Transportation Energy Pathways Program, of the Institute for Transportation Studies at University of California Davis; Andrew Burke, Research Scientist; Dr. Tri Dev Acharya, Post Doctorate Fellow; and Vishnu Vijayakumar, PhD Candidate.



Reaching beyond existing analytical approaches, this study includes a pioneering approach addressing the complexity of modeling full carbon net neutrality in the energy system, while also considering infrastructure implications for the fuels network. The results consistently highlight the importance of clean fuels to achieve the goal of full carbon net neutrality in an affordable and resilient manner.

The imperative for action is clear, and gas utilities like SoCalGas play a key role in helping reduce and abate emissions. SoCalGas aspires to be a leader in the energy transition and has established a goal of achieving net-zero carbon emissions by 2045 for scope 1, 2, and 3 emissions, in alignment with California's climate goals.⁵ This study is the next step for re-envisioning SoCalGas and how we can achieve our climate leadership aspiration.

Regarding this study's scope, it is worthy to note that the analysis takes on challenges not previously examined in detail by other studies (as far as we are aware), including:

- > Cross-sectoral integration: By envisioning comprehensive integration of the electricity and fuels systems, the analysis considers trade-offs among all energy demands including transportation, residential and commercial buildings, and the industrial sector.
- > Fuels system infrastructure and flexibility: By assessing transmission and delivery infrastructure costs, the analysis more fully assesses the future value of the current natural gas system. Simplifying assumptions are sometimes made in other studies that underestimate this future value, failing to account for the potential to use existing gas pipelines to transport blends of clean fuels.
- Assessing other critical factors particularly resiliency: Many factors beyond cost and reliability must be considered resiliency, customer conversion challenges, technology risk, and hard-to-abate sectors. The value of resiliency such as the ability to avoid system outages and withstand more frequent and extreme weather events is emerging in response to events such as the Texas February 2021 winter storm Uri, and the California weather related blackouts in August 2020. Damages from winter storm Uri exceeded \$20 billion and caused over 100 deaths.⁶

In common with other assessments of pathways to decarbonize energy systems, this study's conclusions are based upon analyses that inevitably involve unknowns. While the analysis of these scenarios is based on thorough modeling and assumptions, more will be learned as California proceeds towards implementation and execution along decarbonization pathways. As new learnings are revealed and uncertain assumptions are better understood, the implications of these scenarios could evolve.

⁵SoCalGas, "ASPIRE 2045: Sustainability and Climate Commitment to Net Zero," March 2021. ⁶National Oceanic and Atmospheric Administration, https://www.ncdc.noaa.gov/billions/events



Key findings of this analysis:

Scenarios resulting in the most successful⁷ decarbonization highlight the importance of a clean fuels approach in reaching carbon neutrality. The three scenarios that performed best against the evaluation criteria express several key distinguishing sources of value and roles of a clean fuels network:

Exhibit ES.1: Assessment of scenarios along selected key criteria



The three scenarios featuring a clean fuels network are more affordable, resilient, and carry less technology risk than the "no fuels network" scenario. The presence of a clean fuels network minimizes challenges in and obstacles to California's energy transition. Based on the analysis herein, a clean fuels network is projected to save California energy customers between \$45 billion and \$75 billion over the course of the next 30 years in avoided costs that would otherwise be needed without a clean fuels network.⁸

Clean fuels are an important component of any solution to decarbonize hard-to-electrify parts of the California economy such as industry, heavy-duty transportation, and aviation.⁹ Benefits include the relative ease of storing energy-dense molecules compared to electric battery storage based on current technology projections, and the specific end-use requirements such as highgrade heat in industry that is challenging to achieve without fuels.

^{7&}quot;Successful" is defined as meeting balanced goals of affordability, resiliency, minimizing customer conversion challenges, ability to solve for hard-to-abate sectors, and technical maturity.

^sThis corresponds to the difference in net present value (NPV) of costs between the No Fuels Network scenario and the other more plausible scenarios over the 2020-2050 period. This study estimates California's economy-wide cost to produce, deliver, and consume energy from 2020-2050. Costs vary depending on the demand side inputs and supply side assumptions and constraints applied to each scenario. Additional details can be found in the Appendix.

⁹Rocky Mountain Institute, "Hydrogen's Decarbonization Impact for Industry: Near-term challenges and long-term potential," January 2020, available at: https://rmi.org/wp-content/uploads/2020/01/hydrogen_insight_brief.pdf; US Department of Energy, Office of Energy Efficiency and Renewable Energy, "Sustainable Aviation Fuel: Review of Technical Pathways," September 2020, available at: https://www.energy.gov/sites/prod/files/2020/09/f78/beto-sust-aviation-fuel-sep-2020.pdf; Ogden, Joan M, "Prospects for Hydrogen in the Future Energy System," University of California, Davis, Institute of Transportation Studies, Research Report UCD-ITS-RR-18-07, March 2018, available at: https://escholarship.org/uc/item/52s28641.



Under the most cost-effective scenarios modeled, clean thermal generation (i.e., hydrogen¹⁰ combustion, biogas combustion, and methane combustion with carbon capture) is critical to maintain the affordability and resilience of the electricity network in a net-zero future. A clean fuels network to support clean thermal generation is the most economical solution modeled.

A clean fuels network supports decarbonization and electrification. Clean fuels and a clean fuels network fill several valuable roles in a decarbonized world. As California decarbonizes and electrifies, a clean fuels network will play an increasingly vital role in providing reliability, resource adequacy, resiliency and peaking capacity. In the most feasible scenarios, renewable generation dramatically increases, resulting in a commensurate decline of annual gas demand for thermal electric generation; however, gas thermal electric capacity remains the same or even increases to provide reliability, as does peak hour demand by thermal generators for fuel. For building decarbonization, electrification and clean fuels (e.g., biofuels) are assumed to varying extents in all scenarios addressed in this analysis. Electrification is presumed to be a cost-effective decarbonization lever and all scenarios assume between 55-95% of building space heating stock is electrified by 2050. A clean fuels network plays several vital roles for buildings including leveraging its reliable underground network to enable resiliency, providing diversification, providing "peaking capacity" in constrained zones, and offering a decarbonization pathway for customer end uses.

A clean fuels network supports "hard-to-abate" sectors. Across all tenable scenarios, a clean fuels network enables full decarbonization by delivering fuels to the hardest-to-abate sectors (e.g., industrials with particular heat processing needs), and it is leveraged to transport new clean fuels such as hydrogen to meet the expected increased demand for new end-users (e.g., hydrogenfueled electric vehicles).

Pipelines to enable carbon management are a critical part of a clean fuels network that advances California's carbon neutrality goals. All the better performing scenarios highlighted a need for carbon capture and utilization, sequestration, or both. The scale of carbon management ranges from 15-30 MMT of CO2 that is captured and either used (e.g., through "power-to-liquids" conversion) or sequestered.

Diversification lowers risk. Pursuing a diverse set of decarbonization levers reduces the risk of over-dependence on any one technology or set of technologies. Continuing to scale different technologies and decarbonization tools can de-risk California's decarbonization pathways in an uncertain environment.

¹⁰References to and use of the word "hydrogen" in this study refer to net-zero emissions hydrogen; green or blue whereby carbon emissions are captured and stored.



Exhibit ES.2: Core Pillars of a Clean Fuels Network

Fuels diversification to create optionality to help de-risk decarbonization



Several public studies have highlighted the importance of clean fuels and a supporting clean fuels network. Those include studies from National Renewable Energy Laboratory (NREL) done for the Los Angeles Department of Water and Power (LADWP)¹¹, the Rocky Mountain Institute's paper titled "Hydrogen's Decarbonization Impact for Industry"¹², the Columbia Center on Global Energy Policy study titled, "Investing in the US Natural Gas Pipeline System to Support Net-Zero Targets"¹³ the American Gas Association's paper titled "Building a Resilient Energy Future: How the Gas System Contributes to US Energy System Resilience"¹⁴, and the Hydrogen Council's main publications¹⁵,¹⁶ among others. These studies are briefly discussed in the body of this report.

¹¹Cochran et al., "LA100: The Los Angeles 100% Renewable Energy Study," National Renewable Energy Laboratory, NREL/TP-6A20-79444, March 2021, available at: https://maps.nrel.gov/la100/report.

¹²Rocky Mountain Institute, "Hydrogen's Decarbonization Impact for Industry: Near-term challenges and long-term potential," January 2020, available at: https://rmi.org/wp-content/uploads/2020/01/hydrogen_insight_brief.pdf.

¹³Blanton et al., "Investing in the US Natural Gas Pipeline System to Support Net-Zero Targets," Columbia Center on Global Energy Policy, April 2021, available at:

https://www.energypolicy.columbia.edu/research/report/investing-us-natural-gas-pipeline-system-support-net-zero-targets.

¹⁴American Gas Foundation, "Building a Resilient Energy Future: How the Gas System Contributes to US Energy System Resilience," January 2021, available at: https://gasfoundation.org/wp-content/uploads/2021/01/Building-a-Resilient-Energy-Future-Full-Report_FINAL_1.13.21.pdf. ¹⁵Hydrogen Council, "Path to hydrogen competitiveness: A cost perspective," January 20, 2020, available at: https://hydrogencouncil.com/wp-content/uploads/2020/01/Path-to-Hydrogen-Competitiveness_Full-Study-1.pdf.

¹⁶Hydrogen Council, "Hydrogen Insights: A perspective on hydrogen investment, market development and cost competitiveness," February 2021, available at: https://hydrogencouncil.com/wp-content/uploads/2021/02/Hydrogen-Insights-2021-Report.pdf.



A clean fuels network can take significant advantage of a re-purposed infrastructure that offers an efficient means of transporting the significant volumes of clean fuels needed in the most tenable scenarios:

- California could use existing infrastructure to accelerate clean fuels adoption. Biogas, synthetic natural gas, and hydrogen blending all provide tools to achieve decarbonization goals without major changes in infrastructure. Some clean fuels such as biogas and synthetic natural gas are "drop-in fuels" which, when processed to meet gas quality standards, can be immediately used wherever traditional natural gas is used today. These zero- or even negative-carbon fuels could therefore be transported by today's infrastructure. International studies performed on pipelines and related infrastructure show that hydrogen can be blended in limited amounts (e.g., 20% by volume) into existing natural gas pipelines. Furthermore, much of today's infrastructure, including rights of way, can be repurposed to be dedicated to hydrogen. For example, 69% of the pipelines needed to build a European Hydrogen Backbone could come from re-purposing existing natural gas pipelines.¹⁷
- > A dedicated hydrogen delivery infrastructure can be the most efficient way to deliver pure hydrogen for specific end-uses: A dedicated hydrogen transportation network is a costeffective means for delivering hydrogen at scale to high volume end-uses, such as industrial customers and transportation hubs (e.g., ports and airports).
- Carbon management transportation: Studies have found carbon capture, utilization, and storage to be essential to reaching net-zero energy systems¹⁸; and that specific end-uses -- such as cement can rely on carbon capture as the most economic method of decarbonization. The carbon from these point sources that is not co-located with a utilization or sequestration site will need to be transported. CO2 pipelines are the most cost-effective way to transport CO2 at scale over long distances.

While the benefits of a clean fuels approach are clear relative to modeled alternatives, significant investment with the right capabilities, and likely market transformation, are needed:

Achieving the public benefits of clean fuels and clean fuels infrastructure will require significant investment through 2050.¹⁹ The most tenable scenarios highlight the value of a clean fuels network in helping achieve the most affordable and resilient decarbonization pathways. Projected potential clean fuels investment needed through 2050 includes:

¹⁷Gas for Climate: A path to 2050, "Extending the European Hydrogen Backbone: A European Hydrogen Infrastructure Vision Covering 21 Countries," p. 11, April 2021, available at: https://gasforclimate2050.eu/wp-content/uploads/2021/06/European-Hydrogen-Backbone_ April-2021_V3.pdf.

¹⁸Princeton University, "Net-Zero America: Potential Pathways, Infrastructure, and Impacts," December 15, 2020, available at: https://acee. princeton.edu/rapidswitch/projects/net-zero-america-project/; AGU Advances, "Carbon-Neutral Pathways for the United," January 14, 2021, available at: https://acupubs.onlinelibrary.wiley.com/doi/10.1029/2020AV000284.

available at: https://agupubs.onlinelibrary.wiley.com/doi/10.1029/2020AV000284. ¹⁹Based on high level estimates for utility and market participant investment in SoCalGas territory based on the high-carbon-sequestration scenario.



~\$10 billion for hydrogen production

 ~\$35 billion for upgrades to current systems for hydrogen blending and development of new hydrogen pipelines and storage

• ~\$5 billion for developing carbon pipelines to transfer carbon from "source" to "sink"

• ~\$10 billion to develop refueling stations for hydrogen vehicles and deployments of fuel cells (e.g., in wildfire zones) to drive critical resiliency needs

• This could be in addition to one-time costs and ongoing savings associated with decommissioning sections of the gas pipeline network where full electrification may occur.

Projected investments would occur across the energy supply chain within the SoCalGas service territory, potentially driven by a combination of utility and energy market participants.

- > Market transformation will be needed for California to successfully meet its decarbonization goals. Taking steps to have a clean fuels network in place in time to meet the levels of clean fuels and carbon management called for in the most tenable scenarios calls for rapidly scaling up activity today for several reasons, including: lead times to conduct piloting, testing and demonstration; providing adequate planning signals to end-use customers (e.g., industry, transportation); and facilitating more rapid scaling of hydrogen production.
- California can be a clean fuels leader in North America if there is public and private sector support to accelerate the market transformation; this is similar to the market transformation of renewables on the electric grid stimulated by California over the past 20 years. Investments are needed to drive critical clean fuel technologies down the cost curve, pilot their use in California's specific context, and build the supporting infrastructure to deliver these fuels.
- Current cost allocation and ratemaking mechanisms should be re-aligned to support the > evolution to a clean fuels network. This would entail equitably allocating costs to beneficiaries of the network and help mitigate the risk of some customers facing rising rates in the future. Today's natural gas transmission and distribution providers are compensated primarily by residential and small business customers who pay largely based upon a volumetric rate. While a clean fuels network could potentially continue to meet residential and small business customer demand for natural gas, total demand is anticipated to decrease over time across all of the more affordable scenarios, driven by both building electrification and reduced use of natural gas power generators. Conversely, increasing electrification amplifies the need for and value of peak hourly and firm dispatchable energy delivery provided by the gas grid today, and a clean fuels network in the future. Thus, the value of gas transportation and delivery services is expected to transition to providing benefit for electric customers to meet evolving peak, reliability and resiliency needs amplified by increasing renewable deployment and electrification in homes and businesses. Updated cost allocation across all beneficiaries would more equitably spread costs and mitigate potentially increasing rates to remaining residential and small business customers.



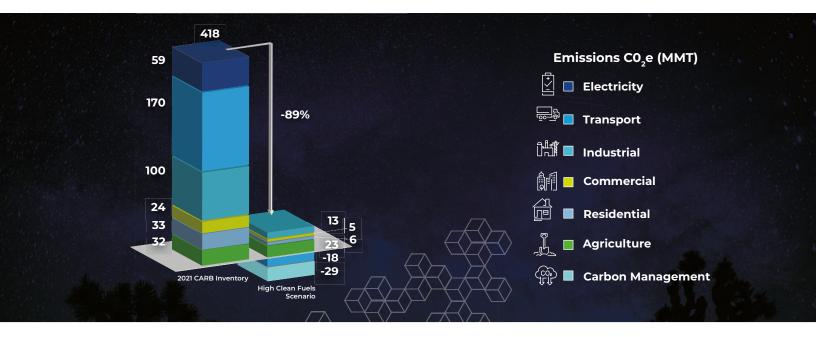
- > The transition to a net-zero carbon California and a supporting clean fuels network requires further analysis, research, piloting and testing to progress towards a reliable and sustainable transition. Additional research, analysis, and pilot design can address many unanswered questions and thus reduce the risk of potential negative consequences. For example:
 - Testing carbon capture and sequestration (CCS) at scale in California's reservoirs²⁰
 - Expanded testing of blending hydrogen in existing infrastructure
 - Understanding the impact of blended hydrogen more closely on California customers' equipment, and where necessary how certain customers would transition to "hydrogen-ready" equipment
 - Assessing prospective pathways for scaling up electrification, thoroughly evaluating potential areas for decommissioning of the gas grid and planning for any needed transition ahead of time.

SoCalGas and regulated gas distribution utilities can provide several important capabilities to help drive the creation and operation of a clean fuels ecosystem. At present, SoCalGas can leverage its transmission and delivery infrastructure to continue to transport "drop-in-fuels" such as biogas and synthetic natural gas as well as blend-in hydrogen. Furthermore, SoCalGas has a long history of successfully engineering, funding, building, and operating critical energy infrastructure in California. SoCalGas can use these capabilities to support the development and operation of a clean fuels ecosystem to assist California in achieving its net-zero goals.

²⁰Peridas, G., "Permitting Carbon Capture & Storage Projects in California," Lawrence Livermore National Laboratory, LLNL-TR-817425, February 2021, available at: https://www-gs.llnl.gov/content/assets/docs/energy/CA_CCS_PermittingReport.pdf (noting that California will need to deploy CCS to fully decarbonize and providing prospective pathways for permitting and deployment).



Exhibit ES.3 Modeled 2045 California Emissions Reductions by Segment – High Clean Fuels Scenario²¹:



Attaining the public benefits provided by a clean fuels ecosystem to achieve climate goals requires supportive statewide policies to help moderate costs, reduce risk, channel capital, and maintain a reliable, resilient energy system:

Reducing energy customer emissions will require continued investment in the safety and reliability of the existing infrastructure to transport the low carbon fuels needed to meet reduction targets and get to net-zero. Many energy customers will need clean fuels, such as biogas and hydrogen, to decarbonize and achieve emissions targets and limits. Transportation and distribution infrastructure must be able to deliver the energy needed by those that will continue to rely on gaseous fuels. State policies should support the needed investment including by leveraging the emissions reduction capabilities of the gas system.

²¹ - "Carbon Management" refers to strategies for capturing and storing carbon, including sequestration in natural and working lands.



- > A comprehensive statewide strategy is needed to supply customers with the clean, renewable and/or carbon-neutral fuels they need to reduce their respective emissions. Achieving netzero emissions will require scaling up production and supply of clean fuels such as hydrogen and biomethane. As discussed below, numerous countries around the globe recognize the value of a clean fuels network and are advancing supportive and transformative policies. Policies to enable scaleup and investment for sufficient supplies of clean fuels at the needed levels and a rate of deployment, such as a clean fuels procurement standard, are necessary to accelerate use and availability.
- Planning policies focused on an integrated energy system are needed to manage affordability and resiliency. Energy planning and policies should recognize that electricity, traditional gas and clean fuels complement each other for achieving decarbonization requirements. Thus, infrastructure and resource adequacy planning should take an integrated energy system approach to seek achievement of the greatest public interest benefits.





1.1 The Aspiration

California has set a goal of carbon neutrality by 2045²² as it accelerates its response to climate change. SoCalGas and other state utilities play an essential role in the collective effort to address the challenges of climate change and to achieve California's carbon neutrality goals. In line with the need for action and SoCalGas's aspiration to be at the forefront of the energy transition, SoCalGas recently established a goal to achieve net-zero carbon emissions by 2045 for scope 1, 2, and 3 emissions, aligned with the state's climate goals.²³

Driving to full carbon neutrality across all of California's economy introduces complex challenges. One example: identifying decarbonization pathways that are applicable to all sectors. This can be particularly challenging for sectors such as heavy industry, heavy-duty transportation, aviation, and shipping given their particular energy needs and the need for coordination across state lines. A second challenge centers around identifying reliable firm capacity to support increasing weatherdependent renewable energy deployment and electric load growth.




Exhibit 1.1 California Emissions and Targets

It will be crucial to address these and similar challenges while striving for reliability and resiliency in the energy system to withstand more frequent and more extreme weather events, wildfires, and droughts. The necessary response to the challenges of a changing climate will have profound effects on the way energy is produced, transported, and consumed. The ultimate goal for addressing these challenges is to provide clean, resilient, affordable, and safe energy for California.

This report lays out the potential role that clean fuels and a supporting clean fuels network play in helping to achieve this ultimate goal and overcoming some of the challenges in achieving carbon neutrality.²⁴ Clean fuels are defined in this analysis as alternative fuels that have a net-zero carbon footprint. Hydrogen, biogas, synthetic natural gas, biofuels and several synthetic gaseous and liquid fuels fall in that category as long as their production process and their end use do not lead to net-positive CO2 emissions:

²²State of California, Executive Department, "Executive Order B-55-18 to Achieve Carbon Neutrality," September 10, 2018, available at: https://www.ca.gov/archive/gov39/wp-content/uploads/2018/09/9.10.18-Executive-Order.pdf.

²³SoCalGas, "ASPIRE 2045: Sustainability and Climate Commitment to Net Zero," March 2021, available at:

https://www.socalgas.com/sites/default/files/2021-03/SoCalGas_Climate_Commitment.pdf.

²⁴This study provides an in-depth assessment of the role a clean fuels network could play to enable a decarbonized California with focus on the benefits from and approaches for scaling up clean fuels supply and infrastructure. It does not go into equivalent depth on non-fuels related infrastructure opportunities and deployment.



- Carbon-neutral hydrogen is defined herein as hydrogen produced with a net-zero carbon footprint. Green hydrogen is considered carbon neutral as it is produced through electrolysis from renewable electricity, a process that splits water into hydrogen and oxygen molecules through the passage of electric current and produces no CO2 emissions. Blue hydrogen, on the other hand, is produced from fossil methane (natural gas) in a reformation reaction with capture of CO2 emitted in the process. For blue hydrogen to be considered carbon-neutral, the associated carbon footprint along the value chain of fossil methane production and transportation as well as non-captured emissions in the hydrogen production process have to be offset.
- Biogas is comprised of non-fossil methane molecules, and can be produced from different feedstocks, including waste gases (such as those emitted from landfills, wastewater treatment plants, and dairy farms), and wet biomass (such as algae or forest residue).
- > Synthetic natural gas can be produced by combining hydrogen and CO2 captured from any carbon emitting process, in a process called methanation. As long as the hydrogen is carbon neutral and the captured carbon is from the atmosphere (via biomass or direct air capture), the produced natural gas is carbon neutral since its combustion returns the previously captured carbon to the atmosphere with no net increase in CO2 concentrations.
- > **Biofuels** are fuels produced from biomass and could be gaseous or liquid, although most common biofuels are liquid, such as bioethanol and biodiesel. Their carbon footprint may vary widely depending on upstream emissions but can even be carbon negative.
- Synthetic liquid fuels can be produced through clean routes by using carbon neutral hydrogen and combining it with net-neutral CO2 in processes that result in longer hydrocarbon chains. Fischer-Tropsch is one common synthesis method.²⁵

To move these fuels and their precursors (including CO2) from their sources to end-uses so that supply can meet demand, a clean fuels network is required. This network can be comprised of elements for capture, transportation, storage, and final delivery of molecules, such as pipelines, trucks, storage tanks/caverns/reservoirs, fuel cells, refueling stations, etc. (see Chapter 2 for more detail). Across the globe, governments, utilities, research institutions and businesses have recognized the value a clean fuels network provides for the energy transition.²⁶

²⁵The Fischer-Tropsch process is a catalytic chemical reaction in which carbon monoxide (CO) and hydrogen (H2) in the syngas are converted into hydrocarbons.

²⁶For example, Germany and Chile are both countries with a National Hydrogen strategy. (German Federal Ministry for Economic Affairs and Energy, "National Hydrogen Strategy," October 2020, available at: https://www.bmwi.de/Redaktion/EN/Publikationen/Energie/thenational-hydrogen-strategy.pdf?__blob=publicationFile&v=6; Chile Ministerio de Energia, "The National Green Hydrogen Strategy of Chile," March 2021, available at: https://fch.cl/wp-content/uploads/2021/03/20210309-Chilean-National-Green-H2-Strategy.pdf.) Both countries have signed an accord to boost international hydrogen cooperation to further both their national hydrogen strategies. (Reuters, "Germany and Chile sign accord to boost hydrogen cooperation," June 29, 2021, available at: https://www.reuters.com/business/energy/germany-chilesign-accord-boost-hydrogen-cooperation-2021-06-29/.) The US Department of Energy's National Renewable Energy Lab (NREL) supported the Joint Institute for Strategic Energy Analysis on a report on the role of natural gas in deep decarbonization. (NREL, "Considering the Role of Natural Gas in the Deep Decarbonization of the U.S. Electricity Sector, Natural Gas and the Evolving U.S. Power Sector Monograph Series: Number 2," February 2016, available at: https://www.nrel.gov/docs/fyl6osti/64654.pdf.) Globally, businesses as part of the Hydrogen Council are exploring the role of hydrogen in the energy transition. (Hydrogen Council, "Hydrogen Scaling Up: A Sustainable Pathway for the Global Energy Transition," November 2017, available at: https://hydrogencouncil.com/wp-content/uploads/2017/11/Hydrogen-scalingup-Hydrogen-Council.pdf.)





1.2 The Inspiration

While California has its unique context, it can look to countries that have already embarked on similar decarbonization journeys to understand the role clean fuels and a clean fuels network can play in achieving deep decarbonization.

There are three key challenges that other regions tackling climate change are also working to solve: (1) transitioning to a decarbonized energy system while maintaining system resiliency and affordability; (2) decarbonizing hard-to-abate sectors such as industry and heavy-duty transportation; and (3) reducing risk along the transition to full decarbonization as technologies mature and policies evolve. The analyses supporting this study, and learnings from around the world, demonstrate that a clean fuels network is important to solve these challenges.

Germany is a global leader in decarbonization, quickly ramping renewable capacity in the 2000s to 2010s. As Germany has pushed further towards decarbonization, it has realized the need for clean fuels. Germany is making strides in developing a clean fuels infrastructure, initiating a National Hydrogen Strategy which includes a \$10 billion stimulus package to ramp up clean fuels technologies and international partnerships. With a forecasted hydrogen demand of approximately 100 TWh by 2030, up to 5 GW of total electrolyzer capacity is to be built by 2030. Germany's National Hydrogen Strategy highlights the use of green hydrogen to replace grey hydrogen in the steel, cement, and chemical industries as a main goal.²⁷ To deliver this hydrogen from production sites to demand, the German gas Transmission System Operators (TSOs), have presented a map of a 5,900 km of hydrogen pipeline network, 90% of it envisioned to be developed leveraging existing natural gas pipelines. The TSOs plan to build out 1,200 km by 2030, with 1,100 km of this built from repurposed natural gas pipelines.²⁸

Japan's Green Growth Strategy includes hydrogen and clean fuels more broadly to help the country reach a carbon-neutral future. Japan is committing \$19 billion to support green technologies, including the development of technology that uses hydrogen as a fuel for thermal power generation, while also anticipating widespread use of hydrogen for transportation and industry. Japan is pioneering the production of liquified hydrogen and the development of a global hydrogen supply chain, starting with routes between Australia and Japan.²⁹

²⁷German Federal Ministry for Economic Affairs and Energy, "National Hydrogen Strategy," pp. 9-10, October 2020, available at: https://www.bmwi.de/Redaktion/EN/Publikationen/Energie/the-national-hydrogen-strategy.pdf?__blob=publicationFile&v=6.
²⁸FNB Gas, "Transmission system operators publish H2 starter network 2030," May 14, 2020.

²⁹Japanese Ministry of Economy, Trade, and Industry, "Green Growth Strategy Through Achieving Carbon Neutrality in 2050," December 2020, available at: https://www.meti.go.jp/english/press/2020/1225_001.html.



 $\left(1\right)$

The United Kingdom set a target of net-zero greenhouse gas emissions for all sectors by 2050. Its recently released "Industrial Decarbonization Strategy" specifically explores how to enable decarbonization of industry, while maintaining a competitive industrial sector. The UK assessment concludes that several different technologies will be required to enable full industrial decarbonization, including low carbon hydrogen, carbon capture utilization and storage (CCUS), and electrification, along with energy efficiency.³⁰ The UK Hydrogen Strategy establishes a target of 5GW of low carbon hydrogen production by 2030 that could deliver total emissions savings of approximately 41MtCO2e between 2023 and 2032. Beyond the industrial sector, the UK is exploring hydrogen for buildings and transportation, while supporting domestic production of low carbon hydrogen.³¹ The UK's work on hydrogen blending and hydrogen pipelines is described in Chapter 4.

The European Hydrogen Backbone (EHB) Initiative, a consortium of European gas TSOs, analyzed the need for hydrogen infrastructure in Europe to support the EU's climate goals, and assessed the potential to retrofit existing pipeline infrastructure for hydrogen. The EHB's latest report, released April 2021, highlights the need for almost 40,000 km of dedicated hydrogen pipeline by 2040; the analysis estimates that approximately 70% of that pipeline can leverage repurposed existing natural gas infrastructure.

The EHB concludes that this pipeline can connect industrial clusters and connect sources of hydrogen supply to hydrogen demand centers across the EU.³² Leaders in California are evaluating similar approaches to full decarbonization. For example, Los Angeles Department of Water and Power (LADWP) has expressed the need to include hydrogen in its 100% renewable electricity plans. In light of this, LADWP is funding the conversion of the coal-fired Intermountain Power Plant to run on a blend of hydrogen and natural gas in the near-term, and ultimately convert it to a 100% green hydrogen-powered thermal plant.³³

These global case studies demonstrate that, as countries analyze pathways and take on the specific challenges of decarbonizing hard-to-abate sectors and maintaining system resiliency with renewables, clean fuels are a major part of the solution. As seen from the examples in Germany, Japan, the UK, the EU, and others, many regions recognize this need and are already committing substantial capital towards clean fuels production and delivery.

³⁰Government of the United Kingdom, Secretary of State for Business, Energy & Industrial Strategy, "Industrial Decarbonisation Strategy," March 2021, available at: https://assets.publishing.service.gov.uk/government/uploads/system/uploads/attachment_data/file/970229/ Industrial_Decarbonisation_Strategy_March_2021.pdf.

³¹Government of the United Kingdom, "The Ten Point Plan for a Green Industrial Revolution: Building back better, supporting green jobs, and accelerating our path to net zero," pp. 10-11, November 2020, available at: https://assets.publishing.service.gov.uk/government/uploads/ system/uploads/attachment_data/file/936567/10_POINT_PLAN_BOOKLET.pdf.

³²Gas for Climate 2050, "Extending the European Hydrogen Backbone," April 2021, available at: https://gasforclimate2050.eu/wp-content/ uploads/2021/06/European-Hydrogen-Backbone_April-2021_V3.pdf. Assumptions from the EHB's 2020 report are a basis for the clean fuels infrastructure sizing assumptions used in this analysis, as explained in the technical appendices. (See Appendix B).

³³Los Angeles Department of Water and Power, "The Intermountain Power Project & Green Hydrogen," Presentation, November 13, 2020, available at: https://ww2.arb.ca.gov/sites/default/files/2020-07/ladwp_cn_fuels_infra_july2020.pdf.



the key alternatives.³⁴

CONTEXT & INTRODUCTION

Furthermore, prominent public studies highlight the importance of clean fuels and a supporting clean fuels network. The Los Angeles 100% Renewable Energy Study by LADWP and NREL ("LA100") expresses the need for "renewably produced and storable fuels" to maintain reliability in the power sector. The study shows that pathways to 100% decarbonization diverge on how to meet the last 10%–20% of energy demand that cannot be met by existing renewable and conventional storage technologies, and that the main solution currently available to maintain a reliable system that can withstand extreme events is to store and use renewable fuels, with hydrogen and biofuels being

Likewise, a recent published study by the Environmental Defense Fund and Clean Air Task Force concludes that affordable and reliable decarbonization in California requires "firm clean power" comprised of "carbon-free power sources that can be relied on whenever needed, for as long as they are needed."³⁵ Firm clean power resources, according to the study, include hydrogen made without life-cycle emissions, as well as geothermal, next generation nuclear and net carbon neutral natural gas-fired power plants equipped with CCS. The study explains that "clean firm technologies complement renewable energy to ensure reliability while keeping whole system costs low. We also find that having more than one clean firm power option helps reduce costs even further."³⁶

An in-depth decarbonization analysis by the Columbia University Center on Global Energy Policy asserts that "for many of the needs natural gas currently meets, the eventual replacement may be zero-carbon gaseous fuels (e.g., hydrogen, biogas)."³⁷ It notes that "[1]hese fuels may play a significant role in supporting reliability and making the energy transition more affordable—but they, too, will require a pipeline network for efficient delivery to markets and end users." The analysis expresses several salient observations and conclusions regarding the complementary relationship between gas infrastructure and electrification explaining that:

- Retrofitting and otherwise improving the existing pipeline system is not a choice between natural gas and electrification or between fossil fuels and zero-carbon fuels
- Investments in existing infrastructure can support a pathway toward wider storage and delivery of cleaner and increasingly low-carbon gases while lowering the overall cost of the transition and ensuring reliability across the energy system
- > In the same way that the electric grid allows for increasingly low-carbon electrons to be transported, the natural gas grid should be viewed as a way to enable increasingly low-carbon molecules to be transported.

³⁴Cochran et al., "LA100: The Los Angeles 100% Renewable Energy Study," National Renewable Energy Laboratory, NREL/TP-6A20-79444, Executive Summary, p. 14, available at: https://maps.nrel.gov/la100/report.

³⁵Long et al., "Clean Firm Power is the Key to California's Carbon-Free Energy Future," Issues in Science and Technology, March 24, 2021, available at: https://issues.org/california-decarbonizing-power-wind-solar-nuclear-gas/.
³⁶Ibid.

³⁷Blanton et al., "Investing in the US Natural Gas Pipeline System to Support Net-Zero Targets," Columbia Center on Global Energy Policy, p. 6, April 2021, available at:

https://www.energypolicy.columbia.edu/sites/default/files/file-uploads/GasPipelines_CGEP_Report_081721.pdf.





In effect, the Columbia study explains that scale-up efforts supported by policy initiatives for decarbonizing fuels can and should follow the successful pathway for developing and scaling up approaches and tools for decarbonizing the electric grid, which have been underway since the turn of the century.

The American Gas Foundation highlights the resiliency value of the gas system, emphasizing that it is important to differentiate between the gas system, which is the pipeline and storage infrastructure, and the natural gas molecules that flow through it. Today, the gas system is mostly used to transport traditional gas, but it can be leveraged to transport clean fuels. An underground system, less exposed to physical disruption, has greater inherent operational flexibility and resiliency. Therefore, the gas network provides a form of resilient energy storage, with long duration and seasonal storage capabilities.³⁸

The Rocky Mountain Institute highlights the critical role hydrogen plays in decarbonizing industry: "When considering what a global energy system on a 1.5°C or 2°C pathway will look like by 2050, hydrogen consistently plays a critical role as an energy carrier. The industrial processes used in the production of things like steel, cement, glass, and chemicals all require high temperature heat. For these hard-to-abate sectors, there is essentially no way to reach net-zero emissions at the scale required without using hydrogen."³⁹

The International Renewable Energy Agency, the Energy Transitions Commission, and the Hydrogen Council expect that by 2050 as much as 18% of final energy consumption will be provided by hydrogen.⁴⁰ ⁴¹ ⁴² Given the high potential for CO2 abatement and the large-scale offtakers such as industrial steel producers and shipping companies, demand can be achieved at scale and significantly accelerate the learning curve for electrolysis, bringing technology costs down.

With the trend of declining costs of carbon neutral hydrogen production over the next decade and beyond, the Hydrogen Council highlighted the significant potential of carbon neutral hydrogen to decarbonize over 22 end-uses including industry, heavy duty-trucking, and blending of hydrogen into existing gas pipelines. The competitiveness of green hydrogen would stem from a total cost of ownership (TCO) perspective as well as other drivers such as environmental regulations, customer demand, and lower cost of capital for Environmental Social and Governance (ESG)-compliant investments.

https://hydrogencouncil.com/wp-content/uploads/2017/11/Hydrogen-scaling-up-Hydrogen-Council.pdf. ⁴²Energy Transitions Commission, "Mission Possible: Reaching Net-Zero Carbon Emissions From Harder-to-Abate Sectors

³⁹Rocky Mountain Institute, "Hydrogen's Decarbonization Impact for Industry: Near-term challenges and long-term potential," January 2020, available at: https://rmi.org/wp-content/uploads/2020/01/hydrogen_insight_brief.pdf.

⁴⁰International Renewable Energy Agency, "Global Energy Transformation: A Roadmap to 2050," 2019, available at:

https://www.irena.org/-/media/Files/IRENA/Agency/Publication/2019/Apr/IRENA_Global_Energy_Transformation_2019.pdf. ⁴¹Hydrogen Council, "Hydrogen Scaling Up: A Sustainable Pathway for the Global Energy Transition," p. 21, November 2017, available at:

by Mid-Century," November 2018, available at: https://www.energy-transitions.org/publications/mission-possible/.

⁴³Hydrogen Council, "Hydrogen Insights: A perspective on hydrogen investment, market development and cost competitiveness,"



This study examines three key questions that need to be answered when evaluating the role of a clean fuels network in California's path to full decarbonization:

How can full carbon neutrality be achieved, and what are important considerations in defining preferred pathways?

- 2) What is the potential role of clean fuels and a clean fuels network?
- B How could a clean fuels network be established in California?

The next chapters address these critical questions. First, Chapter 2 details the study approach and modeling methodology and starts to lay out the important considerations of question 1. Chapter 3 presents the results of different modeled pathways and how they compare across important criteria and trade-offs. Chapters 4 and 5 present a more detailed view into what a clean fuels network would entail, and then discuss the value of clean fuels and of a clean fuels network in California's decarbonization effort. Chapter 6 considers what it would take to establish a clean fuels network in Southern California. Chapter 7 discusses the potential impacts of the network transition on residential and commercial customers, and Chapter 8 answers question 3 by laying out a high-level roadmap for SoCalGas's prospective role in establishing a clean fuels network in California.





2.1 Overall Methodology

California's target of carbon neutrality requires a new level of economy-wide systems modeling that tackles the complexity of 100% emissions reductions (as opposed to lower percentages which are less complex to model and achieve), enables cross-sector optimization coupling across electric, fuels and transport, and appropriately accounts for the cost and value of gas transmission and distribution infrastructures – which, as far as we are aware, has previously not been sufficiently analyzed.

The technical analyses described here are among the first of their kind and aim to model these system impacts, thus helping to account for the following critical features of a decarbonized California:

- Full carbon neutrality: The importance of a clean fuels network becomes clearer when solving for full carbon neutrality, not just carbon reduction. Overall, economy-wide models have a good grasp and tend to largely align on the initial set of levers critical to achieving deep levels of decarbonization (e.g., deploying significant renewables to decarbonize power generation, transitioning vehicle fleets off of petroleum products, etc.). However, achieving full carbon neutrality is significantly harder and the pathway is more uncertain. This less-understood, last 20% of emissions is where this analysis finds that fuels and carbon management play a particularly critical role.
- > Cross-sectoral integration: This analysis comprehensively integrates the electricity, transport, and fuels systems – the full energy picture. It considers all energy demands including transportation, residential and commercial buildings, and the industrial sector. Fuel production (e.g., electrolysis/ power-to-gas) represents an opportunity not only as a large new flexible load to balance the electric system but also for displacing traditional fuels with decarbonized fuels, especially for hard-to-electrify segments of the transportation and industrial sectors.
- Fuels system infrastructure and flexibility: The complex transmission and distribution infrastructure needs for both the fuels and electric systems have historically not been assessed with sufficient granularity to quantify the real tradeoffs between moving electrons and moving clean molecules. Serving energy demand with weather-dependent renewables compels more granular analyses due to inherent renewable variability and the consequent need for flexibility, as currently provided by natural gas, as a system attribute. In order to better represent the costs of transitioning the fuels system, this work includes an initial analysis of the key investments needed to build out a clean fuels network: retrofits/upgrades required to accommodate higher hydrogen blends; infrastructure for hydrogen and carbon management; decommissioning with associated costs and savings, and downstream infrastructure requirements, such as fuel cells and hydrogen refueling stations.



- In addition, the analysis also considers necessary investments in electric transmission and distribution. Transmission of electricity is modeled to expand between regions by a maximum of ten times the present-day capacity over the study horizon. Expanding transmission has an associated cost per additional megawatt of capacity that is specific to each modeled transmission corridor. For distribution, the model tracks the peak load across sectors (including residential, commercial, and industrial), and scales capital costs for electric distribution according to load increase, while scaling operation and maintenance cost with the number of customers, at an assumed rate of 1% per year. This analysis, considering costs for both gas and electric infrastructure investments, provides insights into the opportunities and challenges, and also identifies areas where additional research and analysis is needed. Further details are included in the Appendix.
- > Assessing other critical factors: Many factors beyond cost, such as customer impacts and system resiliency, are important to consider. Scenarios must be carefully defined and infrastructure costs appropriately included to also consider system designs that can deliver against a broader set of goals beyond reliability, decarbonization, and costs.

Accounting for the full complexity and costs of both the electric power and fuels infrastructures is critical to evaluate possible pathways and chart the most beneficial path forward more accurately. Joint planning and careful evaluation among and between electric power and fuel supply systems are needed to understand system and local resiliency and reliability tradeoffs. The methodology used in this study consisted of three major steps:

- Defining modeling objectives and relevant decarbonization scenarios: the key objective was to test different pathways to reach California climate goals of carbon neutrality by 2045. The optimization was based on least cost, and then a qualitative analysis that layered in other important considerations beyond costs was conducted to compare scenarios more holistically.
- 2 Conducting decarbonization modeling: this study is anchored on detailed decarbonization modeling that integrates demand-side end-use accounting and supply-side capacity expansion modeling, similar to the modeling done to support other California decarbonization studies, including those conducted by CARB, the CEC, and Southern California Edison. One key aspect of this modeling exercise is that all tested scenarios target 100% carbon neutrality. This effort did include some simplifying assumptions to account for emissions driven by non-energy and non-CO2 gases to attempt to align the modeling to achieve full GHG neutrality in California. However, there are significant studies and active ongoing scientific debate that could change the fundamentals of greenhouse gas emissions accounting of different technologies. Some examples of active scientific investigation include the true lifecycle emissions across all greenhouse gas sources (e.g., methane and CO2) of blue hydrogen, the amount of CO2 emissions that could occur from land-use accounting for climate driven events like drought and wild-fires in California, and the pace of phasing out "bunkering"⁴⁴ in sectors like aviation.
- 3 Conducting clean fuels infrastructure analysis: layered on top of the decarbonization analysis was a system-level analysis, conducted to determine the costs associated with different potential configurations of a clean fuels network. This exercise has not been previously done for California (or for other US jurisdictions) as far as we are aware.

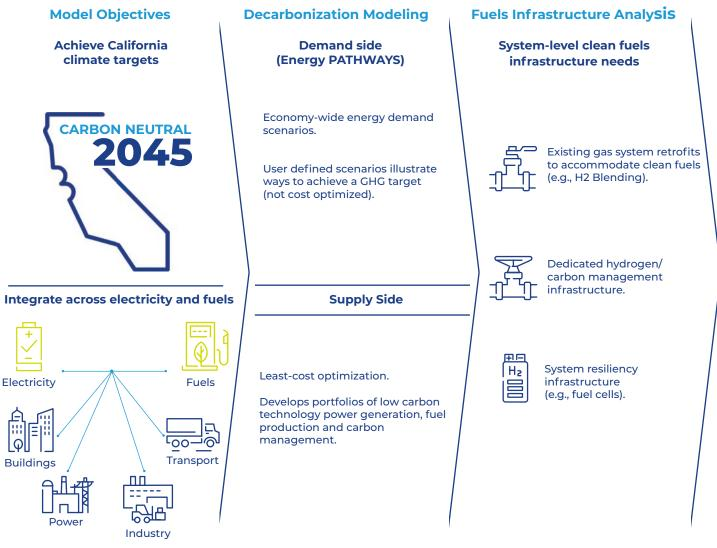
⁴⁴Bunkered aviation emissions include both international and inter-state flights that are not currently included as part of California's current inventory but for which jet-fuel sales occur within the state.





Through this multi-step process, the end-to-end analysis can inform potential implications for SoCalGas (Exhibit 2.1).

Exhibit 2.1 Overall study methodology



2.2 Decarbonization scenarios and assumptions

A path to full decarbonization will employ a range of different decarbonization levers, likely including a portfolio of solutions such as energy efficiency, renewable energy, electrification of transport and buildings, and clean fuels such as carbon-neutral hydrogen, biogas, and carbon capture, utilization, and sequestration.



To consider a realistic range of pathways, this analysis evaluates a set of scenarios that pull each of these levers to different degrees (Exhibit 2.2). The respective scenarios are designed to highlight distinctions for evaluation and provide for modeling conclusions that are directional in nature, as no scenario analysis can reliably predict and forecast all future developments. In this regard, they are best described as modeled "corner cases."45 The four primary decarbonization corner cases evaluated are: High Clean fuels; High Carbon Sequestration; Resilient Electrification; and No Fuels Network. There are several largely common assumptions across all scenarios: All scenarios evaluated meet the target of carbon neutrality by 2045. All scenarios assume the same net-zero target across the west and, more broadly, throughout the country. U.S. wide net-zero targets are implemented to appropriately reflect competition for limited clean-fuel feedstocks within and outside of California. Scenario assumptions inside California are mirrored in the rest of the U.S.

- > All scenarios except for the "No Fuels Network" (differences discussed below) assume that fuels are delivered to industrial customers for those uses that cannot be directly electrified.
- > All scenarios except for the "No Fuels Network" (differences discussed below) assume that fuels consumed by electric generators are delivered by fuel networks.
- All scenarios assume that 85% of light duty vehicles sales are battery electric vehicles (BEVs) > by 2035 and 15% of light duty vehicles sales by 2035 are fuel cell electric vehicles (FCEVs).
- > Fuel cells or other fuel-flexible distributed generation to critical loads and vulnerable areas is assumed across all scenarios, excluding the "No Fuels Network" scenario.

Key Assumptions		Resilient Electrification	High Clean Fuels	High Carbon Sequestration	No Fuels Network
Clean electricity and economy-wide GHG policy Building electrification		SB100 and B-55-18; Carbon Neutrality by 2045			
		100% sales of gas appliances electrified by 2035	50% sales of gas appliances electrified by 2035		100% sales of gas appliances electrified by 2035
H2 pipeline blending cap (by Volume)		5%	20%	No сар	N/A: No remaining pipelines
Transportation sales by 2035	Light Duty	BEV: 85% FCEV: 15%			
	Medium Duty	BEV: 90% FCEV: 10%	BEV: 50% FCEV: 50%		BEV: 90% FCEV: 10%
	Heavy Duty	Short-haul and transit buses BEV: 100% FCEV: 0% Long Haul: BEV: 50% FCEV 50%	Short-haul and transit buses BEV: 50% FCEV: 50% Long Haul: BEV: 0% FCEV 100%		Short-haul and transit buses BEV: 100% FCEV: 0% Long Haul: BEV: 50% FCEV 50%
⊢ Carbon sequestration allowed ¹		VES		VES	NO

Exhibit 2.2 Key assumption differences between scenarios

BEV: Battery Electric Vehicle FCEV: Fuel Cell Electric Vehicle SB100: The law passed by the California Legislature and signed by then-Governor Brown that established a landmark policy requiring renewable energy and zero-carbon resources to supply 100 percent of electric retail sales to end-use customers by 2045. B-55-18: An Executive Order issued by former Governor Brown that established the statewide goal to "achieve carbon neutrality as soon as possible, and no later than 2045, and maintain and achieve negative emissions thereafter." 1. Though carbon sequestration is disallowed in some scenarios, some form of "carbon management" appears in all scenarios; this includes carbon that is captured and utilized or sequestered as well as carbon used in products (asphalt, plastics) and carbon offset through bunkering of emissions from other sectors.

⁴⁵As "corner cases" designed to highlight distinctions, the scenarios were designed to test end-points for key variables. Pushing key variables to their end-points allows the model to identify and understand the impacts of and trade-offs across those variables.



There are some key differences among the four primary decarbonization scenarios evaluated:

High Clean Fuels: This scenario is designed to understand the impact of high reliance on clean fuels for decarbonization. It is assumed in this scenario that roughly 50% of medium-duty vehicles and 50% of short-haul heavy-duty vehicle sales are FCEVs by 2035 with the balance of sales being BEVs. In this case, 100% of long-haul, heavy-duty vehicles are assumed to be FCEVs. These assumptions are driven by a hypothesis of the cost competitiveness for FCEVs in heavy-and medium-duty vehicles^{46 47}, and are aligned with decisions on model inputs, such as the ultimate cost of electrolyzers, that would make hydrogen and other clean fuels cheaper.

Buildings are decarbonized through two means – clean fuels and electrification. This scenario assumes that sales of electric appliances and equipment represent 50% of residential and commercial appliance and equipment sales by 2035; remaining energy demand in buildings is decarbonized through clean fuels. The scenario is designed to maintain the gas distribution system in regions where full electrification and decommissioning is more difficult and/or less cost effective. Non-electrified buildings are served by clean fuels (primarily hydrogen and biogas).

In this scenario, it was assumed that no major upgrades are required to the current gas transmission and delivery infrastructure to carry 20% of hydrogen by volume in its existing infrastructure and that hydrogen can be extracted from pipelines at this blend level to serve dedicated end-uses (e.g., refueling stations). While testing is needed to verify that is possible on California's gas system, pilots and research on other systems composed of similar pipeline make-up have shown that up to 20% hydrogen blending could be potentially be feasible.⁴⁸ The remaining 80% of pipeline gas is composed of primarily biogas with comparatively smaller amounts of traditional natural gas offset by bunkering and carbon utilization in durable products (i.e., bio-asphalts). This scenario also notably disallows any carbon sequestration – which encourages more synthesis of drop-in fuels using any captured carbon in the system (e.g., power-to-liquids).

High Carbon Sequestration: This scenario is designed to understand the impact of ongoing use of traditional fuels with the emissions directly captured or indirectly offset by carbon capture and sequestration. This scenario carries many similarities to the high clean fuels scenarios with a few notable exceptions: pipelines primarily carry traditional natural gas, which is offset by direct air capture and carbon sequestration, with some biogas; annual carbon sequestration limits are informed by current industry understanding of CO2 injection rates; and dedicated hydrogen pipelines deliver carbon-neutral hydrogen to industrial customers as both fuel and feedstock, and as fuel to a subset of the transportation sector. This scenario assumed that existing natural gas pipelines have limited ability to blend hydrogen without significant retrofits needed. This was done to test how that would impact costs to deliver hydrogen to direct end-uses (e.g., refueling stations and industrial customers with hydrogen demand), and how hydrogen could be delivered to buildings. The scenario assumes that a "hydrogen hub" is built to deliver hydrogen to specific end-uses to avoid incurring costs associated with blending across the entire gas system.

⁴⁶Hydrogen Council, "Path to hydrogen competitiveness: A cost perspective," pp. 32-42, January 20, 2020, available at: https://hydrogencouncil.com/wp-content/uploads/2020/01/Path-to-Hydrogen-Competitiveness_Full-Study-1.pdf

⁴⁷Heid et al., "How hydrogen combustion engines can contribute to zero emissions," McKinsey & Company, June 25, 2021, available at: https://www.mckinsey.com/industries/automotive-and-assembly/our-insights/how-hydrogen-combustion-engines-can-contributeto-zero-emissions.

⁴⁸Gas Technology Institute, "Review Studies of Hydrogen Use in Natural Gas Distribution Systems," Prepared for NREL, p. viii, October 2010, available at: https://www.nrel.gov/docs/fy13osti/51995.pdf (Appendix A to Melaina, M.W., "Blending Hydrogen into Natural Gas Pipeline Networks: A Review of Key Issues," March 2013)



- 2
- Resilient Electrification: This scenario is designed to test the potential of electrification primarily in the buildings sector with a fuels backbone still in place to serve harder to electrify end-uses: generators, industrial, and transportation. It is assumed in this scenario that roughly 90% of medium-duty vehicles, 100% of short-haul heavy-duty vehicle sales, and 50% of long-haul, heavy-duty vehicles are BEVs by 2035, with the balance of sales being FCEVs. Buildings are decarbonized primarily through electrification. This scenario assumes the vast majority of residential and commercial buildings can feasibly and cost effectively electrify, with 100% new appliance and equipment sales electric by 2035, resulting in approximately 95% of building space and heating stock being fully electrified at the end of the study period.

While significant portions of the gas distribution system could be decommissioned as a result, this scenario is designed with a portion of the distribution system remaining in operation to maintain or increase reliability and resiliency to disruptions on the electric power grid, on the premise that customers will continue to expect energy services to be enhanced over time and operation of the electric system will become increasingly complex (e.g., increasing incidences of extreme weather and wildfires). Example infrastructure includes fuel cells or other fuel-flexible distributed generation that provide resiliency to urban centers like Los Angeles or to communities in higher wildfire risk zones. In this scenario, dedicated hydrogen pipelines would deliver carbon-neutral hydrogen as a feedstock to industry and as fuel to long-haul heavy-duty transportation.

This scenario assumed that existing natural gas pipelines have limited ability to blend hydrogen without significant retrofits needed. This was done to test how that would impact costs needed to deliver hydrogen to direct end-uses (e.g., hydrogen refueling stations and industrial customers with hydrogen demand). If the analysis were to instead assume that existing natural gas pipelines could accommodate up to 20% hydrogen with minimal retrofits – as is done in the High Clean Fuels case -- and that hydrogen could be cost effectively extracted for dedicated use cases, the difference in NPV for the total system costs over the period of 2020-2050 could be on the order of magnitude of ~\$10-20 billion.

> No Fuels Network: To quantify the value a clean fuels network could provide, this scenario contemplates a fully decarbonized California without a fuels network and without gas-powered thermal generation. The key assumption is that the fuels network would be gradually and fully decommissioned and all gas plants would be retired. The assumptions in this scenario are similar to Resilient Electrification with a few very important differences, including: buildings are assumed to be fully electrified; heavy-duty transport and industry are assumed to rely on fuels trucked in or produced on-site; and battery storage, including long-duration battery storage, is needed to provide grid reliability instead of thermal generators using fuels. Furthermore, there is no fuels backbone.

Key scenario assumptions are listed in Exhibit 2.2. A more detailed view is provided in the Appendix, Table A-1. Where possible, assumptions were sourced from publicly available data sets by business development, strategy, and engineering experts at SoCalGas. Some assumptions were provided or informed by internal SoCalGas experts in instances where publicly available data sets did not exist or where SoCalGas experts had more applicable data (e.g., the costs of developing or retrofitting pipelines in Southern California).

While the analysis of these scenarios is based on thorough modeling and assumptions, more will be learned as California proceeds towards implementation and execution along decarbonization pathways. As new learnings are revealed and uncertain assumptions are better understood, the implications of these scenarios could evolve.



2.3 Decarbonization modeling and fuels infrastructure analysis

Demand-side and supply-side models with high temporal, sectoral, and spatial⁴⁹ resolution were integrated in this study to provide an economy-wide view on potential decarbonization pathways for California. This pair of models produces energy, cost, and emissions data over the 30-year study period, 2020 – 2050. This modeling approach is similar in architecture to those used in other California decarbonization studies, such as the 2018 report by the CEC.⁵⁰ Likewise, it is similar to the approach used in the 2020 CARB report⁵¹, while also employing a dedicated capacity expansion model for supply-side optimization, (see details in Appendix).

The demand-side model estimates final energy demand in a bottom-up fashion, for each of the over sixty end-uses or subsectors of the economy, ranging from residential space heating to heavy-duty trucks. Demand estimates are based on user decisions about technology adoption and energy service activity levels. Energy efficiency and end-use electrification measures are incorporated in demand-side scenarios. The final energy demand for fuels along with time-varying (8760 hour⁵²) electricity demand profiles are used as inputs to the supply-side model.

The supply-side model used for this analysis is a linear programming model that combines capacity expansion and sequential hourly operations to find least-cost supply-side pathways. It optimizes annual investments for the electricity and fuels sectors to meet carbon targets and other constraints. It incorporates estimated final energy demand in future years from the demand-side modeling, as well as the future technology and fuel options available (including their efficiency, operating, and cost characteristics), and clean energy goals such as Renewable Portfolio Standards (RPS), Clean Energy Standards (CES), and carbon intensity.

This model is able to reflect detailed interactions among sectors, represented by electricity generation, fuel production and consumption, and carbon capture. With high temporal granularity, the model allows for co-optimized (electricity and fuels) supply-side solutions while enforcing economy-wide emissions constraints. This is important for accurate representation of the economics when electricity is used to produce fuels, for example when renewable overgeneration is used for hydrogen production.

The analysis then goes beyond what many other full decarbonization analyses have historically done, using the results of the economy-wide decarbonization modeling to assess the potential for investment in clean fuels infrastructure, additional potential costs associated with fuel-switching, and potential gas system decommissioning costs and savings.

https://www.ethree.com/wp-content/uploads/2018/06/Deep_Decarbonization_in_a_High_Renewables_Future_CEC-500-2018-012.pdf. ⁵¹Energy+Environmental Economics, "Achieving Carbon Neutrality in California: Pathways scenarios developed for the California Air Resources Board", October 2020, available at: https://ww2.arb.ca.gov/sites/default/files/2020-10/e3_cn_final_report_oct2020_0.pdf. ⁵²To cover all hours in a year.

⁴⁹Spatial resolution refers to the model's approach for projecting electric transmission expansion, as discussed in Section 2.1 (Overall Methodology), above.

⁵⁰California Energy Commission, "Deep decarbonization in a high renewables future", June 2018, available at:



Five key dimensions of clean fuels infrastructure formed the basis for this analysis: hydrogen blending, pure hydrogen delivery, hydrogen storage, carbon management, and decommissioning. Along these dimensions, high-level answers to critical questions effectively created parameters within which the clean fuels network architecture was designed. These questions included, but were not limited to, the following and had to be answered differently across each scenario:

- > Hydrogen blending: To what extent can the existing SoCalGas infrastructure (e.g., transmission pipelines made of high tensile strength steel) handle hydrogen blends? How, where, and at what cost can new hydrogen infrastructure be used to minimize total system cost?
- > Pure hydrogen delivery: Where and at what cost could renewable energy resources be leveraged to economically connect green hydrogen supply to FCEV refueling stations, an end-use of pure hydrogen? How and where will natural gas and hydrogen be separated before reaching those customers who are connected to a blended pipeline but cannot tolerate a blend? What investment will be needed to deliver pure hydrogen to industrial customers or in "concentrated hydrogen hubs" where needed?
- Hydrogen storage: Given hydrogen levels in specific areas of the system, where would storage ideally be located to minimize cost with adequate safety and reliability? What additional infrastructure, such as pipelines, would be required for the most feasible hydrogen storage options?
- Carbon management: Where are the "sources" and "sinks" of carbon located? How could pipeline mileage be minimized to lower total costs of carbon pipelines? What investment is required to build those pipelines?
- > **Decommissioning:** What zones have the highest cost to serve, both for gas and electric? In what zones would electrification be most beneficial (e.g., most cost-effective) to California's energy system? What are the full costs of decommissioning?

This analysis relied on historical SoCalGas data, research conducted by SoCalGas and by third parties (e.g., universities, national labs, other utilities, etc.), market forecasts from a range of sources, and learnings from other geographies. Whenever available, California-specific data were used to improve analytical accuracy; for example, global averages of pipeline costs would result in an underestimate of the total pipeline cost for California. More granular location-specific analysis is required for planning. Assumptions and methodology for calculating the associated infrastructure costs in this high-level analysis are included in Appendix B.

Finally, it is important to acknowledge that this modeling and the assumptions inherently involve conjecture, as they rely on projections over a 30-year time period of technology development, customer behaviors, and other large-scale trends. In addition, the chosen assumptions also are constructed to reflect a range of potential scenarios, and thereby represent modeled corner cases. Therefore, the results of this modeling are not forecasts; they are meant to directionally inform policy-making and high-level strategic approaches for capital allocation and energy system decarbonization planning.





2.4 Decarbonization scenarios evaluation framework

Decarbonization pathways can be evaluated against a set of criteria that enhance public welfare. These criteria include but are not limited to local and system environmental impacts (both carbon and criteria pollutants), reliability and resiliency, and affordability.⁵³

This effort focused on five specific key criteria (Exhibit 2.3).54

- Energy system reliability and resiliency is a vital condition for a successful energy transition. As an intrinsic condition of the decarbonization scenarios modeling, reliability requirements are met for all scenarios at the same level using proxies for loss of load. System resiliency is also important. Resiliency is defined here as the ability of the system to avoid altogether or bounce back quickly and minimize the impact of system outages including in unforeseen events (such as extended periods of extreme weather), as well as to help improve public safety by enhancing local generation. This is enabled by distributed and local energy to provide backup on a local level with clean fuels and solar. Resiliency is dependent upon infrastructure design and thus differs across scenarios based on the assumed energy infrastructure. Resiliency was evaluated in this effort by understanding the proportion of customers that would receive energy from both a fuels and an electric network given a fuels system's potential ability to provide redundancy in the event of an electric outage.
- Long-term solutions for decarbonization need to address the hard-to-abate sectors (e.g., industry and heavy-duty transportation); the challenges associated with decarbonizing these sectors varies across scenarios. This analysis qualitatively assesses the ability for different scenarios to meet the needs of customers in hard-to-abate sectors as they decarbonize. Solutions are deemed more challenging where they either create new complications (e.g., requiring switching from receiving fuels via pipeline to fuels via trucks) or may confine the options for industrial customers or vehicles to decarbonize, leading potentially to higher expense and/or other commercial challenges for these customers.
- Customer conversion challenges also vary across scenarios both in the level of intervention and per-customer cost of conversion to new technologies on the customer-end, and in the number of customers that need to switch technologies.
- > Technical maturity is critical in assessing different scenarios. Scenarios that rely upon technologies that have not been proven at-scale (e.g., multi-day duration energy storage) may encounter unforeseen implementation challenges. Furthermore, scenarios requiring significant scale up of technologies that to date have been only demonstrated at smaller scale could have more challenges than scenarios leveraging only technologies that have already experienced broad commercial deployment. While all scenarios rely to some extent on scaling of early technologies, some rely more heavily on these newer technologies.
- > Overall system costs (affordability) vary across scenarios. Quantitative analysis was performed as discussed in Section 2.3 to determine the cost impacts of different scenarios.

⁵³See Cal. Pub. Util. Code § 451 (requiring rates to be "just and reasonable").

⁵⁴The study's evaluation criteria are intended to be informative and not exhaustive. Other key assessment criteria for further evaluation could include impacts such as safety, land-use, air quality, short-lived climate pollutants, and economic development.



2

Exhibit 2.3 Key criteria used to assess scenarios

KEY CRITERIA	DESCRIPTION	
System reliability & resiliency	bility of system to maintain or rapidly secure customer and public safe order normal operating conditions including expected rare events (relia ad under major disruptions with unforeseen events, such as those driv imate change, leading to periods of constrained energy supply (resilie	ability) ven by
Solution for 	ctent to which the system is able to address the needs of hard-to-abat cluding heavy-duty transportation, shipping, and aviation, as well as in ich as cement and steel, all of which today largely rely on traditional fu	ndustry
Customer conversion challenges	ctent of impact on customer behavior and choice; challenges associat trofits to homes and buildings	ed with
Technical maturity	age of development for key technologies, with increasing risk associa ore nascent technologies where performance, reliability, safety, etc., h een proven as thoroughly	
رچ) Affordability	osts associated with the evolving energy system, including electric ge nd storage, electric and gas system infrastructure, demand-side conve osts, fuel and biomass costs, etc.	



STUDY RESULTS



Least-cost, least-risk pathways and trade-offs

When different decarbonization scenarios are evaluated against the selected key criteria⁵⁵, one critical learning that emerges is that, in multiple ways, the presence of a clean fuels network minimizes challenges in and obstacles to California's energy transition.

The three scenarios that include a clean fuels network all perform better than a scenario with no clean fuels network across the criteria described above. Therefore, the three scenarios that include a clean fuels network are more plausible and logical for the state of California to pursue (see scenarios in Exhibit 3.1).

While all three scenarios that include a clean fuels network perform well in helping California reach its climate goals, there are important differences that highlight trade-offs for stakeholders to consider. For example, the Resilient Electrification scenario is evaluated as having a higher level of technical maturity because it relies less on emergent technologies such as clean fuels production as compared to the High Clean Fuels scenario; however, the Resilient Electrification system may not provide as clear a solution for substitution of traditional fuels in hard-to-abate sectors, and could also present end-customer challenges related to conversion given much higher levels of building electrification. A more detailed explanation of our evaluation across the selected key criteria follows below. The scenario without a fuels network is the most expensive, and also presents challenges in terms of resiliency and addressing hard-to-abate sectors. It will likely also necessitate the most effort from and cause the most disruption for customers.



Exhibit 3.1. Assessment of scenarios along selected key criteria

⁵⁵Including resiliency, decarbonizing hard-to-abate sectors, customer conversion challenges, technical maturity, and affordability.





3.1 System reliability and resiliency

Reliability

In this analysis, reliability is modeled in each scenario by using hourly reserve margin constraints by zone. The dynamic reserve margins are based on the renewables capacity buildout, adoption of distributed energy resources (DERs), and load growth patterns. By being dynamic, as opposed to the traditional fixed percentage reserve margin based on gross-load peak, these constraints better represent future changing system reliability needs (e.g., moving from peak day to low renewable day).

Today's gas grid supports the reliability of California's electricity system. Thermal gas plants across the state help match supply with demand. In a decarbonized California, with high renewables penetration, the scenario analysis shows that thermal gas plants continue to play a role, though they run less frequently and at lower utilization (Exhibit 3.2). The analysis assumes thermal plants will eventually be flexible to run using net-zero fuels (e.g., hydrogen, biogas, and traditional natural gas offset by CCUS). This decarbonized thermal capacity would be an important source of reliability for California's power system in a decarbonized future.

Results of the modeling show that across scenarios a minimum of ~35 GW of gas capacity is expected in 2050 to provide system reliability (Exhibit 3.2). All scenarios meet the same levels of reliability per modeling constraints. Greater renewable electric capacity deployment, coupled with electrification of buildings and transport, corresponds to a need for more sustained peaking capacity, so more thermal generation capacity is needed in higher electrification cases. The modeled dynamic whereby thermal gas-fueled electric power plant fuel demand decreases on an annual basis, while concurrently peak daily and hourly fuel demand from power plants increases, has likewise been observed in modeling conducted by the California Public Utilities Commission Energy Division. (Exhibit 3.3).

With low capacity factors, the potential contribution of emissions from thermal generators is significantly reduced. Carbon-neutral fuels, like hydrogen, biogas, and traditional gas offset by carbon capture (through direct air capture [DAC] or biogenic sources) and sequestration can enable carbon-neutral generation capacity from these plants. This result demonstrates a role that a fuels network can play to enable high renewables penetration.⁵⁶

⁵⁶The analysis assumes that states beyond California also decarbonize. Thus, ensuring reliability across state boundaries is an important aspect of the model.



STUDY RESULTS

3

Exhibit 3.2. Gas plant capacity in California

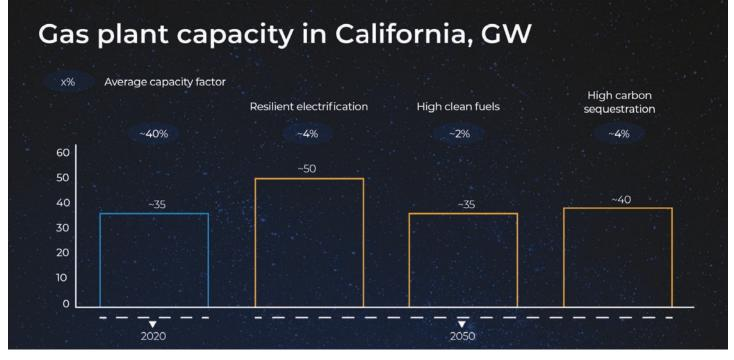
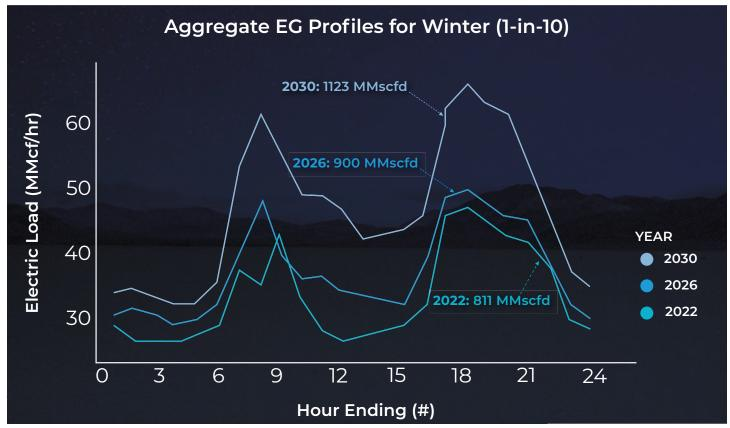


Exhibit 3.3. CPUC Projected SoCalGas Electric Generation Customer Fuel Burn Profiles⁵⁷



⁵⁷CPUC Energy Division Staff Presentation, Aliso OII 1.17-02-002: Workshop 3 (July 28, 2020); available at: https://www.cpuc.ca.gov/-/media/cpuc-website/files/uploadedfiles/cpucwebsite/content/news_room/newsupdates/2020/session-4-hydraulic-modeling-updates-2020-workshop-3-slide-deck-final.pdf.





Resiliency

Energy resiliency is defined in this report as the ability of the system to avoid or bounce back quickly and minimize the impact of system outages including in unforeseen events (such as extended periods of extreme weather), as well as helping improve public safety by enhancing local generation. Today, the California economy is powered by electricity from a diverse mix of energy sources as well as fuels that enter the system from multiple points. This energy is delivered to customers through pipelines, across wires, and over road, rail, and ocean.⁵⁸ With diverse sources of supply and means of energy delivery, today's energy system – as a whole - does not have a single point of failure, increasing the resiliency of the system.

Power outages – particularly long-duration and system-wide – are costly. It was estimated that some of the large-scale power cuts in northern and central California in October 2020, which affected 2.7 million people, cost about \$2.5 billion.⁵⁹ Power utilities have invested and will continue to invest heavily in wildfire mitigation programs; it is expected that \$50 billion will be spent across the state by 2030.⁶⁰ However, as extreme weather events grow, outages are expected to increase in frequency, duration and severity.⁶¹ Simultaneously, as transportation and building end-uses increasingly electrify, the economic and safety impacts of long-duration electric outages grow. The February 2021 Texas energy shortfall as a result of winter storm Uri, as well as the increase in the number of cyberattacks to America's energy infrastructure in recent years, are examples of the types of resiliency challenges to be addressed through properly designed and maintained energy infrastructure.

In addition to enabling reliable power generation through delivery of fuels to thermal gas plants, a clean fuels network can provide added resiliency, especially through fuels storage and local generation for microgrids, particularly in vulnerable risk zones, dense urban areas, and for critical loads (e.g., hospitals and emergency services).⁶²

Fuel cells or other fuel-flexible distributed generation can be a critical resource to transition to a system with high hydrogen blends. These flexible dispatchable generators could use the existing natural gas infrastructure to provide resiliency now, and could also support a path to carbon neutral resiliency as the fuels grid becomes cleaner, using both biogas and carbon-neutral hydrogen.

There have been many attempts to quantify the value of reliability (or "lost load").⁶³ However, there is a significant range of values found for the value of lost load, and it is often context-specific (e.g., highly dependent upon type of customer, length of outage, recency of major resiliency events, and local customer behaviors). Resiliency is less understood. Increasing resiliency challenges, such as during extreme weather and/or public safety power shutoff (PSPS) events, impose societal and financial costs. Yet there is little empirical data regarding customer willingness to pay for enhanced energy resiliency.

⁵⁸US Energy Information Administration, "California: State Profile and Energy Estimates," February 18, 2021, available at: https://www.eia.gov/state/?sid=CA.

⁵⁹Stevens, P., "PG&E power outage could cost the California economy more than \$2 billion," CNBC, October 10, 2019, available at: https://www.cnbc.com/2019/10/10/pge-power-outage-could-cost-the-california-economy-more-than-2-billion.html.

⁶⁰California Public Utilities Commission, "Utility costs and Affordability of the Grid of the Future: An Evaluation of Electric Costs, Rates, and Equity Issues Pursuant to P.U. Code Section 913.1," February 2021, available at: https://www.voiceofsandiego.org/wp-content/uploads/2021/02/Feb-2021-Utility-Costs-and-Affordability-of-the-Grid-of-the-Future.pdf.

⁶¹U.S. Global Change Research Program, "Fourth National Climate Assessment, Volume II: Impacts, Risks, and Adaptation in the United States," p. 66, 2018, available at: https://nca2018.globalchange.gov/downloads/NCA4_2018_FullReport.pdf.

⁶²U.S. Department of Energy, Office of Energy Efficiency and Renewable Energy, "Fuel Cells for Stationary Power Applications," pp. 2-3, October 2017, available at: https://www.energy.gov/sites/prod/files/2018/01/f46/fcto_fc_stationary_power_apps.pdf.

⁶³Schröder, T., Kuckshinrichs, W., "Value of Lost Load: An Efficient Economic Indicator for Power Supply Security? A Literature Review," Frontiers in Energy Research, December 24, 2015, available at: https://www.frontiersin.org/articles/10.3389/fenrg.2015.00055/full; London Economics, "The Value of Lost Load (VoLL) for Electricity in Great Britain," July 2013, available at: https://assets.publishing. service.gov.uk/government/uploads/system/uploads/attachment_data/file/224028/value_lost_load_electricity_gb.pdf.



STUDY RESULTS

3

This analysis assessed resiliency qualitatively based upon three factors:

- > The portion of the California customer base that would continue to have access to both a fuels network and the electric network. Having two systems supporting energy delivery was deemed a more resilient pathway versus only having access to one.
- Proportion of end-use appliances that have both a fuels and electric network supporting them. In today's energy system, many end-use appliances are connected to either the gas delivery system or the electric system with relatively limited penetration of one system backing up the other for specific appliances. An example of support from two networks would be customers who have natural gas-fired generators backing up their home electric system in the event of an electric system outage.
- > The difference in reliability of the fuels delivery system versus the electric delivery system. Electric delivery systems experience relatively higher amount of downtime as measured by outage metrics such as SAIFI/SAIDI and CAIFI/CAIDI versus the gas system that historically has rarely experienced significant unplanned outages in major portions of the network. This is largely related to the fact that gas systems, which are underground, are less exposed and subject to weather or physical interferences that may lead to outages, compared to electric delivery systems (especially legacy systems) that tend to be above ground.

The extent of resiliency varies across the scenarios evaluated. In the Resilient Electrification scenario, the electric system would support these customers much in the way it does today. This scenario additionally assumes investments in fuel cells for higher-risk, dense urban centers like Los Angeles. Therefore, these customers would also have the benefit of the fuels delivery system connected to fuel cells assumed to be sited in proximity of electric distribution substations and supporting of the electric system in the event of an upstream outage in the transmission system or generation system.

In the Resilient Electrification scenario, while the majority of residential and commercial end-uses are assumed to electrify by 2045, all end-uses in higher wildfire-risk areas would be supported by two energy delivery systems up to the distribution substation. Customers in dense urban areas and customers in higher wildfire risk areas accounts for roughly 60% of residential and commercial customers. Notably from the distribution substation to the home, there is only the support of one energy delivery system – the electric system. While the electric distribution system is known to have lower reliability and resiliency than the electric transmission and generation portions of the system, the outages in distribution system tend to affect fewer customers and pose less overall system risk versus upstream outages.

⁶⁴SAIFI/SAIDI and CAIFI/CAIDI are reliability indices used to measure reliability for electric distribution service. See, National Association of Regulatory Utility Commissioners, "How is Reliability for Electricity Service Measured"; available at: https://www.naruc.org/servingthepublicinterest/about/reliability/.



3

Both the High Clean Fuels and High Carbon Sequestration scenarios assume a significant portion of the customer base (~65-70% by 2045) retain access to both the fuels and the electric delivery system in similar ways that they do today. In these scenarios, however, most appliances remain only supported by one system or the other – for example, space heating in a particular residence is either electrified with no fuel cell or fuels system back up or remains connected to the fuels system with no electric system back-up. Customers, though connected to both the electric and fuels system, are empowered with the options to choose to install on-site back-up equipment (e.g., a back-up fuel cell) that could support all appliances in the case of an outage event.

On the other end of the spectrum lies the No Fuels Network scenario, in which all customers would have to rely solely on electric power, without any network delivery of fuels. If there was an issue with the electric system in this scenario – either in generation, transmission, or distribution -- all end-uses without distributed generation and/or undergrounding of electric conduit (at a significant cost) would be without energy. This is considered to be the least resilient system, with considerably less resiliency than today's system.

The model includes the specific investment costs associated with delivering enhanced levels of resiliency in line with each scenario. For example, all three of the most plausible scenarios assume varying levels of fuel cell investment to vulnerable risk zones such as wildfire risk zones. However, this effort did not look at all costs associated with achieving resiliency which could include significant cost items such as undergrounding electric conduit. Enhancing resiliency requires significant investment to deploy known and proven resiliency options, along with the need to chart the path to carbon neutrality in the long term. In all three of the most plausible scenarios based on the selected key criteria, the fuels network could be leveraged to enable important resiliency measures.

3.2 Achieving full decarbonization including in hard-to-abate sectors

Achieving full carbon neutrality will require solutions to decarbonize traditionally hard-to-abate sectors. Industry and heavy-duty transportation account for approximately 33% of California's greenhouse gas emissions (Exhibit 1.1).⁶⁵ Across all scenarios evaluated, these hard-to-abate sectors require clean fuels – whether through biogas, hydrogen, or traditional gas offset by CCUS -- to most affordably achieve decarbonization.

Industry

The industrial sector accounts for approximately 21% of California's current emissions,⁶⁶ with carbonemitting fuels used for both heating needs and as chemical feedstocks.

⁶⁵California Air Resources Board, "California Greenhouse Gas Emissions for 2000 to 2019: Trends of Emissions and Other Indicators," p. 18, July 28, 2021, available at: https://ww3.arb.ca.gov/cc/inventory/pubs/reports/2000_2019/ghg_inventory_trends_00-19.pdf.
⁶⁶Ibid.





Fuels for heating needs: Industrial heat applications are usually categorized according to the process temperature: very high-grade applications (above 1,000°C), high-grade applications (400 to 1000°C), medium-grade applications (100 to 400°C), and low-grade applications (less than 100°C). For the low- and medium-heat grade categories, electrification may be a potential way to reduce emissions, potentially with electric resistance or heat pumps, although active research on this topic is ongoing.⁶⁷ Electrification is less likely to be able to meet the requirements for higher grade heat applications.

Fuels as feedstock: Today, hydrogen is predominantly used in industry as a feedstock. In the US, >95% of hydrogen is directly used in the industrial processes of oil refining, ammonia production, and methanol, and other chemicals production. Other hydrogen users in the industrial sector are the cement, glass, rocket fuel, and food industries.⁶⁸

Transportation

Approximately 40% of total greenhouse gas emissions in California today come from the transportation sector – the largest single emissions contributor.⁶⁹ The light-duty vehicle industry has started to shift towards zero emissions vehicles, currently dominated by battery EVs (BEVs) and complemented by hydrogen fuel cell electric vehicles (FCEVs). Other segments of the transport sector - including heavy-duty vehicles, aviation, and shipping - are more challenging to decarbonize.⁷⁰

In the light-duty vehicle sector, BEVs and FCEVs could address different use cases. For vehicles with longer range requirements or higher utilization needs, such as taxis or ride-share fleet vehicles, FCEVs could be cost competitive in the 2020s, dependent on conditions and region.⁷¹

Comparison across scenarios

In all scenarios modeled, all sectors are modeled to achieve full decarbonization. The infrastructure needed to bring decarbonized electrons and molecules is built out to the affected customers in the Resilient Electrification, High Clean Fuels, and High Carbon Sequestration scenarios. In the No Fuels Network scenario, given the assumption that no gas pipeline remains, customers who continue to rely on molecules, because decarbonized electricity is not projected to meet their needs, must produce and store fuel on-site (e.g., on-site electrolysis) or truck in fuel.

In the High Clean Fuels and High Carbon Sequestration scenarios, a subset of residential and commercial buildings are assumed to continue to rely on a fuels network, transitioning to decarbonized clean fuels over time. This results in more customers utilizing the clean fuels network, as compared to the Resilient Electrification scenario where residential and commercial buildings are assumed to be fully electrified, presuming practical achievability, relying on the fuels system only for back-up power. Because of this, the costs of the clean fuels network are more widely shared in a High Clean Fuels or a High Carbon Sequestration scenario, as compared to a Resilient Electrification scenario, and the "hard-to-abate" sectors do not bear the entire system cost.

⁶⁷McKinsey & Company, "Plugging in: What electrification can do for industry," May 2020, available at

https://www.mckinsey.com/industries/electric-power-and-natural-gas/our-insights/plugging-in-what-electrification-can-do-for-industry. ⁶⁸US Department of Energy, Office of Fossil Energy, "Hydrogen Strategy: Enabling a Low Carbon Economy," July 2020, available at: https:// www.energy.gov/sites/prod/files/2020/07/f76/USDOE_FE_Hydrogen_Strategy_July2020.pdf.

⁶⁹California Air Resources Board, "California Greenhouse Gas Emissions for 2000 to 2018, Trends of Emissions and Other Indicators," p. 5, 2020, available at: https://ww3.arb.ca.gov/cc/inventory/pubs/reports/2000_2018/ghg_inventory_trends_00-18.pdf.

⁷⁰University of California Institute of Transportation Studies, "Driving California's Transportation Emissions to Zero," p. 12, April 2021, available at: https://escholarship.org/uc/item/3np3p2t0.

⁷¹Hydrogen Council, "Path to Hydrogen Competitiveness: a Cost Perspective," p. 35, January 2020, available at: https://hydrogencouncil. com/wp-content/uploads/2020/01/Path-to-Hydrogen-Competitiveness_Full-Study-1.pdf.



3

Additionally, more users relying on clean fuels for decarbonization will result in overall increased demand for those fuels. Therefore, the investment needed to catalyze and grow the market to produce clean fuels – e.g., investment in carbon sequestration and electrolysis – could scale more rapidly in a High Carbon Sequestration or High Clean Fuels where there are assumed to be more fuels consumers in 2050, as compared to a Resilient Electrification case, where it is presumed that energy consumers can electrify.

Because costs of a clean fuels network are more widely shared with high modeled demand, there is potential for increased investment to rapidly scale clean fuels. Consequently, the High Clean Fuels and High Carbon Sequestration scenarios are rated as green in the evaluation matrix above (Ex. 3.1), with the Resilient Electrification scenario rated as yellow specifically for the hard-to-abate sectors.

3.3 Customer conversion challenges

As decarbonization progresses, large scale energy transitions will likely require changes to many customers' homes and businesses – such as enhanced insulation, more energy efficient appliances, and fuel-switching from natural gas appliances to electric and/or hydrogen equipment. Some of these changes could be driven by customer choice, to technologies that are more cost effective, or that better support their lifestyle or business. Some of these changes will be driven by policy – local, state, or federal, accompanied by conversion costs.

Customer conversion challenges present prospective disruptions that could be experienced in homes or businesses to align their on-premise appliances and equipment to operate on the available energy sources for their particular premise. For example, this could include industrial customers switching to hydrogen-fueled processes (such as in the High Clean Fuels scenario), or installing carbon capture technologies (such as in the High Carbon Sequestration scenario), or necessary upgrades in homes and businesses to accommodate higher electric load (such as in the Resilient Electrification scenario). Managing this conversion is one of the most substantial implementation challenges associated with decarbonizing California's economy.

The Resilient Electrification scenario assumes levels of electrification that may result in higher customer conversion challenges, as 100% of residential and commercial appliance and equipment sales are assumed to be electric by 2035, compared to 50% in the High Clean Fuels and High Carbon Sequestration scenarios. While some customers may be able to convert to full electric, achieving 100% electric sales by 2035 will entail transitioning all buildings with the requisite electric supply and distribution capabilities. Achieving full customer conversions at such scale would require potentially complicated interventions, customer interruptions, and investment on the customer premise at unprecedented levels. For example, 100% electric sales by 2035 would require significant upgrades; in many instances, beyond simply upgrading to a heat pump. This is likely to include upgrading the distribution panel and the main switchboard (including some secondary components), as well as possibly working with the electric utility to upgrade the service connection.



STUDY RESULTS

3

Some installed existing HVAC systems are considerably more complicated and may even require a full internal retrofit of the circulation system requiring tenants to vacate the premise during portions of the upgrade. Residential systems can require upgrading the electric service panel (which may already be upgraded in some instances to handle EV charging). Some customers also may prefer one specific energy delivery source (e.g., gas for home cooking) over other energy sources. The process by which full electrification would occur such that a gas system is no longer used or needed in a specific area is unclear. Without targeted electrification of all end-uses of all customers in one area (which might require retiring appliances that are not yet ready to be replaced before end of life), the gaseous fuel distribution system would still likely be needed to support that specific area until its full electrification is complete. Where possible, customer costs for electrification were estimated and included in the analysis discussed in Section 4.5 on Affordability.

Similarly, and even more challenging, in the No Fuels Network scenario, given that the entire fuels network would be decommissioned, all customers – including residential, commercial and industrial -- would need to convert all appliances and equipment to electricity or truck in fuel, and would have no flexibility to use a piped mixed clean fuel as an alternative or back-up (as could still happen in the Resilient Electrification scenario). For these and other reasons, 100% electrification is therefore expressed in this analysis to be the most challenging. In comparison, the other scenarios which assume partial electrification (of 50% by 2035) provide greater flexibility and are therefore more manageable presuming electrification efforts could potentially focus on customers that are most feasible to electrify.

The High Clean Fuels scenario assumes that currently available customer appliances can tolerate a 20% blend of hydrogen. This assumption is informed by global literature review, although continued studies are ongoing in this area and need to be completed to maintain the safety and reliability of appliances. A balance of clean fuels replacing existing natural gas combined with electrification solutions could prove easier to implement on the customer premise as compared to full electrification.



3.4 Technical maturity

All technologies considered in the decarbonization scenarios modeling are either currently in development or have been deployed, though some are at more nascent stages. To appropriately compare the scenarios, it is important to consider which scenarios rely more heavily on technologies that are less developed, and therefore have greater uncertainty around their long-term viability and/or their long-term costs.

The implications of varying degrees of technical maturity are three-fold. First, the costs and performance of these technologies should be monitored to continuously refine the assumptions that inform decarbonization pathways. Second, given uncertainty of evolving technologies, it is important to pursue pathways that provide more technology options to enable long-term optionality to de-risk the route to decarbonization. Third, investments in nascent technologies could help accelerate market transformation. The High Clean Fuels scenario relies upon hydrogen blending in pipelines, which shows promise across many demonstrations in other jurisdictions on similar pipeline materials.

The High Clean Fuels scenario presumes that 20% blending by volume can be achieved in the existing California infrastructure with relatively low additional investment required to accommodate and that hydrogen can be extracted from blended pipelines with sufficient purity to serve dedicated end-uses (e.g., refueling stations). This level of hydrogen blending in natural gas pipelines has not been tested directly in California's infrastructure. Research suggests that up to 20% blending of hydrogen generally can be blended into the gas distribution system without significant risk⁷², though the cost required to safely blend hydrogen through the California gas system is still uncertain. The High Clean Fuels scenario also relies upon a large scale-up and cost-down of renewably powered electrolysis. Recent scaleup and funding commitments, including the European Union initiative to deploy 40 gigawatts of electrolyzer capacity by 2030, bode well for prospective scaleup.⁷³ While all modeled scenarios rely on electrolysis to some extent, the High Clean Fuels scenario involves the greatest ramp up of electrolysis.

Even more challenging, the No Fuels Network scenario assumes no gas-fired and thermal generation, and therefore, in the decarbonization modeling, relies on long-duration battery storage to meet system needs after multi-day events with low renewable generation. While battery storage technologies to meet these long-duration requirements are in development, they are in early stages and have yet to be demonstrated at even pilot scale.⁷⁴ Because the No Fuels Network" scenario relies on unknown or yet proven resources to provide electric system reliability, it is rated and presented as the most challenging case when it comes to technical maturity.

Finally, the Resilient Electrification and the High Carbon Sequestration scenarios have a more favorable rating on technical maturity, as the uncertainty around their feasibility is smaller. Increased electrification in urban areas and installation of fuel cells at large scale, although technically challenging, are better known and understood technologies, notwithstanding uncertainties for scaling electrification to 100% of buildings by 2035. Carbon capture and sequestration are less uncertain technologies having been in use for industrial purposes, although they still have inherent technological risk and ultimate cost is uncertain in a California-specific context.

⁷²United Kingdom Health and Safety Executive, "RR1047 Injecting hydrogen into the gas network - a literature search," p. v, 2015, available at: https://www.hse.gov.uk/research/rrpdf/rr1047.pdf; see also Gas Technology Institute, "Review Studies of Hydrogen Use in Natural Gas Distribution Systems," p. 1, December 2010, available at: https://www.nrel.gov/docs/fy13osti/51995.pdf (Appendix A to Melainaet al., "Blending Hydrogen into Natural Gas Pipeline Networks: A Review of Key Issues," March 2013)

⁷³Electrolyzer cost curves in "High clean fuels" scenario are in line with the European Commission's Advanced System Studies for Energy Transition ("ASSET") Project; see Capros et al., "Technology pathways in decarbonisation scenario," July 2018, available at: https://ec.europa.eu/ energy/sites/ener/files/documents/2018_06_27_technology_pathways_-_finalreportmain2.pdf.

⁷⁴Tuttman, M. and Litzelman, S., "Why Long-Duration Energy Storage Matters," ARPA-E, April 01, 2020, available at: https://arpa-e.energy.gov/ 40 news-and-media/blog-posts/why-long-duration-energy-storage-matters.



3.5 Affordability

The economy-wide modeling of California decarbonization, coupled with an assessment of the clean fuels infrastructure investment needs, projects that a clean fuels network is a part of the most affordable (least cost) scenarios to help achieve full carbon neutrality while enabling system resiliency, decarbonizing hard-to-abate sectors, and preserving optionality along California's path to decarbonization. Exhibit 3.3 shows a comparison across scenarios of the net present value of total California costs from 2020 to 2050, incremental to a reference case representing business as usual.⁷⁵

Based on this analysis, the three most plausible scenarios that incorporate a clean fuels network are more affordable than the No Fuels Network scenario and therefore offer more affordable (and achievable) ways to enable California decarbonization and provide resiliency. Thermal generation and clean molecules are the lowest-cost approach for backing up the high-renewables system. Without a clean fuels network, a significantly larger buildout of renewables and storage is needed. Alternative forms of long duration storage would need to be scaled up from a nascent level and would need to reach low price targets to avoid a high cost burden.⁷⁶

While considerable investment is needed to achieve full decarbonization, in all scenarios it is partially offset by reductions in spending on traditional fuels, including petroleum products and traditional natural gas. Based on this analysis, the reduced traditional fuel spending could amount to more than \$600B in NPV from 2020 to 2050. If ramped down cost effectively and safely, this reduction in spend could help fund investments in clean technologies and fuels, supporting a more affordable energy transition.

It should be noted that across the reference case and all scenarios modeled, the total net cost estimates are uncertain given variations in actual technology costs from forecasts and given unknowns around implementation and adoption. Total costs are based on cost projections over a 30-year timeframe, with assumptions around nascent technologies, customer behaviors, global fuel production and demand, etc. Although they must be considered with these uncertainties in mind and alongside other key criteria, total projected system costs still are an informative and critical consideration.

System costs are modeled through 2050. Beyond 2050, uncertainty continues to increase and the relative costs across scenarios could change. For example, annual savings associated with reduced traditional consumption and with reduced maintenance and sustaining capital investments resulting from gas infrastructure decommissioning will likely be ongoing beyond 2050. Additionally, beyond 2050 new capital investments will be needed to replace assets as they reach the end of their useful life; the future technology cost curves and real lifetimes will influence the cost to replace. Customer choices and behaviors that influence demand, such as vehicle miles travelled and building efficiency, will continually evolve. Regularly evaluating these and other critical trends over time can help maintain a long-term outlook on relative costs across pathways.

⁷⁵The reference (business as usual) case represents a baseline of California total energy system spend, in a scenario where the state does not meet its decarbonization targets. This modeling suggests the 30-year present value of the reference case is ~\$2.6T. The net present value across decarbonization scenarios is incremental to that reference value; it represents the additional costs incurred to fully decarbonize the system (e.g., renewables, storage, clean fuels, etc.) and the related savings (e.g., reduced spend on traditional fuels).

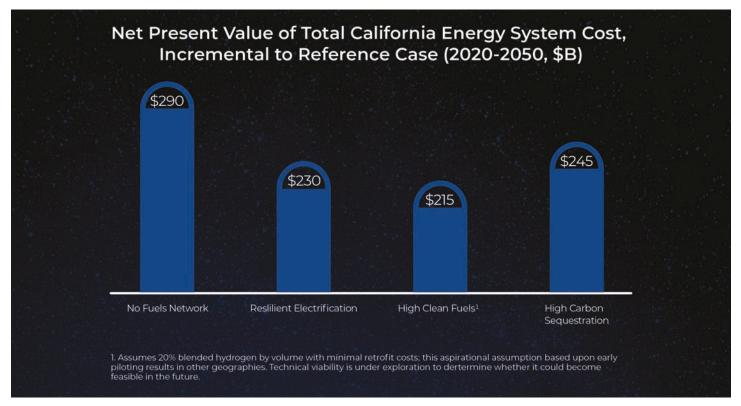
⁷⁶Sepulveda et al., "The design space for long-duration energy storage in decarbonized power systems," 6 Nature Energy 506 (2021), available at: https://www.nature.com/articles/s41560-021-00796-8.pdf?proof=t.

SoCalGas.

STUDY RESULTS

Decarbonizing the system without the fuels network is significantly more expensive compared to alternative pathways. The other three scenarios with varying focus on different decarbonization levers – Resilient Electrification, High Clean Fuels, and Carbon Sequestration -- all fall within a similar range of costs, all lower than the No Fuels Network scenario.⁷⁷

Exhibit 3.4 Net present value of costs incremental to reference case by scenario, 2020 – 205078



In conclusion, the scenarios modeling coupled with an assessment of the investment required in a clean fuels network shows that a range of distinct energy infrastructure end-states could enable California to meet its decarbonization goals reliably. The analysis indicates that a clean fuels system with a blend of hydrogen, biogas, and traditional natural gas offset by CCUS, can enable reliable and resilient decarbonization, decarbonize hard-to-abate sectors, and reduce overall cost while preserving optionality of the energy transition.

The extent to which different decarbonization levers are applied varies across scenarios; the implications for the total system and for the supporting fuels infrastructure are explored in other sections.

⁷⁸Cost estimates do not factor in the relative resiliency value, such as societal costs incurred due to outages from a system unable to withstand unexpected or extreme weather events, which costs would be greatest in the No Fuels Network scenario.



WHAT A CLEAN FUELS NETWORK WOULD ENTAIL

A clean fuels network assists in the production, transmission, distribution, consumption, and storage of clean fuels including hydrogen, biogas, synthetic natural gas, biofuels and synthetic fuels (defined in Section 1). Additionally, because direct decarbonization of traditional fuels involves carbon capture, this network also assists with the secure transport and sequestration or utilization of carbon dioxide.

Developing a clean fuels network will require a shift from transporting pure fossil-based methane today to a system that will need to be able to transport new clean fuels and enable carbon management. Some of those fuels (such as biogas and syngas) are "drop-in fuels" requiring no change in the current infrastructure to support their transport. Transporting hydrogen can take significant advantage of leveraging the existing system but will also require new investments to achieve hydrogen readiness, adequate hydrogen storage, and delivery of significant hydrogen volumes to new use cases (e.g., heavy-duty, long-haul vehicles).

4.1 A Potential clean fuels network in Southern California

The scenario modeling demonstrates that prospective pathways rely on a diverse blend of fuels including hydrogen, biogas, and traditional natural gas with carbon management. All viable scenarios reach netzero and require investments in both new and existing infrastructure to deliver clean fuels to industry, transportation, thermal generation and other sectors as well as manage carbon.

A clean fuels network in Southern California that meets the needs of the viable scenarios could be composed of several key elements (Exhibit 4.1):

- > A clean fuels transmission backbone system serving thermal generators, trucking routes, and connecting industrial hydrogen demand with hydrogen supply. This backbone system will likely require coordination across states as well. This network could potentially link the important industrial hubs of Los Angeles all the way to Houston connecting through the renewable-rich states of Arizona and New Mexico. In the case of substantial hydrogen volumes, multiple natural gas transmission pipelines would need to either blend hydrogen alongside natural gas or be retrofitted for hydrogen transport. Parallel pipelines, such as those found in southeastern California, would facilitate this retrofit process, similar to Europe where hydrogen pipeline retrofits will generally occur where parallel pipelines exist. The parallel pipelines in southeastern California are located near two other key facets of the clean fuels network: (1) renewable energy resources, unlocking a potential interconnect opportunity with green hydrogen production, and (2) the I-10 Freeway and trucking corridor, where hydrogen refueling stations could be built.
- > CO2 could need to be captured, transported, and sequestered from industrial clusters such as those in San Bernardino County and Kern County. In the instance of significant carbon capture and utilization or sequestration, CO2 pipelines would likely be needed to transport the quantities of CO2 to sequestration or utilization sites.



WHAT A CLEAN FUELS NETWORK WOULD ENTAIL

In scenarios where hydrogen concentration in the pipelines across the state far exceeds the technical blend limits, hydrogen could be concentrated into one region to create a "hydrogen hub". Compared to several other regions that were considered for this hydrogen hub, the Los Angeles Basin is a highly attractive candidate due to its high natural gas consumption, potential for industrial offtake (e.g., ports, airports, refineries, logistics centers, etc.), and proximity to renewable energy resources. By concentrating hydrogen adoption in one region, the remainder of the gas transmission and distribution system could undergo minimal retrofitting given blending thresholds in other parts of the system would not be exceeded. Hydrogen hubs could also deliver hydrogen via fuel cells that provide baseload power to electrified appliances. This could potentially result in higher end-use electrification: clean molecules are delivered to fuel cells, converted to clean electrons that then power homes and buildings.

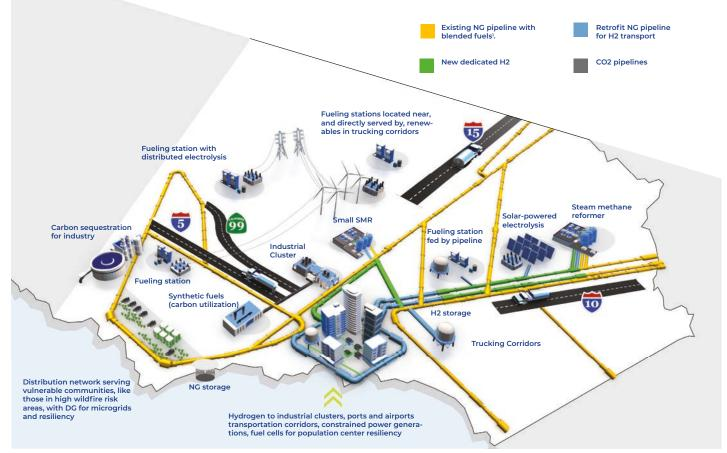
> Other critical elements include:

• Hydrogen refueling stations potentially placed along key transit corridors to provide clean fuels to long-haul trucks supported by hydrogen pipelines or on-site hydrogen production.

• Steam methane reformers (SMRs) and electrolyzers to produce hydrogen.

• Fuel cells and fuel-flexible distributed generation powered by today's natural gas system and transitioned overtime to be fueled by a clean fuels network–whether biogas, hydrogen, or traditional natural gas offset by CCUS and deployed especially in high wildfire risk areas so customers have the back-up power they need in case of electric outage.

Exhibit 4.1. Illustrative Vision of a Potential Clean Fuels Network in Southern California



1. Pipelines containing a blend of fossil natural gas offset by CCUS; biogas; hydrogen up to safe blending standards





4.2 Clean fuels use cases

Clean fuels such as biogas (also frequently referred to as Renewable Natural Gas or RNG), hydrogen, and traditional gas supported by carbon capture can serve a number of different use cases in support of achieving California's carbon neutral goals:

Industry

The industrial sector accounts for approximately 21% of California's current emissions⁷⁹, with fuels used for both heating needs and as chemical feedstocks. Carbon-neutral hydrogen, biogas, and CCUS⁸⁰ are likely to play a key role in decarbonizing the industrial sector as discussed in the scenario analysis in subsequent sections.

• Fuels for heating needs: Industrial heat applications are usually categorized according to the process temperature: very high-grade applications (above 1,000°C), high-grade applications (400 to 1000°C), medium-grade applications (100 to 400°C), and low-grade applications (less than 100°C).⁸¹ Many industrial heating needs today are powered by traditional fuel combustion. The high-grade heating category includes the iron, steel, chemicals, and petrochemicals industries, and is where hydrogen has the most promising application. To remain viable and competitive in a decarbonized future, industrial customers with high temperature heat demands are likely to need access to a reliable, low-cost decarbonized fuel. Replacing traditional fuels with carbon neutral hydrogen as a source of high-grade heat could be a cost-effective option. Some industries could retrofit gas-fired furnaces to run on hydrogen, while others could combine hydrogen with biogas or traditional natural gas offset by CCUS.

• Fuels as feedstock: Today, hydrogen is predominantly used in industry as a feedstock. In the US, more than 95% of hydrogen is directly used in the industrial processes of oil refining, ammonia production, methanol and other chemicals production.⁸² Hydrogen used as a feedstock in these industrial applications will need to transition to net-zero-carbon in order to meet California's decarbonization goals. This transition could involve producing hydrogen from biomass, using SMR plants with carbon capture, or expanding hydrogen production through electrolysis powered by renewable energy.

> Transportation

Approximately 40% of total greenhouse gas emissions in California today come from the transportation sector – the largest single emissions contributor. The light-duty vehicle industry has started to shift towards zero emissions vehicles, currently dominated by battery EVs (BEVs) and complemented by hydrogen fuel cell electric vehicles (FCEVs). Other segments of the transport sector - including heavy-duty vehicles, aviation, and shipping - are more challenging to decarbonize.

• Long-haul, heavy-duty transportation requires significant range while towing heavy loads which may favor the higher energy densities and faster refueling times of FCEV, resulting in significant hydrogen demand. These vehicles will also cross state-lines and will therefore require infrastructure in neighboring states as well.

⁷⁹California Air Resources Board, "California Greenhouse Gas Emissions for 2000 to 2019, Trends of Emissions and Other Indicators," p. 18, July 2021, available at: https://ww3.arb.ca.gov/cc/inventory/pubs/reports/2000_2019/ghg_inventory_trends_00-19.pdf.

⁸⁰Peridas, G., "Permitting Carbon Capture & Storage Projects in California," Lawrence Livermore National Laboratory (LLNL-TR-817425), February 2021, available at: https://www-gs.llnl.gov/content/assets/docs/energy/CA_CCS_PermittingReport.pdf.

^{s1}McKinsey & Company, "Plugging in: What electrification can do for industry," May 2020, available at: https://www.mckinsey.com/industries/electricpower-and-natural-gas/our-insights/plugging-in-what-electrification-can-do-for-industry.

⁸²US Department of Energy, Office of Fossil Energy, "Hydrogen Strategy: Enabling a Low Carbon Economy," July 2020, available at: https://www.energy.gov/sites/prod/files/2020/07/f76/USDOE_FE_Hydrogen_Strategy_July2020.pdf.



• Shipping and aviation: these sectors have the most significant direct electrification challenges but have a variety of clean fuel options. Drop-in fuels (e.g., biofuels) are alternatives for fossil-derived fuels to serve these sectors. As "drop-in" fuels, they require no change in infrastructure or in vehicle make-up. Drop-in fuels can come from a variety of carbon feedstocks based on either organic material, such as vegetable oil, or captured CO2. Among the possible pathways to produce these alternative fuels, all require hydrogen as a primary feedstock to be combined with a carbon source, in the case of synthetic hydrocarbons, or nitrogen, in the case of ammonia. In both cases, hydrogen can contribute to lowering the carbon emissions of aviation and shipping.

• Light-duty vehicle sector: both BEVs and FCEVs could be needed to address different use cases.

Thermal Generation

As discussed in previous sections, thermal generation will be important to provide reliability, resiliency, and resource adequacy in a future decarbonized California to support weatherdependent intermittent renewable resources and fluctuations in demand. The key value these plants will ultimately provide is focused on the capacity backup they deliver to support different types of reliability events (e.g., multi-day periods where renewable production is significantly lower than demand). Thermal generation could be supported by a range of fuels including biogas, traditional natural gas supported by CCUS and hydrogen which could be used in thermal generation plants. The Los Angeles 100% Renewable Energy Study by LADWP highlights the need for "renewably fueled combustion turbines" in the LA Basin.⁸³ Those renewably fueled combustion turbines are built primarily to support reliability of the power system and provide capacity backup for times with low renewable output for multiple days. Having in-state and in-market generation reduces the risks associated with relying solely on transmission lines to bring wind and solar energy to the Los Angeles area given natural disaster risks (e.g., fire, earthquakes) and would allow the state to reduce expensive transmission upgrades. Additionally, the Los Angeles 100% Renewable Energy Study critically highlights the role renewably fueled generators can play in supporting local resource adequacy by providing multi-day load balancing support particularly during periods with low wind and solar resource availability. Resource adequacy helps ensure that utilities like LADWP have adequate generation supply that is at the right location and adequate availability so that even during a transmission or generation outage there is adequate backup capacity – optimally, this spare capacity is located "locally" to provide backup to transmission related outages. The LA100 study concluded that "Maintaining sufficient in-basin firm capacity resources allows the future systems to continue uninterrupted operation during infrequent but impactful long-duration transmission outages."84

⁸³Cochran et al., "LA100: The Los Angeles 100% Renewable Energy Study," National Renewable Energy Laboratory (NREL/TP-6A20-79444), p. 29, March 2021, available at: https://www.nrel.gov/docs/fy21osti/79444-ES.pdf. Renewable fuels include biofuels and green hydrogen. 5/1d. at p. 34.



- Decarbonizing residential and commercial buildings: Today, SoCalGas customers overwhelmingly use natural gas from the pipeline network for heating and cooking needs in their households and businesses. Biogas, carbon-neutral hydrogen, and even traditional natural gas coupled with direct air capture (DAC) elsewhere could enable resilient decarbonization of the broader building sector while continuing to use the existing gas infrastructure. In addition to clean fuel replacement, electrification of end-uses will play a role. It is expected that end-uses such as space and water heating in buildings will be electrified; at this point, the feasibility and costs of full electrification and decommissioning are still being examined. Collaboration to assess the benefits of each solution as well as ways to enhance the local reliability and resiliency with substation-level clean fuel backup can create better solutions for customers. Electrification and clean fuels can work in concert to drive decarbonization, provide resiliency, and minimize cost impacts (e.g., lower transmission and distribution electric infrastructure investment by using fuel appliances during times of peak electric demand).
- Fuel cell resiliency support: As the reverse reaction of electrolysis, fuel cells convert hydrogen and oxygen into electricity and water. Some of them can run on pure hydrogen as a feedstock, although most of those commercially available today first reform methane including synthetic or renewable methane into hydrogen. Fuel cells that run on hydrogen can be particularly useful in a clean fuels network where hydrogen, rather than being disseminated and combusted in individual buildings, is sent to fuel cells in electric substations for decentralized electricity production, providing back-up power in case of an electric transmission failure.

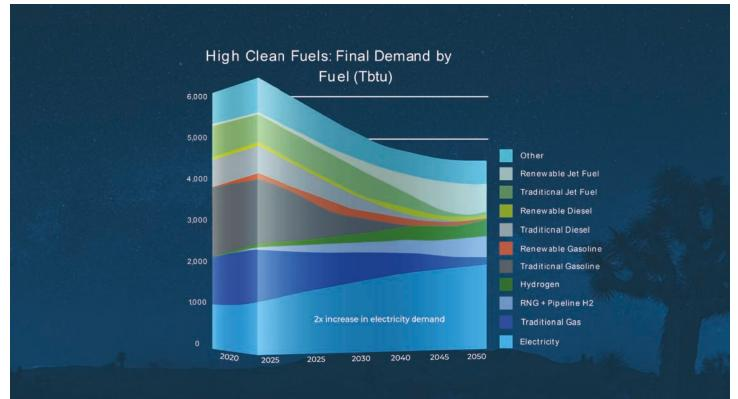


Exhibit 4.2 High Clean Fuels: Modeled Demand by Fuel



4.3 Producing and transporting biogas

Biogas supply

Biogas can be produced from different feedstocks:

- Waste gases gas emitted from landfills, wastewater treatment plants, and dairy farms. Waste gases are already in the form of methane, and thus require only cleaning to be ready for pipeline injection. The California legislature, through enactment of SB 1440 (Hueso 2018), expressed and codified the critical role biogas plays in mitigating methane emissions from California's waste streams. As noted by the CPUC Energy Division staff, "CARB's SLCP Reduction Strategy" notes that a significant amount of GHG emissions come from waste streams and an optimal way to reduce emissions from waste streams is to capture them. Those captured emissions, in the form of biomethane or Bio-SNG, become a pipeline injectable gas interchangeable with traditional natural gas. This Staff Proposal marks a substantial and important next step toward decarbonizing waste streams, an overlooked and underestimated source of carbon emissions and fuel that will be an essential component in helping California meet its climate goals moving forward.⁸⁵
- > Wet biomass algae or crop residue is a relatively inefficient feedstock to gasify due to high water content. Wet biomass can more efficiently be turned into biogas via anaerobic digestion.
- > Dry biomass forest residue, which is typically gasified and the syngas mixture is then used to make liquid fuels through the Fischer-Tropsch process. Because biofuels are overall more valuable than biogas, and the scale and capital required for biomass gasification is high, it is usually more economic to use dry biomass as a feedstock for biofuels, as opposed to biogas.

The decarbonization scenarios modeling considers the US-wide supply of biomass and biogas, based respectively on the DOE's Billion Ton Study⁸⁶ and the American Gas Foundation's study "Renewable Sources of Natural Gas."⁸⁷ The potential supply of biogas is likely such that it will form a part of a larger mix of clean fuels necessary to support the decarbonization of California's gas grid. It is likely that other states will also demand biogas and biomass; thus the decarbonization scenarios modeling assumed that all US states meet the same decarbonization targets as California.

Biogas Transport

Biogas requires no changes to gas delivery infrastructure or customer end-uses given the same molecule properties as traditional methane. It is already used today to reduce carbon emissions not only from the gas system but from mobile sources which have historically relied on the liquid fuels system (e.g., gasoline and diesel).

⁸⁵California Public Utilities Commission, Energy Division, "R.13-02-008 Phase 4A Staff Proposal (DRAFT)," p. 56, June 2021, available at: https://docs.cpuc.ca.gov/PublishedDocs/Efile/C000/M386/K579/386579735.PDF.

⁸⁶Department of Energy, "2016 Billion-Ton Report: Advancing Domestic Resources for a Thriving Bioeconomy," July 2016, available at: https://www.energy.gov/sites/default/files/2016/12/f34/2016_billion_ton_report_12.2.16_0.pdf.

⁸⁷American Gas Foundation, ICF, "Renewable Sources of Natural Gas: Supply And Emissions Reduction Assessment", December 2019, available at: https://www.gasfoundation.org/wp-content/uploads/2019/12/AGF-2019-RNG-Study-Full-Report-FINAL-12-18-19.pdf.



4.4 Producing and transporting carbon-neutral hydrogen

Both new and existing infrastructure is needed to produce and deliver carbon-neutral hydrogen to industry, transportation, and other sectors. Across the modeled scenarios, demand for and supply of hydrogen are modeled to increase to 100 - 235 TBtu by 2035 and 350 – 780 TBtu by 2050 (Exhibit 4.3).

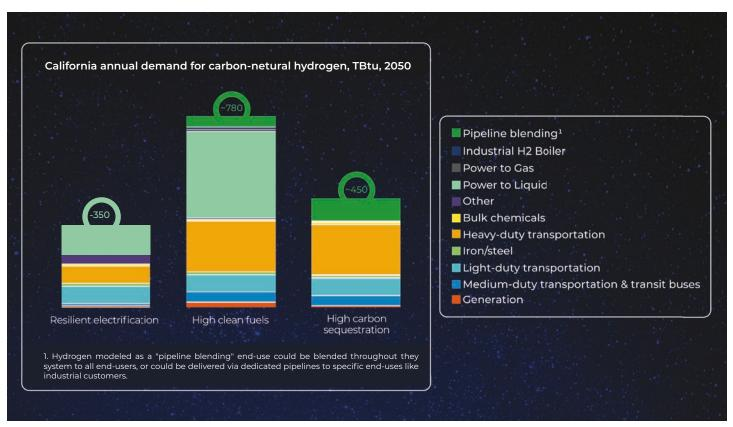


Exhibit 4.3: California demand for carbon-neutral hydrogen

Hydrogen supply

SMR: Steam methane reformation (SMR) produces the vast majority of hydrogen in California today and is a fossil fuel-intensive process with carbon emissions. SMR-based hydrogen can have a lower carbon footprint when coupled with CCUS, producing what is often referred to as "blue" hydrogen.⁸⁸ For it to be carbon-neutral, this blue hydrogen would have to be produced from methane that is free from fugitive emissions along the value chain. Given that SMR capacity is already built out in California today and the technology is mature and proven to be viable, SMR will likely play a role in the ramp up of hydrogen production across California.

⁸⁸Department of Energy, Office of Energy Efficiency and Renewable Energy, "Hydrogen Production: Natural Gas Reforming," available at: https:// www.energy.gov/eere/fuelcells/hydrogen-production-natural-gas-reforming.



Electrolysis: Over time, renewably powered electrolysis, often referred to as "green" hydrogen, becomes an increasingly important contributor to carbon-neutral hydrogen supply. Electrolytic hydrogen is expected to come down the cost curve - especially in this decade- driven both by forecasted reductions in electrolyzer capex and by very low marginal cost of electricity from increasing renewables. Assuming electrolyzers have access to wholesale electric rates or are directly co-located with by renewables, low-cost hydrogen – reaching values below approximately \$2/kg - could be produced.⁸⁹

Additionally, the results of the decarbonization scenarios modeling demonstrate that electrolysis could become an important resource for integration of renewables into the electric system. Electrolysis is able to quickly ramp up and down to meet electric system needs – consuming electricity when supply is high and demand is low, and thus reducing curtailment, and shutting down when demand increases from less flexible end-uses.⁹⁰ If operated in a system-optimized way, electrolyzers' value as a flexible load is significant; as a result, least-cost optimization modeling selects an increasing proportion of hydrogen to be produced from electrolysis over time.

Other hydrogen supply technologies: More recent technologies could play an important role in carbon-neutral hydrogen production including: (1) Bioenergy with carbon capture and storage (BECCS) wherein biomass is converted into hydrogen with the resulting carbon emissions captured and stored, potentially resulting in net negative carbon; (2) Methane pyrolysis: a high-temperature process through which methane is converted into hydrogen and solid carbon; and (3) Autothermal reforming (ATR): ATR converts traditional natural gas to syngas, a combination of hydrogen and carbon monoxide, which can then be separated to produce pure hydrogen.⁹¹ Given the recent scaling up of hydrogen, the scale of innovation has been dramatically accelerating with many new approaches and technologies to produce hydrogen on the horizon. Monitoring technical developments for these and other clean fuel technologies to continuously refine the assumptions that can inform California's path to decarbonization will be important.

Hydrogen transportation and storage infrastructure

Hydrogen transportation has an advantage of being able to use existing infrastructure by either blending in hydrogen alongside natural gas or potentially retrofitting existing infrastructure to carry hydrogen. Blending could be a potential solution where the percentage of volume of hydrogen needing to be transported alongside methane remains relatively low. Where higher concentrations of hydrogen are needed, delivery infrastructure will either need full retrofits or new infrastructure. Additionally, new delivery infrastructure could be needed to deliver hydrogen at significant volumes to industrial customers and long-haul trucking refueling stations where adequate pipeline capacity does not exist today, or if separation technologies cannot produce pure enough hydrogen for dedicated end-uses.

https://data.bloomberglp.com/professional/sites/24/BNEF-Hydrogen-Economy-Outlook-Key-Messages-30-Mar-2020.pdf.

⁹⁰International Renewable Energy Agency, "Renewable Power-to-Hydrogen: Innovation Landscape Brief," 2019, available at: https://www.irena.org/-/media/Files/IRENA/Agency/Publication/2019/Sep/IRENA_Power-to-Hydrogen_Innovation_2019.pdf.

⁹¹Air Liquide, "Autothermal Reforming (ATR) - Syngas Generation," 2021, available at:

⁸⁹Bloomberg New Energy Finance, "Hydrogen Economy Outlook," p. 4, March 2020, available at:

https://www.engineering-airliquide.com/autothermal-reforming-atr-syngas-generation.

SoCalGas.

WHAT A CLEAN FUELS NETWORK WOULD ENTAIL

Blending: Hydrogen can leverage the current natural gas system through blending hydrogen alongside natural gas in existing gas transmission and delivery infrastructure. Significant research and pilots are underway across the industry to determine the level of hydrogen blending that can safely occur within different components of current natural gas transmission and delivery infrastructure:

- > National Renewables Energy Laboratory (NREL)⁹² and other gas and transmission and delivery infrastructure studies have indicated that softer steel transmission pipelines could potentially tolerate 20% hydrogen blending (by volume) whereas plastic distribution pipelines have relatively high blending tolerances.
- > In Germany, a technical standard sets the hydrogen blending limit at 10% by volume; however, several trials have tested higher admixture rates.⁹³
- > Italy's Snam successfully completed a trial in December 2019 carrying 10% hydrogen via transmission pipelines to two industrial customers; the utility is assessing the condition of its grid in order to blend hydrogen more broadly.⁹⁴
- > In Australia, a government-endorsed study found that 10% hydrogen by volume could be blended with no modifications to pipelines or appliances. Australian Gas Infrastructure Group plans to blend 5% hydrogen into the gas supply of 700 homes.⁹⁵

Based upon literature review and the latest pilot findings, the analysis tests the impact of different pipelines blending tolerances ranging from 5-20%, with variation across the scenarios. Investment requirements were estimated for required upgrades to other components of the gas transmission and delivery system, like compressor stations.⁹⁶ There are also technologies that could be needed to manage the complexity of transporting blended hydrogen:

- Blending stations: These facilities extract natural gas from a pipeline, mix it with hydrogen, and inject the blended gas back into the pipeline. This process helps avoid uneven mixing and acute pockets of hydrogen that could cause pipeline embrittlement.
- Separation technology: Technologies such as pressure-swing adsorption (PSA), membranes, and electrochemical hydrogen purification and compression (EHPC) can separate hydrogen from natural gas. Pressure-swing adsorption is an established, widely used process in industry today, although its large size and gas volume requirements do not necessarily make it the optimal solution for all potential hydrogen end-users within California. The costs of membranes and EHPC equipment are rapidly coming down the cost curve as deployment and testing ramps up. Whether separation technologies can produce sufficiently pure hydrogen for dedicated end uses, like FCEVs, has yet to be tested at scale.

https://www.rechargenews.com/transition/e-on-to-convert-natural-gas-pipeline-to-carry-pure-hydrogen/2-1-910119.

⁹²Melaina et al., "Blending Hydrogen into Natural Gas Pipeline Networks; A Review of Key Issues," National Renewable Energy Laboratory (NREL/ TP-5600-51995), March 2013, available at: https://www.nrel.gov/docs/fy13osti/51995.pdf.

⁹³Radowitz, B., "E.ON to convert natural gas pipeline to carry pure hydrogen," Recharge News, November 2020, available at:

⁹⁴Jewkes, S., "Italy drafts guidelines for national hydrogen strategy, document shows," Reuters, November 2020, available at: https://www.reuters.com/article/us-italy-hydrogen-idUKKBN27W1VI.

⁹⁵"Australia's Gas Infrastructure Owners Test Hydrogen Blending," Journal of Petroleum Technology, February 2021, available at: https://jpt.spe.org/australias-gas-infrastructure-owners-test-hydrogen-blending.

⁹⁶Siemens Energy, "Hydrogen infrastructure – the pillar of energy transition: The practical conversion of long-distance gas networks to hydrogen operation," 2020, available at: https://assets.siemens-energy.com/siemens/assets/api/uuid:3d4339dc-434e-4692-81a0-a55adbcaa92e/200915whitepaper-h2-infrastructure-en.pdf, HyGrid, "Flexible Hybrid Separation System for H2 Recovery from NG Grids," August 2016; IEA Greenhouse Gas R&D Programme, "Reduction of CO2 Emissions by Adding Hydrogen to Natural Gas," Report No. PH4/24, October 2003, available at: https://ieaghg.org/docs/General_Docs/Reports/Ph4-24%20Hydrogen%20in%20nat%20qas.pdf.



With further research, testing, and innovation that is already underway there could be opportunities to further increase the amount of hydrogen currently blended into the natural gas system which would lower the overall costs of transporting and delivering hydrogen and further usage of existing infrastructure. SoCalGas is testing and demonstrating the viability of hydrogen blending⁹⁷, and is collaborating with California's other gas utilities, research institutions and the California Energy Commission to develop a hydrogen blending standard for regulatory review.⁹⁸ The research, testing, and demonstration efforts that are currently under way will inform the viability assessment and cost estimates of the scenarios in this analysis.

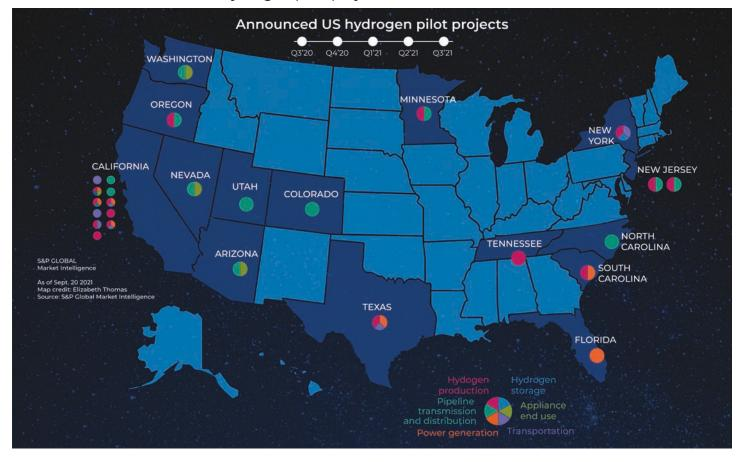


Exhibit 4.4 – Announced U.S. hydrogen pilot projects⁹⁹

Pure hydrogen transmission and delivery

Given the challenges and potential limitations of retrofitting existing natural gas infrastructure and enduses to accommodate high hydrogen concentrations, it is likely that a dedicated hydrogen transportation network is a more cost-effective means of delivering large volumes of hydrogen to dedicated end-uses, such as industrial customers and transportation hubs. Accordingly, the hydrogen for pipeline blending shown in Exhibit 4.3 in the High Carbon Sequestration scenario was assumed to be delivered via dedicated pipeline to specific parts of the gas network, rather than blended across the entire system.

⁹⁷See, https://newsroom.socalgas.com/press-release/socalgas-among-first-in-the-nation-to-test-hydrogen-blending-in-real-world.

⁹⁸CPUC, "Joint Application of Southern California Gas Company (U 904 G), San Diego Gas & Electric Company (U 902 G), Pacific Gas and Electric Company (U 39 G), and Southwest Gas Corporate (U 905 G) regarding hydrogen-related additions or revisions to the standard renewable gas interconnection tariff," November 2020, available at: https://www.socalgas.com/sites/default/files/2020-11/Utilities_Joint_ Application_Prelim_H²_Injection_Standard_11-20-20.pdf.

⁹⁹Authorized for republication and use by S&P Global Market Intelligence.



For example:
 In the UK, the H21 project seeks to convert gas grids across the North of England (e.g., the city of Loads) to pure bydrogon between 2028 and 2025: this includes converting natural gas distribution.

- Leeds) to pure hydrogen between 2028 and 2035; this includes converting natural gas distribution pipelines, appliances, and 3.7 million meter points for 100% hydrogen use.¹⁰⁰
- > Utility E.ON has announced it will retrofit a natural gas pipeline to carry 100% hydrogen.¹⁰¹

However, where infrastructure does not exist today, or capacity is inadequate for delivery of pure hydrogen, new infrastructure will need to be developed. To that end, SoCalGas can evaluate investments in dedicated hydrogen pipelines; for example, in order to provide hydrogen to industrial clusters. As the cost of hydrogen declines and demand increases, this initial dedicated hydrogen infrastructure to industrial clusters could be built up to meet growing demand for decarbonized fuel over time. This concept is described in greater detail in a later section.

There are two other options for delivering pure hydrogen outside of using pipeline infrastructure:

- > On-site hydrogen production: for relatively small volumes this could be feasible. At larger volumes, siting constraints near areas of consumption (e.g., hydrogen refueling stations or power plants) become considerable given the size of the electrolyzer, electric delivery infrastructure, and hydrogen storage needs (e.g., a tank).
- > Hydrogen trucking: For shorter distances and low volumes of hydrogen, trucking may be an economic transportation option. The results of the analysis supporting this work found that large volumes of hydrogen exceed levels where hydrogen trucking would be cost-effective.

Hydrogen storage

With hydrogen produced from intermittent renewables, hydrogen storage becomes a needed investment for a clean fuels system. The amount of hydrogen storage needed will be largely dependent on the fluctuations in green hydrogen production and the amount of hydrogen needed for grid reliability and local resource adequacy. Grid reliability and local resource adequacy will rise in importance in a fully decarbonized California when low solar and wind energy production may periodically occur for long periods of time. Hydrogen storage is a critical tool to address these needs. Seasonal demand volatility for hydrogen may be less significant than what is experienced by the natural gas system today, given that transportation demand is less seasonal.

There are several solutions for hydrogen storage including aboveground storage tanks, ammonia storage, and salt caverns such as those found in Delta, Utah. SoCalGas' underground storage facilities are all depleted reservoirs. If hydrogen were blended and stored in these existing facilities, issues such as biomethanation and hydrogen sulfide formation may arise, even at hydrogen concentrations less than 10% by volume. However, if further research and development reduced those technical barriers, existing underground gas storage facilities could provide a more cost-effective storage solution. SoCalGas will also study other storage alternatives such as ammonia and hard rock caverns to better understand a full spectrum of hydrogen storage options, capable of meeting needs of our customers in a decarbonized future.

¹⁰¹Radowitz, B., "E.ON to convert natural gas pipeline to carry pure hydrogen," Recharge News, November 2020, available at:

https://www.rechargenews.com/transition/e-on-to-convert-natural-gas-pipeline-to-carry-pure-hydrogen/2-1-910119.

¹⁰⁰H21, "H21 North of England," available at: https://h21.green/projects/h21-north-of-england/.



WHAT A CLEAN FUELS NETWORK WOULD ENTAIL



4.5 Carbon management

All scenarios discussed herein reach net-zero carbon, relying to some degree on carbon management through carbon capture and utilization or sequestration (Exhibit 4.3).

Carbon sources: Even in a fully decarbonized end-state, across all scenarios, CO2 continues to be emitted from: (a) industry; (b) biofuels production; and (c) aviation. Additionally, in some of the scenarios modeled, there is further CO2 emitted from (d) steam methane reformation; (e) remaining natural gas in buildings; and (f) natural gas-powered thermal generation plants. The carbon can be captured more efficiently from high CO2 concentration waste gases at large stationary carbon sources or from the ambient atmosphere using direct air capture (DAC).

Carbon sinks: Carbon can be sequestered via permanent geologic storage in saline reservoirs or oil and gas reservoirs. While most carbon sequestration today occurs in the process of enhanced oil recovery (EOR), long-term carbon sequestration in saline aquifers or oil and gas reservoirs would be necessary in high sequestration pathways. Research shows that the potential for saline aquifer sequestration in California is significant and likely adequate to meet the levels of carbon sequestration needed in California.¹⁰²

Different saline aquifers have different potential injection rates and associated costs of injection. This analysis assumes a "supply curve" of carbon sequestration: initial, smaller volumes of carbon can be sequestered at relatively lower cost; as volumes of sequestered carbon increase, higher-cost sequestration sites are needed.¹⁰³

Alternatively, carbon can be captured and used as a feedstock to produce carbon-neutral fuels via powerto-liquids processes in combination with hydrogen. These fuels then enable decarbonization of the transportation sector.

Beyond carbon sequestration and power-to liquids, emissions can be abated in two additional ways:

Products, like asphalt and plastics, use carbon as a feedstock. If this carbon comes from traditional fuels, the emissions and capture of those emissions within the product nets to zero.104

2 Bunkering, as defined in this analysis, refers to the reduction of emissions from parts of the economy that otherwise would not be required to reduce emissions under the California Air Resource's Board most recent emissions inventory. Today, aviation and shipping-related emissions are only accounted for if they come from intra-state travel.¹⁰⁵ These scenarios assume that over time, inter-state aviation and shipping emissions will be regulated and required to decarbonize. Therefore, in the near term, bunkering emissions from inter-state travel are relatively high. As the assumed potential for bunkering declines over time, the remaining bunkering that occurs comes only from international shipping and aviation.

¹⁰²Stanford Energy Futures Initiative, "An Action Plan for Carbon Capture and Storage in California: Opportunities, Challenges, and Solutions," p. 52, October 2020, available at: https://staticl.squarespace.com/static/58ec123cb3db2bd94e057628/t/5fda383062e28f00961c98db/1608136765723/EFI-Stanford-CA-CCS-FULL-rev2-12.11.20.pdf.

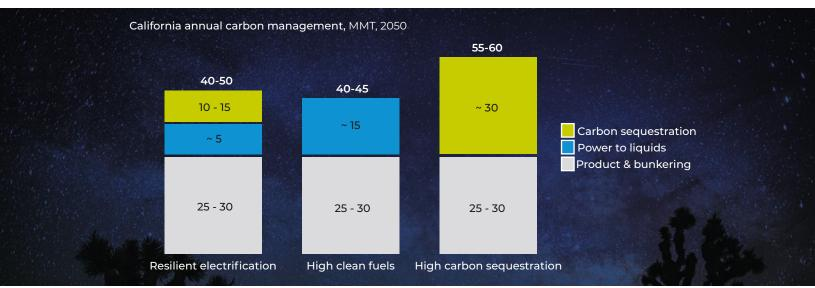
¹⁰³US Department of Energy, National Energy Technology Laboratory, Carbon Storage Program; NETL CO2 Saline Storage Cost Model; available at: https://netl.doe.gov/energy-analysis/details?id=2403.

¹⁰⁴Oliveira et al., "Achieving negative emissions in plastics life cycles through the conversion of biomass feedstock," 15 Biofuels, Bioprod. Bioref. 430, March 2021.

¹⁰⁵California Air Resources Board, "California Greenhouse Gas Emissions for 2000 to 2019, Trends of Emissions and Other Indicators," p. 9, July 2021, available at: https://ww3.arb.ca.gov/cc/inventory/pubs/reports/2000_2019/ghg_inventory_trends_00-19.pdf.



Exhibit 4.5 Carbon management¹⁰⁶



Carbon distribution/transportation

A clean fuels network could also be used for carbon management linking sources of CO2 emissions (thermal generation, industry, DAC) to consumers or sinks of CO2 (synthetic fuels production facilities and storage sites) with investment as a catalyst to help accelerate regional decarbonization and create an innovation engine to export new technologies. In addition, investing in the infrastructure to meet these customers' needs early on is key to helping maintain affordability and viability for these critical parts of the California economy.

Carbon can be moved from sources to sinks in one of three ways:

1 CO2 pipelines: CO2 pipelines are likely most applicable to cost-effectively transport CO2 molecules at scale over long distances. Additionally, pipelines are likely needed for emitters who cannot colocate with sequestration or utilization sites. When building new pipelines, high pressure allows for a dense phase state and can reduce overall transport cost per ton CO2.¹⁰⁷ It is likely that new pipelines and associated infrastructure (compressors, pumps) to transport CO2 would need to be built, or, alternatively, direct pipeline retrofits will transport CO2 at lower pressures and higher subsequent operational cost.

2 Co-location: Carbon emitters may in certain cases co-locate with carbon sequestration sites to minimize costs associated with transporting carbon to its ultimate sink. For example, Direct Air Capture facilities are likely to be developed directly proximate to sequestration sites to eliminate carbon transportation costs, as well as proximate to high quality renewables to minimize energy costs. Similarly, power-to-liquid facilities and other consumers of carbon could co-locate near emitters for low-cost access to carbon or co-locate near high quality renewables for lower cost hydrogen, ideally both.

3 Carbon trucking: For shorter distances and very low volumes of carbon, trucking may be an economic transportation option.

¹⁰⁶As discussed above, note that the High Clean Fuels scenario did not allow carbon sequestration.

¹⁰⁷Doctor et al., "IPCC Special Report on Carbon Dioxide Capture and Storage, Chapter 4, Transport of CO2," p. 184, March 2018, available at: https:// www.ipcc.ch/site/assets/uploads/2018/03/srccs_chapter4-1.pdf



4.6 California efforts underway to create a clean fuels network

In addition to the aforementioned conversion of the Intermountain Power Plant, the Request For Information (RFI) recently issued by LADWP (August 5, 2021), and the studies commissioned by the California Air Resources Board and the California Energy Commission, stakeholders across the state have been laying the groundwork for California's clean fuels network. Notably, LADWP has stated its intent to convert many of its plants to be hydrogen-ready. Plants are expected for an estimated 30% blend by 2025 with plans to fully convert several plants to be capable of handling 100% hydrogen by 2045.¹⁰⁸

The state has a goal of 200 hydrogen stations by 2025, in addition to 250,000 electric vehicle chargers. ¹⁰⁹ As of October 1, 2021, there were 47 hydrogen stations available in California, with 80 additional stations in various degrees of development.¹¹⁰ Most of those stations are supplied by trucks today given relatively low volumes compared to what would be required in a decarbonized California, with one Shell station in Torrance supplied by a hydrogen pipeline.¹¹¹ A broader network of hydrogen pipelines could catalyze the expansion of hydrogen refueling stations.

SoCalGas is collaborating with California's other gas utilities and with research institutions to develop a hydrogen blending standard for regulatory review. The research, testing, and demonstration efforts that are currently underway inform the viability assessment and cost estimates of the modeled scenarios.¹¹² In December 2020, SoCalGas announced a partnership with HyET Hydrogen to test EHPC technology for extracting hydrogen from a blended gas stream.¹¹³ Additionally, SoCalGas expects to break ground on its H2 Hydrogen Home project in late 2021, as a state-of-theart demonstration of a hydrogen-powered house.¹¹⁴

On the biogas front, the California Department of Food and Agriculture (CDFA) sponsors a Dairy Digester Research and Development Program (DDRDP), with funding coming from California Climate Investments.¹¹⁵ Entities that install dairy anaerobic digesters in California, thereby reducing greenhouse gas emissions, can receive financial assistance for those investments. SoCalGas is a stakeholder in the adoption of biogas, having committed to 5% RNG being delivered in its system for core customers by 2022 and 20% RNG by 2030.¹¹⁶

http://www.ladwpintake.com/the-future-of-ipp-is-green/.

https://cafcp.org/by_the_numbers.

¹⁰⁸Tucker, C., "Transforming LA's Last Coal Plant to Help Reach 100% Renewable Energy," available at:

¹⁰⁹California Governor's Executive Order B-48-18, January 2018, available at: https://www.ca.gov/archive/gov39/2018/01/26/governor-brown-takesaction-to-increase-zero-emission-vehicles-fund-new-climate-investments/index.html

¹¹⁰California Fuel Cell Partnership (CAFCP), "By the Numbers – FCEV Sales, FCEB, & Hydrogen Station Data," available at:

¹¹¹PR Newswire, "Air Products Selected for Technology Upgrade at Shell Hydrogen Fueling Station in Torrance, California," November 2016, available at:https://www.prnewswire.com/news-releases/air-products-selected-for-technology-upgrade-at-shell-hydrogen-fueling-station-in-torrance-california-300363279.html.

¹¹²Modeling and analysis performed in this document relies upon assumptions currently available from broader literature, expert interviews, and SoCalGas experts.

¹¹³PR Newswire, "SoCalGas to Test Technology that Could Transform Hydrogen Distribution and Enable Rapid Expansion of Hydrogen Fueling Stations," December 2020, available at: https://www.prnewswire.com/news-releases/socalgas-to-test-technology-that-could-transform-hydrogen-distribution-and-enable-rapid-expansion-of-hydrogen-fueling-stations-301194342.html.

¹¹⁴Sempra, "Hydrogen's Role in Clean Energy to Take the Spotlight in SoCalGas' 'H2 Hydrogen Home," December 2020, available at: https://sempra. mediaroom.com/index.php?s=19080&item=137866. The demonstration project includes natural gas blending for appliances.

¹¹⁵ California Department of Food and Agriculture, Dairy Digester Research & Development Program, https://www.cdfa.ca.gov/oefi/ddrdp/.

¹¹⁶SoCalGas, "Imagine the Possibilities," p. 4, April 2019, available at: https://www.socalgas.com/sites/default/files/2020-02/VisionPaper_Executive_ Summary.pdf.



VALUE OF CLEAN FUELS AND A CLEAN FUELS NETWORK

5

SoCalGas is unequivocally supportive of electrification as one important implement for decarbonizing. This analysis demonstrates the viability and need for a future clean fuels network, as a complement to electrification, to allow California to achieve full decarbonization. A clean fuels network provides multiple benefits, especially through the last 20% of emissions, and so that the decarbonization transition is affordable, provides reliability and resiliency, reduces reliance on nascent technologies, and helps mitigate potential customer conversion issues.

The value of clean fuels and a clean fuels network can be measured and evaluated in several different ways. A clean fuels approach is projected by this analysis to save energy customers between \$45 billion and \$75 billion over the course of the next 30 years in avoided costs, including for infrastructure, operations and customer equipment, that would otherwise be needed without a clean fuels network.¹¹⁷ Furthermore, the additional value of providing a clear pathway to address hard-to-abate sectors and an affordable, proven path to resiliency is hard to measure in monetary terms. This study did not attempt to put a monetary value on increased resiliency, nor did it quantify the economic impact of industrial customers potentially having less access to a fuel pipeline for processes that cannot be electrified.

The three most affordable, resilient, and technologically proven deep decarbonization pathways require clean fuels and a supporting clean fuels network. The No Fuels System scenario also relies more heavily upon unproven technologies such as multi-day storage solutions. In addition, clean fuels will be required to reach full net-zero in hard-to-abate sectors such as industry with high temperature heat processing that is unlikely to be cost effectively electrified.

Today, the existing natural gas infrastructure supports the reliability and affordability of California's energy system. In the future, clean fuels (e.g., hydrogen, biogas, carbon management) have the potential to decarbonize up to a significant portion of California's energy supply in a clean, resilient, and affordable energy system.

Under the more cost-effective scenarios modeled, clean thermal generation (i.e., hydrogen combustion, biogas combustion, methane combustion with carbon capture) is critical to maintain the affordability and resilience of the electricity network in a net-zero future. A clean fuels network to support clean thermal generation is the most economical solution modeled. All scenarios studied highlighted a significant increase in renewable energy from ~30 GW today to ~225 - 300 GW of wind and solar in 2050. Our analysis also found that alternative sources of energy are needed to meet demand in instances of multi-day 'flexibility' events where renewables cannot meet demand because of a combination of peaking demand and lower renewable resources. Current commercially proven battery storage solutions cannot presently meet the needs of those long-duration flexibility events. Across the plausible scenarios modeled, roughly 35-50 GW (vs. 35 GW of natural gas generation today) of thermal generation capacity is projected to be needed in California to affordably support a reliable and resilient electric system.

¹¹⁷This study estimates California's economy-wide cost to produce, deliver, and consume energy from 2020-2050. Costs vary depending on the demand side inputs and supply side assumptions and constraints applied to each scenario. Additional details can be found in the Appendix.



A clean fuels network supports decarbonization and electrification. Clean fuels and a clean fuels network fill several valuable roles in a decarbonized world:

- Resiliency: Underground gas networks are less susceptible to fire risk, climate risk, and public safety power shutoffs than the electric system in California. A clean fuels network can enable critical resiliency by delivering clean fuels directly to customers and by enabling resiliency in the electric network by providing clean fuels to distributed generation (e.g., fuel cells) in wildfire risk areas or critical portions of the network, such as downtown Los Angeles, which is particularly important in the high electrification scenario.
- > Supporting electricity decarbonization: Clean fuels and a clean fuels network can further support the electric grid by providing flexible peaking capacity particularly in constrained zones, like the Los Angeles Basin, where it is more challenging to expand electric infrastructure to support the additional load that will result from vehicle and building electrification.
- Providing decarbonized energy for customer end-uses: While building electrification is presumed to provide an affordable decarbonization pathway for numerous buildings and applications in California, even with ~60-95% of building space heating assumed to be electrified by 2050 across the three most plausible scenarios— there is still a role for a clean fuels infrastructure to support buildings in decarbonizing. In buildings where electrification is not cost effective or feasible, appliances that currently rely upon natural gas could in the future use clean fuels. Biogas, synthetic natural gas, natural gas offset by carbon sequestration, utilization, product or bunkering, and a limited amount of hydrogen blended with natural gas could provide these customers with decarbonized fuels that work with today's appliances.
- Providing infrastructure for carbon management: Pipelines to enable carbon management could be a critical part of a clean fuels network that enables California carbon neutrality goals. All scenarios highlighted a need for carbon capture and utilization, sequestration or both. The scale of carbon management ranges from 15-30 MMT of CO2 that is captured and either used (e.g., through "power-to-liquids" conversion) or sequestered. Given the significant volume of carbon and the distance between potential carbon capture sites to where it would be used or sequestered, pipelines become a potentially effective option to transport the carbon from "source" to "sink.
- > Enabling diversification that helps lower risk: Pursuing a diverse set of decarbonization levers reduces the risk of over-dependence on any one technology or set of technologies, so continuing to scale different technologies and decarbonization tools can de-risk California's decarbonization pathways in an uncertain environment. Diversification also minimizes other risks such as "single points of failure." For example, multiple infrastructure options to deliver energy (e.g., both molecules and electrons) could reduce risk versus a system reliant upon one method of energy delivery.



VALUE OF CLEAN FUELS AND A CLEAN FUELS NETWORK

Several public studies have highlighted the importance of clean fuels and a supporting clean fuels network.

- LA100: The Los Angeles 100% Renewable Energy Study by produced under the direction of the Los Angeles Department of Water and Power (LADWP) by the National Renewable Energy Laboratory (NREL) highlights the need for "renewably produced and storable fuels" to maintain reliability in the power sector.¹¹⁸
- > The Rocky Mountain Institute highlights the critical role hydrogen plays in decarbonizing industry: "When considering what a global energy system on a 1.5°C or 2°C pathway will look like by 2050, hydrogen consistently plays a critical role as an energy carrier. The industrial processes used in the production of things like steel, cement, glass, and chemicals all require high temperature heat. For these hard-to-abate sectors, there is essentially no way to reach net-zero emissions at the scale required without using hydrogen." ¹¹⁹
- The Columbia Center on Global Energy Policy, expresses that "for many of the needs natural gas currently meets, the eventual replacement may be zero-carbon gaseous fuels (e.g., hydrogen, biogas)."¹²⁰ It notes that "[t]hese fuels may play a significant role in supporting reliability and making the energy transition more affordable—but they, too, will require a pipeline network for efficient delivery to markets and end users."
- The American Gas Foundation highlights the resiliency value of a gas system that provides a form of energy storage with long duration and seasonal storage capabilities, that is underground and so less exposed to physical disruption, and has operational flexibility designed into it.¹²¹
- The Hydrogen Council has highlighted the significant potential of decarbonized hydrogen to decarbonize over 22 end-uses including industry and heavy duty-trucking. It also emphasized the potential for blending of hydrogen into existing gas pipelines.^{122 123}

¹¹⁸Cochran et al., "LA100: The Los Angeles 100% Renewable Energy Study," National Renewable Energy Laboratory, NREL/TP-6A20-79444, Executive Summary, p. 14, available at: https://maps.nrel.gov/la100/report.

¹¹⁹Rocky Mountain Institute, "Hydrogen's Decarbonization Impact for Industry: Near-term challenges and long-term potential," January 2020, available at: https://rmi.org/wp-content/uploads/2020/01/hydrogen_insight_brief.pdf.

¹²⁰Blanton et al., "Investing in the US Natural Gas Pipeline System to Support Net-Zero Targets," Columbia Center on Global Energy Policy, April 2021, available at: https://www.energypolicy.columbia.edu/research/report/investing-us-natural-gas-pipeline-system-support-net-zero-targets.

¹²¹American Gas Foundation, "Building a Resilient Energy Future: How the Gas System Contributes to US Energy System Resilience," January 2021, available at: https://gasfoundation.org/wp-content/uploads/2021/01/Building-a-Resilient-Energy-Future-Full-Report_FINAL_1.13.21.pdf.

¹²²Hydrogen Council, "Path to hydrogen competitiveness: A cost perspective," January 20, 2020, available at: https://hydrogencouncil.com/wpcontent/uploads/2020/01/Path-to-Hydrogen-Competitiveness_Full-Study-1.pdf.

¹²³Hydrogen Council, "Hydrogen Insights: A perspective on hydrogen investment, market development and cost competitiveness," February 2021, available at: https://hydrogencouncil.com/wp-content/uploads/2021/02/Hydrogen-Insights-2021-Report.pdf.

(| SoCalGas.

ESTABLISHING A CLEAN FUELS NETWORK IN SOUTHERN CALIFORNIA

Scenarios resulting in the most successful economy-wide decarbonization highlight the importance and value of a clean fuels approach. Establishing a clean fuels network in Southern California will require a combination of existing infrastructure and developing new infrastructure. While much of the technology necessary is generally established, research will be needed to confirm viability and drive continued cost reduction. To achieve this level of investment, near-term market transformation will likely be required to meet the necessary timeline of having adequate clean fuels capacity in place to enable California's decarbonization. Achieving the clean fuels vision requires near-term action, including investment that should occur between now and the end of the decade, piloting and testing to continue to confirm viability of different approaches and to drive down the cost curve in the future, and market activation. It is worth noting that all decarbonization pathways also require use of existing and development of new electric transmission and distribution infrastructure. The focus of this study is only on infrastructure directly related to clean fuels.

6.1 Building the infrastructure

Based on high-level estimates, unlocking the benefits of clean fuels and a clean fuels network in SoCalGas territory could require approximately \$60 billion of investment across four areas: (1) hydrogen transportation, storage, and distribution, (2) carbon management transportation, (3) hydrogen production, and (4) downstream clean fuels investments (e.g., fuel cells and refueling stations).¹²⁴ These projected energy supply chain investments could be driven by a combination of utility and energy market participants. Creating a clean fuels network should leverage existing infrastructure where feasible to keep overall system costs lower. According to this analysis, an estimated \$9-13 billion of the investment in Southern California would be needed between now and 2031 to achieve the most plausible pathways. As discussed in section 4, this level of investment results in a lower overall cost system than the scenario that does not include a clean fuels network (the "No Fuels Network" scenario) as well as provides a higher level of resiliency, solutions for hard-to-abate sectors, reliability and resource adequacy, optionality and diversification.

Hydrogen transportation: Building the infrastructure required to transport hydrogen would likely require approximately \$35 billion of investments over the next 30 years primarily to develop new hydrogen pipelines, hydrogen storage and some system upgrades to enable hydrogen blending in the existing infrastructure.¹²⁵

Clean fuels transportation can take significant advantage of reusing existing infrastructure to accelerate clean fuels adoption. Biogas, synthetic natural gas, and potentially hydrogen blending all provide tools to achieve decarbonization goals without major changes in infrastructure. Biogas and synthetic natural gas are "drop-in fuels" which, when cleaned, can be immediately used wherever traditional natural gas is used today. These zero- or even negative-carbon fuels could therefore be transported by today's infrastructure.

¹²⁴Based on high level estimates based on the High Carbon Sequestration scenario
¹²⁵Based on high level estimates for SoCalGas territory based on the High Carbon Sequestration scenario

SoCalGas.

ESTABLISHING A CLEAN FUELS NETWORK IN SOUTHERN CALIFORNIA

Biogas and synthetic natural gas are "drop-in fuels" which, when cleaned, can be immediately used wherever traditional natural gas is used today. These zero- or even negative-carbon fuels could therefore be transported by today's infrastructure. Furthermore, international studies performed on pipelines and related infrastructure show that that existing natural gas infrastructure can be leveraged to transport hydrogen.¹²⁶ For example, 69% of the pipelines needed to build a European Hydrogen Backbone can come from re-purposing existing natural gas pipelines.¹²⁷ Other studies on US systems such as the April 2021 report from the Center on Global Energy Policy at Columbia University highlights that "the US has 2.5 million miles of natural gas pipeline infrastructure across the country, which, with investment, could be upgraded to cut emissions and be retrofitted for future transport of cleaner fuels." Studies on California's infrastructure are already underway to determine the viability of safely blending hydrogen in the existing infrastructure at varying volumes. Repurposing the existing infrastructure can provide significant cost savings if feasible – for example, according to our analysis, using existing infrastructure to blend 20% of hydrogen could reduce infrastructure costs in California by an order of magnitude of up to \$20 billion over 30 years.

Dedicated hydrogen pipeline infrastructure could also be needed. For example, dedicated end-uses, such as hydrogen refueling stations, may not find it feasible to extract hydrogen from a blended pipeline cost effectively or at the purity needed. Additionally, if hydrogen cannot be blended into existing pipelines without significant retrofits to infrastructure and/or end-use appliances, a specific region with concentrated hydrogen consumption may be more cost effective than a system with hydrogen blending throughout. Additionally, if retrofits are needed to accommodate hydrogen blending, large transmission pipes that deliver natural gas today may be unable to be shut down for the time it takes to fully retrofit, necessitating building new parallel hydrogen pipelines. The end-states modeled show that the use of hydrogen to facilitate decarbonization of industry and heavy-duty transportation, aviation, and shipping ramps up in the 2030s timeframe. Based on these projections, infrastructure to deliver that hydrogen safely and reliably would need to be in place over the next decade.

Hydrogen delivery infrastructure could be scaled incrementally, starting with geographically concentrated clusters of demand where hydrogen is more cost effective in the near-term. For example, the Ports of Los Angeles and Long Beach may serve as a near-term source of demand for hydrogen for heavy-duty drayage trucks and forklifts and potentially for marine fueling, as well as for industrial needs near the ports. A concentrated network of hydrogen pipelines to serve the ports could be gradually built up to serve a wider geographic area, meeting the needs of more industrial customers and power generation stations in the Los Angeles basin, providing resiliency to the electric system through combined heat and power or fuel cells, and providing fuel to hydrogen refueling stations.

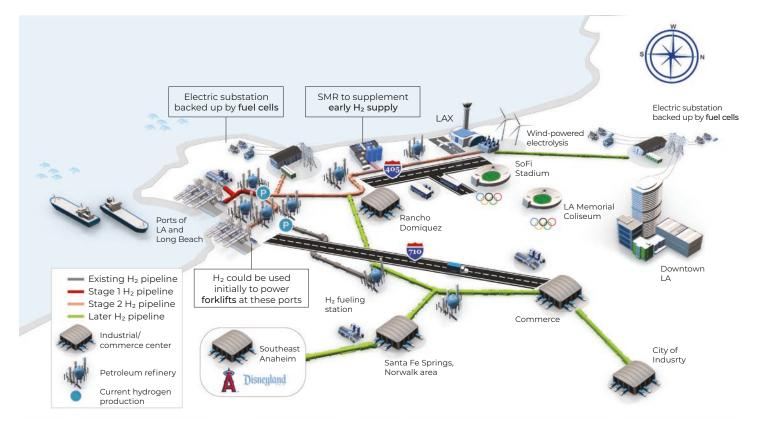
https://gasforclimate2050.eu/wp-content/uploads/2021/06/European-Hydrogen-Backbone_April-2021_V3.pdf.

¹²⁶United Kingdom Health and Safety Executive, "RR1047 Injecting hydrogen into the gas network - a literature search," 2015, available at: https:// www.hse.gov.uk/research/rrpdf/rr1047.pdf; see also Gas Technology Institute, "Review Studies of Hydrogen Use in Natural Gas Distribution Systems," December 2010, available at: https://www.nrel.gov/docs/fy13osti/51995.pdf (Appendix A to Melaina et al., "Blending Hydrogen into Natural Gas Pipeline Networks: A Review of Key Issues," March 2013).

¹²⁷Gas for Climate 2050, "Extending the European Hydrogen Backbone," p. 4, April 2021, available at:

ESTABLISHING A CLEAN FUELS SoCalGas. NETWORK IN SOUTHERN CALIFORNIA

Exhibit 6.1. Illustrative build-out of hydrogen delivery network in Los Angeles



There are already active players in the Southern California region, such as LADWP, that have indicated they plan to provide hydrogen to some of their electric generation facilities by as early as 2025.¹²⁸ LADWP recently issued a request for information ("RFI") seeking support "in technologies related to four main areas of hydrogen: production, transportation, storage, and electricity generation, all of which are to support the future electricity generating needs of the City of Los Angeles."¹²⁹ In that RFI, LADWP highlights hydrogen capacity needs as early as 2025-2030. It will be important that there is critical infrastructure in place to transport that hydrogen to those facilities when it is needed.

¹²⁸Smith, C., "America's Largest Municipal Utility Invests in Move from Coal to Hydrogen Power," April 2020, available at: https://www.governing.com/ next/americas-largest-municipal-utility-invests-from-coal-to-hydrogen-power.html.

¹²⁹Los Angeles Department of Water and Power, "Green Hydrogen Pathways for Supporting 100% Renewable Energy," RFI No. 8.5.21-Power-SAL, August 2021, available at: https://www.ammoniaenergy.org/wp-content/uploads/2021/09/Green_Hydrogen_RFI_-_8.5.21-Power-SAL.pdf.

(| SoCalGas.

ESTABLISHING A CLEAN FUELS NETWORK IN SOUTHERN CALIFORNIA

Carbon management transportation: An estimated \$5 billion in investment across the SoCalGas territory through 2050 is needed to develop carbon pipelines to transfer carbon from "source" to "sink."¹³⁰ Across the plausible scenarios CO2 pipelines can more cost-effectively transport CO2 molecules at scale over long distances, particularly for emitters who cannot co-locate with sequestration or utilization sites. It is likely that new pipelines to transport CO2 would need to be built, though further innovation might reveal ways to retrofit existing pipelines safely and reliably. Carbon will likely be captured at several sources across industrial sites, thermal generators, and potentially direct air capture (DAC) locations. According to the Stanford Center for Carbon Storage ¹³¹, carbon sinks are expected to predominantly be in the form of carbon sequestration, with initial sites in the Central Valley. While industrial sites and thermal generators are sometimes in close proximity of each other, there is less flexibility to move those sites close to carbon "sinks" and, therefore, their decarbonization would require some form of carbon transportation. DAC location is more flexible and could be co-located in close proximity to carbon "sinks" such as sequestration sites, thus minimizing transportation costs.

Hydrogen production: Approximately \$10 billion of investment is needed to produce hydrogen through electrolysis and steam methane reformation paired with carbon capture and sequestration. ¹³² The most plausible scenarios show 350 – 780 TBtu of annual hydrogen demand, with production ramping as early as 2025 and significant scaling up in the 2030s. Some electrolysis could be grid connected (leveraging electricity from the grid to produce hydrogen), while some could also be directly connected to solar or wind projects. This analysis assumed a significant portion of electrolyzers would be located in eastern California to capitalize on being co-located with renewable resources to minimize electric transmission costs and thus, could reap benefits on existing transmission pipelines, creating an overall lower cost of delivered energy.

Downstream clean fuels investments: Approximately \$10 billion will be required through 2050 to develop refueling stations for hydrogen vehicles and deployment of fuel cells (e.g., in wildfire zones, urban centers, etc.) to address critical resiliency needs.¹³³ Fuel cells and associated microgrids provide opportunities to help improve customer safety and resiliency today. Refueling stations to support hydrogen fuel cell electric vehicle transportation would need to be established. To minimize costs and position refueling stations with maximal benefit for heavy-duty transport needs, refueling stations were assumed to be positioned along major transportation / interstate corridors in California. The likely capacity of each refueling station eventually could reach capacities of 26 tons/ day based upon the analysis in this study. Given the volume of hydrogen needed at the refueling stations, it is anticipated the hydrogen would be delivered by pipeline instead of depending on on-site electrolysis, or delivering the hydrogen to the station by truck, given cost, siting, and other considerations (e.g., additional electric capacity needed to support on-site electrolysis).

¹³²Based on high level estimates for SoCalGas territory based on the High Carbon Sequestration scenario.

¹³³Based on high level estimates for SoCalGas territory based on the High Carbon Sequestration scenario.

¹³⁰Based on high level estimates for SoCalGas territory based on the High Carbon Sequestration scenario.

¹³¹Energy Futures Initiative and Stanford University. "An Action Plan for Carbon Capture and Storage in California: Opportunities, Challenges, and Solutions." October 2020; available at:https://static1.squarespace.com/static/58ec123cb3db2bd94e057628/t/5f96e219d9d9d55660fb dc43/1603723821961/EFI-Stanford-CA-CCS-FULL-rev1.vF-10.25.20,pdf.

(| SoCalGas.

6.2 Critical piloting, testing, and research

A reliable, sustainable transition to a net-zero carbon California and a supporting clean fuels network will require further analysis, research, piloting, and testing. Careful analysis and pilot design could address many unanswered questions, and thus reduce the risk of negative consequences, in the following areas:

- > Hydrogen blending: As referenced elsewhere in this document, hydrogen blending is critical to driving affordable decarbonization. Significant testing, piloting, and research are underway across the globe to understand the potential for blending in existing infrastructure, with continuous new advances and innovations driven by the pace of hydrogen development. Given similar chemical properties and material properties across different gas systems, much of that research can be applied to the Southern California fuels delivery network. However, to help ensure reliability and safety, it is important to conduct testing on the specific systems where hydrogen will be blended in California. Given the lead times, timing of when hydrogen blending will be needed, and potential significant cost savings by achieving higher blending percentages in existing infrastructure, it is important to begin testing in existing hydrogen infrastructure in order to understand the impact of blended hydrogen on California customers' equipment, and where necessary how certain customers would transition to "hydrogen-ready" equipment.
- > Dedicated hydrogen pipelines and delivery: Hydrogen delivery at large scale and short distances to certain industrial assets is well understood. Dedicated hydrogen delivery and infrastructure will position California to deliver carbon-neutral hydrogen to industrial users and refueling stations and better enable California to complete new pure hydrogen delivery pipelines (e.g., Stage1 and Stage 2 pipelines in Exhibit 6.1 as potential examples) to be developed later in this decade. Providing clarity and certainty on how hydrogen infrastructure would be developed is also critical to allow industrial companies and vehicle owners the time to plan and make informed decisions around driving towards net-zero. Furthermore, ensuring adequate hydrogen transportation capacity will be key to unlocking more hydrogen production capacity.
- > Hydrogen refueling stations: Initial demonstrations and deployments for hydrogen refueling stations for heavy-duty vehicles will be important to help surface and rectify issues and challenges early, particularly given California's zero-emission vehicle Executive Order targeting 100% zero emission vehicle sales by 2035.¹³⁴ Ahead of that order, heavy-duty trucking fleets owners (and other hydrogen vehicle owners) will need to plan for their eventual transition, which will require an understanding of what infrastructure will be in place. Also, it is unlikely that all heavy-duty trucks will wait until 2035 to convert and therefore it is anticipated that hydrogen refueling stations would be needed well in advance of that timeline. Given the typical lengthy timeline of changing over and developing infrastructure of that magnitude, it is important to start deployments soon.

¹³⁴California Governor's Executive Order N-79-20, September 2020; available at: https://www.gov.ca.gov/wp-content/uploads/2020/09/9.23.20-EO-N-79-20-Climate.pdf.

() SoCalGas.

ESTABLISHING A CLEAN FUELS NETWORK IN SOUTHERN CALIFORNIA

- Carbon capture, utilization, sequestration: There are several aspects of at-scale carbon capture, utilization, and sequestration that merit further testing, research, and piloting. Given the potential scale of sequestration across the plausible pathways in particular the high carbon sequestration pathway there will need to be clear understanding of the viability of different sequestration sites. This analysis relied on research by the Stanford Center for Carbon Storage and Energy Future Institute and studies conducted for SoCalGas to understand sequestration potential in California.¹³⁵ Tests will need to be done, for example to understand performance and potential under different injection rates, potential leakage, and leakage mitigation mechanisms. Furthermore, some carbon sequestration options (e.g., saline aquifers) are newer and therefore less understood. Other technologies such as direct air capture (DAC) have yet to see significant commercial deployment and would likely benefit from broader piloting and testing to confirm viability before they are relied upon at-scale.
- > Hydrogen production: The amount of hydrogen needed varies across plausible scenarios. However, all three plausible pathways call for significant amounts of hydrogen, from 350 to 780 TBtu per year in 2050 across scenarios. Identifying, piloting, and testing green and blue hydrogen production in California will be important to enable carbon-neutral hydrogen production which could be needed at scale as early as the end of the decade.

> Process of potential building electrification: There is a need for a cross-stakeholder study on building electrification, in order to inform long-term system planning, maintenance, and investment by developing more granular understanding of where, when, and how electrification may scale up and gas system utilization may decrease. Such a collaborative study would also be helpful to better understand the extent to which end-uses (e.g., space heating or water heating) would most likely be electrified, as well as to quantify the potential value of maintaining the fuels infrastructure in specific areas and to specific end-users. In addition, it could develop a set of scale up "signposts" to inform gas system planning and energy market regulatory considerations such as the need to evolve cost allocation approaches (discussed below). Even in cases where buildings are fully electrified, there could be some benefits that were not directly quantified in this study, but were considered qualitatively – e.g., providing resiliency backup and maintaining "option" value of having clean fuels available should challenges arise in building the supporting infrastructure for electrification. SoCalGas in partnership with the CEC and RAND Corporation is conducting a pilot study to explore some of these questions and work in concert to assess these deeper considerations on the road to achieving carbon neutrality in buildings.

Additional efforts are likely needed to drive further research, testing, and analysis, including testing new equipment in Southern California. There is also a need for customer side research, including refining initial analysis done across the globe on the ability of existing appliances to tolerate different levels of hydrogen. Given the lead time associated with this research, pilot, demonstration, and analysis, it is critical to move quickly.

¹³⁵Energy Futures Initiative and Stanford University. "An Action Plan for Carbon Capture and Storage in California: Opportunities, Challenges, and Solutions." October 2020; available at: https://static1.squarespace.com/static/58ec123cb3db2bd94e057628/t/5f96e219d9d9d55660fb dc43/1603723821961/EFI-Stanford-CA-CCS-FULL-rev1.vF-10.25.20.pdf

SoCalGas.

6.3 Transforming the market and scaling up clean fuels

The models indicate a need to urgently stimulate clean fuels technologies to ramp up and achieve economies of scale. Ensuring that a clean fuels network is in place in time to meet the levels of clean fuels called for in the most plausible scenarios likely means rapidly scaling up activity today:

- Significant lead times are driven by the need to conduct more testing, pilots and demonstrations before unlocking the ability to re-purpose significant amounts of infrastructure or develop new infrastructure needed for clean fuels. Given those lead times, expeditious action is required to enable proper system planning, testing, safety and reliability, regulatory alignment to avoid downstream implementation challenges.
- > Certain hard-to-abate sectors such as shipping, industry, and aviation that are making longterm investments today will need to know if the fuels and fuels delivery network will be in place before they make those investments. Tackling the hard-to-abate sectors early on is important as industry and transportation emissions represent the majority of the remainingemissions that California will ultimately need to tackle. Investment in infrastructure will be needed to help enable industry and heavy-duty transport to decarbonize in order to manage costs and bring more stability to the sectors that are particularly exposed to the energy transition.
- > There is a clear need for interstate coordination (e.g., to develop an I-10 corridor between California and Texas for heavy-duty fuel cell electric trucks that will need hydrogen refueling infrastructure) and even international cooperation which further suggests the need for early solutions.
- > Taking a leadership position in developing a clean fuels network is expected to create an opportunity for California to be a leader in the clean fuels energy transition, by fostering innovation and early involvement in the potential development of successful technologies and aiming to become a "hub" of clean fuels activity.
- > Having a clean fuels network in place will enable more rapid scaling of hydrogen producers who are more likely to build scaled systems where the capability exists to transport hydrogen at scale to the broadest set of end-users. Without the ability to transport hydrogen at scale, hydrogen producers will be more prone to develop sub-scaled projects that serve a more localized need. Accordingly, early investments in hydrogen delivery infrastructure will play a critical role in catalyzing clean fuels development.

SoCalGas.

ESTABLISHING A CLEAN FUELS NETWORK IN SOUTHERN CALIFORNIA

Investments will be needed to drive clean fuel technologies down the cost curve, pilot their use in California's specific context, and build the supporting infrastructure to deliver these fuels. The basic regulated utility framework in the US allows for cost recovery mechanisms that enable regulated utilities to make investments in infrastructure deemed necessary and prudent by their regulators. Industry, policymakers, and regulators could plan to work together to accelerate a clean fuels sector that is poised to play an important role in helping California achieve a decarbonized, resilient, and affordable energy system. In doing so, they could learn from lessons derived in renewable electric generation deployment on how to drive cost reduction in decarbonization technologies. It is well noted that costs for wind and solar energy production over the last decade have come down nearly a full order of magnitude. According to the National Renewable Energy Laboratory, "From 2010 to 2020, there was a 64%, 69%, and 82% reduction in the residential, commercial rooftop, and utilityscale (one-axis) PV system cost benchmark, respectively."¹³⁶ Much of this cost reduction was driven by the scale of deployment, which was in large part enabled by state renewable portfolio standards where California had one of the most ambitious targets as well as specific incentives such as production tax credits for wind as well as investment tax credits for solar. These learnings can and should be applied to clean fuels.

Critically, cross-sector energy system planning and integration could help ensure a more orderly energy transition to a net-zero energy system. Over the next three decades, decarbonization is anticipated to drive major shifts in end-uses and supply of energy with significant cross-sector shifts. The gas system can work in concert with the electric system to provide a more resilient energy supply. Finding the right paths, market constructs, and rate and tariff structures can help drive an integrated, resilient, decarbonized, and more affordable energy system.

¹³⁶Feldman et al., "U.S. Solar Photovoltaic System and Energy Storage Cost Benchmark: Ql 2020," National Renewable Energy Laboratory (NREL/TP-6A20-77324), p. vi, January 2021, available at: https://www.nrel.gov/docs/fy21osti/77324.pdf.



7.1 Overview of impacts of the transition on gas customers

The scenario analysis highlights that a clean fuels network is key to delivering affordable, resilient and diversified economy-wide decarbonization. The shift towards a clean fuels future, and decarbonization more broadly, is expected to affect different end-users in distinct ways - by changes in the origin and type of fuel they consume, the amount they consume, or when and how flexibly they need those fuels. These effects are challenging to model as they implicate consumer behavior and scale up of various abatement approaches, such as the rate of electrification penetration and costs for doing so. Over time, with a transformation of fuel usage for building thermal purposes, there will also come challenges on customer rates, given the way customers have been historically charged and are charged today. Considerations of an evolving utility revenue requirement and its impact on cost allocation methodologies should be evaluated in order to minimize undesirable incentives or unduly burden any specific customer class.

For many SoCalGas customers, clean fuels may fuel their industry or their vehicle, their home and business, or may provide back-up resiliency. Some customers may see no changes to their buildings, but the electrons and molecules that power their appliances and equipment become decarbonized further upstream, or their emissions may be offset by carbon management. Many homes and businesses are expected to convert to fully electrified buildings. To help make the overall energy transition more affordable, SoCalGas and other stakeholders can and should coordinate and effect a process around customer transitions. Decarbonization pathways likely require multiple actions across all major energy market participant segments, including energy consumers and utilities.

One key learning of the decarbonization modeling study is that reduction of traditional gas pipeline throughput is a common outcome across the three more likely scenarios modeled, with future throughput reduction by energy ranging from 55% to 80% across scenarios – much of which is driven by a decline in the utilization of thermal generation.¹³⁷ Increasing demand for hydrogen to new dedicated hydrogen end-uses such as transportation and industrial feedstock could help partially offset throughput reduction if that hydrogen is transported through existing gas pipelines; nevertheless, an overall decline of gas throughput is expected. This change in throughput will impact rates for customers who continue to use the gas system. The analysis herein focuses on the core residential and commercial customers, but also connects the impacts analyzed and the potential mitigation levers to important changes and trends happening to other customer classes and the system as a whole, namely:

¹³⁷Annual thermal gas generation demand goes down as thermal generator utilization decreases. However, as discussed in section 4.1, the capacity of thermal generation will potentially increase in the viable scenarios to provide reliability including peak hourly demands.



>

IMPACTS OF A TRANSITION TO A CLEAN FUELS NETWORK ON RESIDENTIAL AND COMMERCIAL CUSTOMER RATES

An important and major current user of the gas system, electric generators would increasingly shift from demanding natural gas at high volumes on a daily basis to needing a high capacity of gas for use during peak periods, a trendline which is already occurring as electric capacity is increasingly comprised of weather dependent renewable resources. This dynamic implies a shift in value that is derived from the gas system to the electric system: from providing volume for base load power generation to providing adequate capacity for critical periods when gas (or in the future, clean fuels) is needed, especially when renewables are unavailable (i.e., when the sun does not shine and wind does not blow). The decline in gas demand for electric generation accounts for the most significant proportion of throughput reduction. Not withstanding the projected decreased annual demand, increased peak hourly demand coupled with the reliability/resiliency need for thermal generation (as highlighted in Section 3.1) requires a more capable fuels network to supply peak hourly demand. In other words, annual throughput reduction is not directly correlated to a decline in the size of the fuels network or thermal generation capacity as necessary to supply at peak.

Beyond changes for existing customers, a transition to a clean fuels network will also likely imply an expansion of the current gas customer base. There are several new potential users of a clean fuels network that are not served by today's natural gas network, e.g., fuel cell electric vehicles (or their hydrogen refueling stations), carbon capture and sequestration assets (acting as source and sinks for CO2), etc. New customer classes would imply an adaptation on the utility's cost allocation methodology to fairly apportion gas prices for all classes involved.

7.2 The transition for core (residential and commercial) customers

There is a range of different end-states across viable scenarios for commercial and residential customers that has potentially significant implications. The possible outcomes include a range from customers using clean fuels (e.g., biogas and blended hydrogen), to customers continuing to use natural gas that is captured later on through direct air capture technologies, to customers electrifying their appliances and homes.

To date, publications and studies have highlighted the important potential of and need for electrification of residential and commercial buildings.¹³⁸This scenario analysis examined a range of building electrification levels with electric sales of residential and commercial appliances and equipment ranging from 50% to 100% of total sales by 2035.

As described in previous sections, in all of the analyzed and feasible decarbonization scenarios a clean fuels network plays an important role. In partial electrification scenarios, such as the High Clean Fuels and High Carbon Sequestration scenarios, a clean fuels network directly delivers clean fuels for customers or communities for whom electrification is not a cost-effective measure or where it is precluded based on other system considerations. In the Resilient Electrification scenario, the clean fuels network plays the same role for the smaller percentage of customers for whom barriers prevent direct electrification. In addition, in all scenarios the clean fuels network can provide back-up resiliency through dispatchable clean distributed generation (e.g., fuel cells) for critical loads (hospitals, emergency services, etc.), and vulnerable areas such as wildfire risk zones.

¹³⁸See Synapse Energy Economics, Inc., "Decarbonization of Heating Energy Use in California Buildings," October 2018, available at: https://www.synapse-energy.com/sites/default/files/Decarbonization-Heating-CA-Buildings-17-092-1.pdf, Billimoria et al., "The Economics of Electrifying Buildings: How Electric Space and Water Heating Supports Decarbonization of Residential Buildings," 2018, available at: https://rmi.org/insight/the-economics-of-electrifying-buildings/.



IMPACTS OF A TRANSITION TO A CLEAN FUELS NETWORK ON RESIDENTIAL AND COMMERCIAL CUSTOMER RATES

At-scale electrification raises several critical questions, including: what will be the process of driving electrification? Which areas will be cost-effective to fully electrify and potentially decommission parts of the gas distribution system? The variables that primarily impact where these areas might be located and how much of the system they could represent include customer conversion cost of end-use electrification¹³⁹, cost of increasing electric grid capacity, and cost of decommissioning the existing gas network. Other criteria, such as local resiliency and reliability needs, are also important, as is considering the potential adverse impacts to vulnerable customers and communities.

At this point, the feasibility and costs of full electrification and decommissioning are still being examined, as are the parameters for and extent to which it will be in the public interest to decommission gas distribution systems, including even in high electrification scenarios. Thus, it will be important to consider potential impacts of decommissioning and large gas demand declines that are implied by decarbonization scenarios, considering the rate and extent of electrification. As part of this study, SoCalGas undertook a qualitative assessment of the spectrum between and among electrification and decommissioning to inform preliminary planning. The analysis identifies specific land use and system topographic conditions that may inform and influence decommissioning (Exhibit 7.1).

Current High or Very High wildfire risk, in non-urban areas Resiliency benefits; underground elecrification still an option for urban areas in significant wildfire risk zones Industrial customers Electrification not viable for many industrial applications due to highthermal requirements Population density High Low Higher total customer costs and complications associated with fuel-switching due to highter number of end-uses Average pipeline replacement costs High Low Higher total customer costs are indicative of higher decommissioning costs Future wildfire risk Very High Low Gas system provides resiliency benefits through dual-fuel system, with gas remaining on even when electricity is off Electric capacity Low High Low capacity relative to peak load increases likelihood that T&D upgrades will be required for full electrification Diversity of end-uses High Low More complex terrain may increase costs to build up electric T&D capacity and to decommission pipelines Fraction of small-diameter pipe Low May lead to more complications associated with fuel-switching due to vider range of appliance/equipment and building types to conve Pipeline O&M costs Low High More complexite to remove large-diameter pipelines, making decommission ing more expensive	Factor	Bias towards maintaining gas infrastructure	Bias towards full electrification with gas decommissioning	Factors weighted most heavily due to (1) customer vulnerability, and (2) relative magnitude of impact on cost Rationale	
Industrial customers to highthermal requirements Population density High Low Higher total customer costs and complications associated with fuel-switching due to higher number of end-uses Average pipeline replacement costs High Low Higher total customer costs are indicative of higher decommissioning costs Future wildfire risk Very High Low Gas system provides resiliency benefits through dual-fuel system, with gas remaining on even when electricity is off Electric capacity Low High Low capacity relative to peak load increases likelihood that T&D upgrades will be required for full electrification Topography complexity High (mountainous) Low More complex terrain may increase costs to build up electric T&D capacity and to decommission pipelines Diversity of end-uses High Low May lead to more complications associated with fuel-switching due to wider range of appliance/equipment and building types to convert to wission ing more expensive Fraction of small-diameter pipe Low High More expensive to remove large-diameter pipelines, making decommissioning more expensive Pipeline OfMoorte High High cost to maintain pipelines - more cost effective		~			
Population density High Low with fuel-switching due to higher number of end-uses Average pipeline replacement costs High Low High replacement costs are indicative of higher decommissioning costs Future wildfire risk Very High Low Gas system provides resiliency benefits through dual-fuel system, with gas remaining on even when electricity is off Electric capacity Low High (mountainous) Low More complex terrain may increase costs to build up electric T&D upgrades will be required for full electrification Topography complexity High (mountainous) Low More complex terrain may increase costs to build up electric T&D capacity and to decommission pipelines Diversity of end-uses High Low May lead to more complications associated with fuel-switching due to wider range of appliance/equipment and building types to conve to wider range of appliance/equipment and building types to conve Fraction of small-diameter pipe Low High More expensive to remove large-diameter pipelines, making decommissioning more expensive Pipeline Of Moretr Low High cost to maintain pipelines - more cost effective	Industrial customers	×	Maria Carlos		
replacement costs High Low decommissioning costs Future wildfire risk Very High Low Gas system provides resiliency benefits through dual-fuel system, with gas remaining on even when electricity is off Electric capacity Low High Low capacity relative to peak load increases likelihood that T&D upgrades will be required for full electrification Topography complexity High (mountainous) Low More complex terrain may increase costs to build up electric T&D capacity and to decommission pipelines Diversity of end-uses High Low May lead to more complications associated with fuel-switching due to wider range of appliance/equipment and building types to convert to wider range of appliance/equipment and building types to convert to remove large-diameter pipelines, making decommissioning more expensive Pineling ORM costs High High cost to maintain pipelines - more cost effective	Population density	High 🔶	Low		
Future wildrife risk Very Hign Low with gas remaining on even when electricity is off Electric capacity Low High Low capacity relative to peak load increases likelihood that T&D upgrades will be required for full electrification Topography complexity High (mountainous) Low More complex terrain may increase costs to build up electric T&D capacity and to decommission pipelines Diversity of end-uses High Low May lead to more complications associated with fuel-switching due to wider range of appliance/equipment and building types to convert to generate pipelines, making decommissioning more expensive Fraction of small-diameter pipe Low High More expensive to remove large-diameter pipelines, making decommissioning more expensive Diversity of end-uses Low High High More expensive to remove large-diameter pipelines, making decommissioning more expensive		High 🔶	Low		
Electric capacity Low High upgrades will be required for full electrification Topography complexity High (mountainous) Low (flat) More complex terrain may increase costs to build up electric T&D capacity and to decommission pipelines Diversity of end-uses High Low May lead to more complications associated with fuel-switching due to wider range of appliance/equipment and building types to convert decommissioning more expensive to remove large-diameter pipelines, making decommissioning more expensive Diversity of end-uses Low High More expensive to remove large-diameter pipelines, making decommissioning more expensive Fraction of small-diameter pipe Low High More expensive to remove large-diameter pipelines, making decommissioning more expensive	Future wildfire risk	Very High 🔶	Low		
Topography complexity High (mountainous) (flat) capacity and to decommission pipelines Diversity of end-uses High Low May lead to more complications associated with fuel-switching due to wider range of appliance/equipment and building types to convert to wider range of appliance/equipment and building types to convert to wider range of appliance and building types to convert to wider range of appliance and building types to convert to wider range of appliance and building types to convert to wider range of appliance and building types to convert to wider and building types to convert to wider and building types to convert to the system of the system o	Electric capacity	Low	High		
Enversity of end-uses High Low to wider range of appliance/equipment and building types to convert Fraction of small-diameter pipe Low High More expensive to remove large-diameter pipelines, making decommissioning more expensive Bineling OPM costs Low High High cost to maintain pipelines - more cost effective	Topography complexity	High (mountainous)			
High decommissioning more expensive	Diversity of end-uses	High 🔶	Low		
	Fraction of small-diameter pipe	Low	High		
	Pipeline O&M costs	Low	High		

Exhibit 7.1. Factors influencing decommissioning and electrification

¹³⁹ Recent analysis by the City of San Francisco estimates the costs of electric appliance retrofitting for San Francisco residences to range from \$14,363 per housing unit at the low end, up to \$19,574 for multi-family units and \$34,790 for single family homes at the higher end. It estimates the citywide cost to retrofit all residential units currently using natural gas-fueled appliances with those fueled by electricity ranges from \$3.5 to \$5.9 billion. See City and County of San Francisco Board of Supervisors "Budget and Legislative Analyst Policy Analysis Report", April 2021, available at: https://sfbos.org/sites/default/files/ BLA.ResidentialDecarbonization.042221.pdf.

SoCalGas.

IMPACTS OF A TRANSITION TO A CLEAN FUELS NETWORK ON RESIDENTIAL AND COMMERCIAL CUSTOMER RATES

In order to optimize planning, a set of data-driven measures for the external environment, focused primarily on electrification uptake and scaleup, will be useful for strategic decision-making for decommissioning, cost allocation and rate design. These signposts may include:

- > Energy customer sentiment around electrification
- > Average customer conversion cost, current and projected
- > New build electrification market share
- > Electric appliance sales and gas appliance displacement
- > Annual rate of building electrification conversion
- > Decrease in gas throughput to core customers
- > Increase in peak hourly demand from electric generation customers
- > Existing and new building stock energy efficiency gains realized

In this vein, SoCalGas is participating in and gathering data to assess community preferences and to pilot decommissioning and electrification, in collaboration with the CEC, RAND Corporation, the Gas Technology Institute and the Los Angeles Regional Collaboration. On an ongoing basis, the analysis will illuminate and help optimize interaction between electrification and deployment of clean fuels infrastructure to decarbonize. It is expected that such data-driven analysis and modeling will help inform infrastructure and operational planning for achieving a decarbonized end state while maintaining safe, reliable, and affordable energy supply.

7.3 Average core customer gas rates

For all decarbonization end-states modeled, gas rates of core customers (residential and core commercial/industrial) are likely to increase over time under the current cost allocation and regulatory construct, commensurately with the rate of electrification displacing core customer gas use. This analysis assumes the application of the current cost allocation factors across customer classes into the future. While the rate and penetration of utilization of thermal gas plants and building electrification over time would impact the magnitude of this increase, the trendline is clear in all of the modeled scenarios.

The current cost allocation framework, which has been in place mostly unchanged for decades, was designed to reflect a system of which residential and small commercial customers were the core beneficiaries, for whom access to gaseous fuels is delineated as an essential service. Therefore, most of today's system costs are borne by core residential and commercial customers, even though they are not the largest consumers on a volumetric basis. As the gas system transitions to complement and foster decarbonization, there could be a shift in value among existing gas utility's customers; and new customer classes may also be added to the mix (e.g., FCEVs).



IMPACTS OF A TRANSITION TO A CLEAN FUELS NETWORK ON RESIDENTIAL AND COMMERCIAL CUSTOMER RATES

Moreover, due to the need for reliability and resiliency services, the value of gas transportation and delivery services will increasingly provide benefit to electric customers, insofar as gas use in homes and businesses is displaced by electrification. Increasing electrification amplifies the need for and value of peak hourly and firm dispatchable energy delivery provided by the gas grid today, and a clean fuels network in the future. Presuming a large portion of residential and commercial customers electrify, electric generators and large industrial customers would increasingly become the major users of the gas system. Core customers that remain connected to the fuels network could be unduly burdened by increasing fuels rates and bearing the costs of infrastructure and services that maintain reliable and resilient electric service thereby benefitting those who have left the gas system. This shift would impact the regulatory and cost allocation framework as between core and non-core customers.

New and updated cost allocation mechanisms should therefore be employed so this shifting value is more equitably allocated across customers classes (residential, commercial, industrial, electric generators, wholesale, new customers, etc.) consistently with bedrock rate design principles of cost causation and beneficiary pays principles.¹⁴⁰ In this case, allocation metrics and rate design should adapt to assign costs to the beneficiaries from the reliability and resiliency benefits provided to the energy system as a whole, and costs should also be shared with new users of a clean fuels system.

The study explored several cost-allocation levers that could potentially mitigate some adverse rate impacts for the average core gas customer and more equitably assign costs:

Adapting cost allocation methodologies: With shifting energy needs and daily/intra-daily variability of gas demand expected to increase, metrics that more closely reflect the nature and value of the service provided by the fuels network could be employed. The implication would be that customers that more heavily rely on the capacity and flexibility provided by the system, e.g., electric generators and large industrial customers, would over time share more of the burden with smaller core customers.

It is important to note that the impact of increased fuels rates to electric generators are expected to be muted in a world where there is a declining percentage of fuels in the overall electric generation mix and where thermal generators are assumed to be compensated for the capacity they provide.

- Expanding cost allocation to new end users: Costs associated with new hydrogen infrastructure can be partially allocated to new users of the system if the gas utility serves these consumers. For example, hydrogen vehicles or refueling stations could potentially become a new customer class. In this model, costs associated with dedicated infrastructure to serve this new customer class could be added to the revenue requirement, and these customers would bear the costs of both their dedicated infrastructure and part of the shared hydrogen infrastructure, which would in turn partially alleviate the burden on core customers of the system.
- Securitization and accelerated depreciation: For assets to be decommissioned, securitization of the stranded value may be one approach to partially offset customer rate increases. Accelerated depreciation of assets to be decommissioned may also be another approach to mitigate the impact of rate increases on future customers.

¹⁴⁰Cost causation means revenues should be recovered from those who cause costs to be incurred. Beneficiary pays is the concept that those benefiting from infrastructure, or a utility service should bear its costs.



IMPACTS OF A TRANSITION TO A CLEAN FUELS NETWORK ON RESIDENTIAL AND COMMERCIAL CUSTOMER RATES

Further analyses into the impacts on low-income customers, bills and share of wallet, and possible ways to mitigate those impacts are needed. To lay the groundwork for an equitable energy transition, further elements of cost allocation and rate design would need to be evaluated, particularly as the expected fuel switching pathways are developed and materialize.

In addition to updating the existing cost allocation construct, other broader market structures could be adapted. The prevalent gas market construct, from which electric generators, large commercial and industrial customers purchase gas supply, is premised on "ratable take provisions", which assume a uniform constant hourly flow over the day. As the needs for gaseous fuels become more variable over the course of a day or even hours in a future with higher renewables penetration, some form of shaped flow service, allowing for "non-ratable provisions" (i.e., variable flow over a day) could be established, accounting for the value of just-in-time delivery to customers.

To more cost-effectively decarbonize, cost allocation policies and rate design structures should evolve to complement the changing commercial environment. Utility investment and access to capital markets, combined with the ability to deploy cost-sharing mechanisms to protect disadvantaged customers, could create several levers to help to manage the energy transition.



ROADMAP TO SUPPORT THE ENERGY TRANSITION

SoCalGas set the goal to achieve carbon neutrality for scope 1, 2, and 3 emissions no later than 2045. The company's Aspire 2045 ambition demonstrates SoCalGas's commitment to California's decarbonization goal and positions us to be the cleanest, safest, most innovative energy infrastructure company in America. At SoCalGas, we are dedicated to being a leader in the transition to a decarbonized energy system by achieving net-zero greenhouse gas emissions in both our operations and delivery of energy by 2045, by reducing the carbon intensity of the molecules that flow through our system, and by building the infrastructure for new fuels, such as hydrogen, that will enable the energy transition.

This study highlights the value a clean fuels network can play in decarbonizing California. According to the analysis, a clean fuels network provides reliability, resilience, and resource adequacy, enables building decarbonization, transports carbon from source to sink, provides decarbonization pathways to hard-to-abate sectors, and is a critical element of the most affordable decarbonization pathways. There is significant opportunity and work to be done to capture this opportunity and establish a clean fuels network in California.

As discussed in Chapter 5, a clean fuels network can play an important role in the state's decarbonization plan for an affordable, resilient, reliable, and safe energy transition. A clean fuels network is essential to:

- > Enabling electrification by supporting increased renewable generation with peaking and intermittency solutions needed to provide a resilient electric supply, and providing the resiliency for buildings that continue to require energy and fuel diversification
- > Supporting the decarbonization of hard-to-abate sectors (e.g., industry, heavy-duty transportation, chemical processing)
- > Providing the carbon neutral or carbon negative fuels (e.g., biogas and carbon neutral hydrogen) that customers require where electrification may be challenging or inequitable to implement
- > Ensuring decarbonization can be achieved in an affordable and equitable manner for all customers

A clean fuels network can provide pathways for reaching the State's decarbonization goals that lead to a more affordable, more resilient, and more equitable future for California.

See SB 1371; available at https://leginfo.legislature.ca.gov/faces/billNavClient.xhtml?bill_id=201320140SB1371.



ROADMAP TO SUPPORT THE ENERGY TRANSITION

A clean fuels network will rely on three critical components (as outlined in Chapter 4 of this study):

- Continuing to invest in the safety and reliability of existing infrastructure to transport lower carbon intensity fuels in order to accelerate the energy transition while also maintaining energy resiliency and affordability.
- 2 Supplying energy customers with the clean, renewable and/or carbon neutral fuels theydemand (such as, for example, green hydrogen, RNG and syngas) and incorporating increasing levels of clean fuels.
- 3 Building and deploying vital new infrastructure for breakthrough solutions such as transporting and delivering carbon-neutral hydrogen to customers; facilitating carbon storage and sequestration through developing carbon dioxide transportation systems; and supporting the development of distributed energy resources by investing in microgrids and fuel cells, as detailed in Chapter 6 of this study.

To achieve the benefits of a clean fuels network, which is necessary to decarbonize reliably and affordably, several distinct regulatory responses are required:

- Clean Fuels Procurement Standard: Procuring and blending RNG, hydrogen, and other carbon neutral/negative fuels into the clean fuels network is essential for lowering the carbon intensity of fuels. A procurement standard like the renewable standard used by electric utilities would accelerate clean fuels deployment. The CPUC recently issued a staff report (SB 1440 Report) recommending a renewable gas procurement program for residential and small commercial customers.
- > Investing in Infrastructure: Investments to modernize the gas infrastructure for hydrogen and for distributing all clean fuels are vital to realizing the cost-savings offered by a clean fuels network.
- > Energy Efficiency Solutions: Customer incentives to increase energy efficiency (furnace replacement, window/insulation upgrades, etc.) and demand response programs like smart thermostats that reduce throughput are powerful levers for lowering emissions while also economical for customers.
- Research, Development and Demonstration (RD&D): Breakthrough technologies are essential to developing decarbonization solutions and scaling them quickly. Accelerated RD&D for clean hydrogen production, hydrogen fuel cells, distributed energy resources (including hydrogen hubs), industrial hydrogen clusters, national hydrogen blending standards and carbon management will advance a clean fuels network.
- Carbon Capture, Utilization, and Sequestration (CCUS): The International Panel on Climate Change (IPCC), the International Energy Agency, and other global climate experts agree that carbon capture, utilization, and sequestration is needed alongside – not instead of – other mitigation tools to meet Paris Climate Agreement's targets. Gas utility infrastructure and expertise can contribute greatly to CCUS deployment.
- > Modern Rate Structures: As discussed in chapter 7 of this study an updated rate structure is needed to modify the approach to cost recovery allocation to account for the change in customer usage of the clean fuels network over time (e.g., declining residential and commercial volumes and increasing reliance of power plants and large industrial customers on a reliable and resilient clean fuels network for high-heat technical processes that are hard to electrify.)



ROADMAP TO SUPPORT THE ENERGY TRANSITION

Integrated energy system planning

The increasing interdependencies between the gas and electric systems compel a new approach to infrastructure planning in order to optimize resource deployment and achieve operational and infrastructure synergies to reach decarbonization goals. Building from the resource planning approach for the electric grid, a thorough and transparent approach which takes a clean fuels network into account, will more effectively and efficiently utilize capital and investment required to decarbonize.

SoCalGas has already established significant goals to facilitate decarbonization:

- > Target of 20% RNG (biogas) by 2030; SoCalGas aspires to both reach and exceed the target by incorporating ever-increasing levels of biogas into the system, as enabled by supportive policies.
- > Net-zero carbon emissions across all operations, including elimination of 100% vented gas during planned transmission pipeline work, operating a 100% zero emission over the road fleet and achieving net-zero energy for 100% of all SoCalGas buildings.
- Exceed California targets for methane leak reductions by finding and eliminating leaks in the system. SoCalGas is on track to exceed California's goal to reduce fugitive methane emissions 40% by 2030¹⁴¹. SoCalGas will simultaneously use this opportunity to ready the system for the future by using hydrogen-ready materials as part of our integrity management programs.
- > Testing the hydrogen blending capacity of the SoCalGas system as well as running several pure hydrogen pilot projects to start developing scale hydrogen solutions and help propel California to be a leader in the hydrogen space globally.

Beyond these actions, more clean fuels and new infrastructure will need to be incorporated into the energy system. SoCalGas looks forward to working with our current and future customers, policymakers, regulators, our peer utilities, the academic and research communities, and other stakeholders to jointly develop an integrated plan for a cost-effective, equitable, and sustainable decarbonization of the California economy. Together, we can develop the solutions and technologies we need to achieve carbon neutrality by 2045.

¹⁴¹See SB 1371; available at https://leginfo.legislature.ca.gov/faces/billNavClient.xhtml?bill_id=201320140SB1371 .





Innovating to deliver clean energy that enables a safe, reliable, affordable, and decarbonized California

Net zero emissions goal across all operations (ASPIRE 2045)

2030

Adaptation and expansion of clean fuels network evolving in line with technology, customer needs, and policy direction

Invest in infrastructure to deliver clean molecules, build hydrogen hubs, and support carbon management

Deliver 20% RNG to core customers

Streamline customer decarbonization

Demonstrate higher % blend of clean fuels

Advance clean hydrogen, RNG, syngas, and CCUS infrastructure

Complete five hydrogen pilot projects



Diversifying the decarbonized energy system while increasing resiliency and reliability benefit

Legislative and Regulatory framework to advance the role of clean fuels network in decarbonization of California economy

Modified cost recovery and cost allocation to support evolution of clean fuel network

Demonstrate technical capability for gas distribution to safely support up to 20% hydrogen blend by 2030

RD&D in hydrogen delivery and syngas

Fuel cells for customer resiliency

Planning for carbon management

Develop hydrogen infrastructure solutions for the 2028 Olympics



Delivering gas to our customers, safely, reliably, and affordably

Investing in system modernization, safety, and reliability

Energy Efficiency solutions

RNG blending and vehicle fueling stations

Smart meters

Exceed the state requirements to demonstrate a reduction of fugitive methane emissions 20% by 2025



THE GOAL TO 2045



Cautionary Statement Regarding Forward- Looking Information

This study contains statements that constitute forward-looking statements within the meaning of the Private Securities Litigation Reform Act of 1995. Forward-looking statements are based on assumptions with respect to the future, involve risks and uncertainties, and are not guarantees. Future results may differ materially from those expressed in any forward-looking statements. These forward-looking statements represent our estimates and assumptions only as of the date of this study. We assume no obligation to update or revise any forward-looking statement as a result of new information, future events or other factors.

In this study, forward-looking statements can be identified by words such as "believes," "expects," "anticipates," "plans," "estimates," "projects," "forecasts," "should," "could," "would," "will," "confident," "may," "can," "potential," "possible," "proposed," "in process," "under construction," "in development," "target," "outlook," "maintain," "continue," "goal," "aim," "commit," or similar expressions, or when we discuss our guidance, priorities, strategy, goals, vision, mission, opportunities, projections, intentions or expectations.

Factors, among others, that could cause actual results and events to differ materially from those described in any forward-looking statements include risks and uncertainties relating to: decisions, investigations, regulations, issuances or revocations of permits and other authorizations, renewals of franchises, and other actions by (i) the California Public Utilities Commission (CPUC), U.S. Department of Energy, and other regulatory and governmental bodies and (ii) states, counties, cities and other jurisdictions in the U.S. in which we do business; the success of business development efforts and construction projects, including risks in (i) completing construction projects or other transactions on schedule and budget, (ii) the ability to realize anticipated benefits from any of these efforts if completed, and (iii) obtaining the consent of partners or other third parties; the resolution of civil and criminal litigation, regulatory inquiries, investigations and proceedings, and arbitrations, including, among others, those related to the natural gas leak at the Aliso Canyon natural gas storage facility; actions by credit rating agencies to downgrade our credit ratings or to place those ratings on negative outlook and our ability to borrow on favorable terms and meet our substantial debt service obligations; actions to reduce or eliminate reliance on natural gas, including any deterioration of or increased uncertainty in the political or regulatory environment for local natural gas distribution companies operating in California; weather, natural disasters, pandemics, accidents, equipment failures, explosions, acts of terrorism, information system outages or other events that disrupt our operations, damage our facilities and systems, cause the release of harmful materials, cause fires or subject us to liability for property damage or personal injuries, fines and penalties, some of which may not be covered by insurance, may be disputed by insurers or may otherwise not be recoverable through regulatory mechanisms or may impact our ability to obtain satisfactory levels of affordable insurance; the availability of natural gas and natural gas storage capacity, including disruptions caused by limitations on the withdrawal of natural gas from storage facilities; the impact of the COVID-19 pandemic on capital projects, regulatory approvals and the execution of our operations; cybersecurity threats to the storage and pipeline infrastructure, information and systems used to operate our businesses, and confidentiality of our proprietary information and personal information of our customers and employees, including ransomware attacks on our systems and the systems of third-party vendors and other parties with which we conduct business; volatility in inflation and interest rates and commodity prices and our ability to effectively hedge these risks; changes in tax and trade policies, laws and regulations, including tariffs and revisions to international trade agreements that may increase our costs, reduce our competitiveness, or impair our ability to resolve trade disputes; and other uncertainties, some of which may be difficult to predict and are beyond our control. These risks and uncertainties are further discussed in the reports that the company has filed with the U.S. Securities and Exchange Commission (SEC). These reports are available through the EDGAR system free-of-charge on the SEC's website, www.sec.gov, and on Sempra's website, www.sempra.com. Investors should not rely unduly on any forward-looking statements.

This study may include market, demographic and industry data and forecasts that are based on or derived from third-party sources such as independent industry publications, publicly available information, government data and other similar information from third parties. We do not guarantee the accuracy or completeness of any of this information, and we have not independently verified any of the information provided by these third-party sources. In addition, market, demographic and industry data and forecasts involve estimates, assumptions and other uncertainties and are subject to change based on various factors, including those discussed above. Accordingly, you should not place undue reliance on any of this information. This study also contains links to third-party websites that are not hosted or managed by Sempra or its family of companies, including SoCalGas. We are not responsible for, nor do we recommend, endorse or support, any information contained on any such third-party websites.

Sempra Infrastructure, Sempra LNG, Sempra Mexico, Sempra Texas Utilities, Oncor Electric Delivery Company LLC (Oncor) and Infraestructura Energética Nova, S.A.B. de C.V. (IEnova) are not the same companies as the California utilities, San Diego Gas & Electric Company or Southern California Gas Company, and Sempra Infrastructure, Sempra LNG, Sempra Mexico, Sempra Texas Utilities, Oncor and IEnova are not regulated by the CPUC.

Exhibit	Witness	Page	Table	Revision
SCG-02/Chapter 02	Michelle Sim	MS-26	MS-1	Removed Ventura Compressor
				Station Modernization from
				the Cross-Departmental
				Sustainability Alignment table

SoCalGas 2024 GRC Testimony Revision Log – November 2022